
State of Nebraska

Annual Budgetary Report

For the year ended June 30, 2014



ADMINISTRATIVE SERVICES STATE ACCOUNTING DIVISION

State of Nebraska ANNUAL BUDGETARY REPORT

For the year ended June 30, 2014

TABLE OF CONTENTS

	Page
State Accounting Administrator's Transmittal Letter and Executive Summary	1
Charts of Revenues, Expenditures and General Fund Cash Balances	4
Schedule of Assets, Liabilities and Fund Equity	8
Schedule of Revenues, Expenditures and Changes in Fund Balances	10
Schedule of Budgeted and Actual Expenditures Paid by Program	12
Schedule of Expenditures by Major Account Category – All Funds	27
Schedule of Expenditures by Fund Type – All Funds	40
Schedule of Personal Service Expenditures by Fund Type – All Funds	50
Schedule of Personal Service Limitation by Program	58
Analysis of Personal Services	67
Schedule of Fund Equity by Fund Type	68
Schedule of Major Aid Payments	75
Schedule of Total Expenditures by Agency – All Funds	76
Schedule of Total Personal Service Expenditures by Agency – All Funds	78
Schedule of Total Operating Expenditures by Agency – All Funds	
Schedule of Total Travel Expenditures by Agency – All Funds	
Schedule of Total Capital Expenditures by Agency – All Funds	
Schedule of Total Government Aid Expenditures by Agency – All Funds	86
Schedule of Taxes Received by Revenue Source	
Schedule of Ratios of Outstanding Debt	

NOTE: Information reported in all charts and schedules included in the Annual Budgetary Report reflect a modified accrual basis of reporting.



Dave Heineman, Governor

November 14, 2014

The Honorable David Heineman, Governor Members of the Legislature Citizens of the State of Nebraska

I am pleased to submit the State of Nebraska Annual Budgetary Report for the year ended June 30, 2014.

The Budgetary Report contains detailed budget and accounting information based on the modified accrual basis of accounting. This report does not provide financial information in accordance with Generally Accepted Accounting Principles (GAAP) since the reporting basis used for this report differs significantly from GAAP. A Comprehensive Annual Financial Report (CAFR) will be prepared and issued later in a format prescribed by the Governmental Accounting Standards Board (GASB), GAAP, and other authoritative sources.

The purpose of the Annual Budgetary Report is to show compliance with the Legislature's appropriation mandates at the program level and to provide additional information on revenues and expenditures that are not generally presented in the State's CAFR. This report fulfills the requirements of paragraphs 1 and 2 of State Statute 81-1125.01. We have included many schedules, most of them detailing how the State spent its financial resources. Such schedules are listed in the table of contents.

Basis of Accounting and Budgetary Control

The centralized state accounting system utilizes the EnterpriseOne System. Accounting records in the accounting system are maintained on a modified accrual basis. As such, our system accounts not only for cash transactions but also creates an expense when payables are recorded, not when cash is paid out. Small amounts of revenue are recorded as receivables before the cash is collected; however, for the most part, revenues are recognized when received rather than when earned. Certain other expenditures are recognized when paid rather than when incurred.

The State's budgetary control is maintained at the program level. A program is an activity or goal to be accomplished with the resources provided. Resources for a program will frequently be derived from more than one fund type as indicated in the Schedule of Budgeted and Actual Expenditures Paid by Program starting on page 12 of this report.

State Accounting Division • Hari Kadavath, Administrator

Executive Summary of 2014 Financial Operations

The State utilizes eight fund types that define the general nature of the accounting activity being conducted. The eight fund types are:

GENERAL FUND – Used to account for activities funded by general tax dollars, primarily sales and income taxes, and related expenditures and transfers. During fiscal year 2014, the State's General Fund balance decreased by \$138,355,037 (analysis below) resulting in a fund balance of \$672,874,669 and a cash balance of \$697,258,759 at June 30, 2014.

Fiscal Year 2014 General Fund Activity:

Revenues	\$ 4,072,060,882
Expenditures	(3,791,438,877)
Transfers to Cash Reserve Fund	(338,292,610)
Transfers from Cash Reserve Fund	3,600,000
Other Net Transfers/Proceeds	(84,284,432)
Fiscal Year Change	\$ (138,355,037)

Summarized comparison of General Fund revenues (net of refunds):

			Increase (D	ecrease)
Category	2014	2013	Amount	Percentage
Taxes:				
Income	\$ 2,367,349,923	\$ 2,377,475,030	\$ (10,125,107)	(0.4)%
Sales and Use	1,524,793,763	1,474,942,641	49,851,122	3.4
Excise	68,412,740	70,358,119	(1,945,379)	(2.8)
Business and Franchise	56,684,081	37,524,433	19,159,648	51.1
Estate	-	(29,767)	29,767	100.0
Property	142,313	148,820	(6,507)	(4.4)
Total Taxes	\$ 4,017,382,820	\$ 3,960,419,276	\$ 56,963,544	1.4 %
Other	33,420,893	27,514,472	5,906,421	21.5
Services, Goods and Licenses/Permits	21,136,620	22,889,173	(1,752,553)	(7.7)
Intergovernmental	120,549	65,727	54,822	83.4
Total Revenues	\$ 4,072,060,882	\$ 4,010,888,648	\$ 61,172,234	1.5 %

The Individual Income Tax Rates range from 2.46% to 6.84% of Nebraska income. The Corporate Income Tax Rate is 5.58% of the first \$100,000 of taxable income and 7.81% of the excess. The Individual and Corporate Rates did not change during fiscal year 2014. The Nebraska Sales Tax Rate of 5.5% has not changed since October 1, 2002.

Summarized comparison of General Fund expenditures:

			<u>Increase (D</u>	<u>ecrease)</u>		
Category	2014		2013		Amount	Percentage
Aid to Individuals and Governments	\$ 2,469,548,829	\$	2,354,432,341	\$	115,116,488	4.9 %
Personal Services	1,067,250,215		1,007,032,272		60,217,943	6.0
Operating Expenses	227,296,283		203,002,778		24,293,505	12.0
Capital Outlay	16,310,592		14,919,730		1,390,862	9.3
Travel	11,032,958		9,972,541		1,060,417	10.6
Total Expenditures	\$ 3,791,438,877	\$	3,589,359,662	\$	202,079,215	5.6 %

CASH RESERVE FUND – Used to account for cash held as a reserve ("rainy day" fund) for the General Fund, should the General Fund balance become insufficient to meet current obligations.

Beginning Balance	\$ 384,121,402
Transfers to General Fund	(3,600,000)
Transfers from General Fund	338,292,610
Other Transfers	 251,294
Ending Balance	\$ 719,065,306

CASH FUNDS – Used to account for revenues and expenditures that are directly related to specific activities with sources outside of state government. This excludes activities with the federal government, which are accounted for in federal funds. There was \$1,365,346,027 receipted in the Cash Funds during fiscal year 2014. Expenditures in the Cash Funds of \$1,876,892,582 were partially offset by net transfers in of \$592,919,483.

CONSTRUCTION FUNDS – Used to account for the financial activities related to the acquisition or construction of major capital facilities. Spending on construction projects totaled \$22,038,169 for fiscal year 2014. The fund balance as of June 30, 2014, was \$92,892,064.

FEDERAL FUNDS – Used to account for the financial activities related to the receipt and disbursement of funds generated from the federal government as a result of grants or contracts. Federal Funds totaling \$2,557,448,234 were received in fiscal year 2014 from various federal agencies and spent on Medicaid, aid to education, and other projects and programs.

REVOLVING FUNDS – Used to account for the financing of goods or services provided by one state agency to another state agency on a cost-reimbursement basis. In fiscal year 2014, \$741,650,728 was transferred between state agencies for goods and services (such as data processing, accounting, communication, and purchasing) and for building and equipment (including motor pool) rentals.

TRUST FUNDS – Used to account for assets held in a trustee capacity. The Trust Funds had fund balances totaling \$14,738,811,536 on June 30, 2014, which largely consists of retirement funds for state employees, county employees, school employees, judges, and the Nebraska State Patrol.

DISTRIBUTIVE FUNDS – Used to account for assets held as an agent for individuals, private organizations, and other governments and/or other funds. Since by definition Distributive Fund receipts and disbursements are reported directly into asset or liability accounts, the Distributive Fund type is shown only on the Schedule of Assets, Liabilities, and Fund Equity. As of June 30, 2014, the State held \$109,289,405 in Distributive Funds.

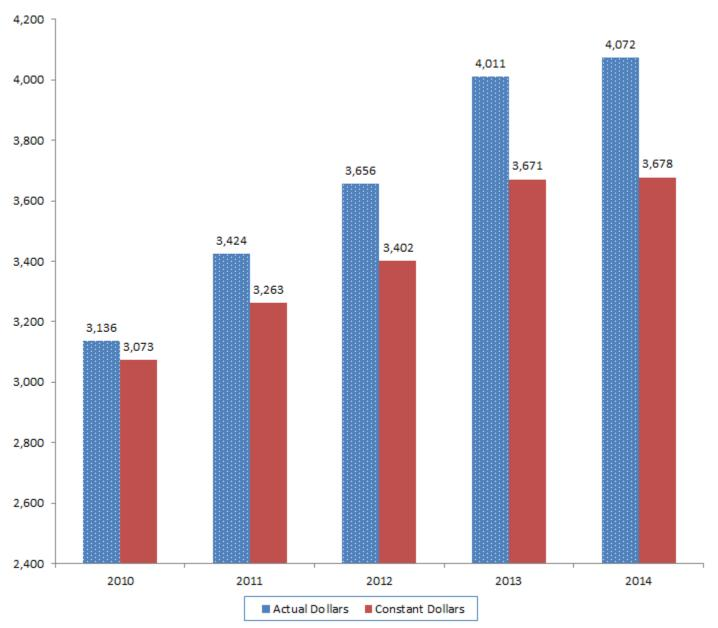
Respectfully Submitted,

Hari Kadavath State Accounting Administrator

State of Nebraska GENERAL FUND REVENUES

For the years ended June 30, 2010 through June 30, 2014

Dollars in Millions



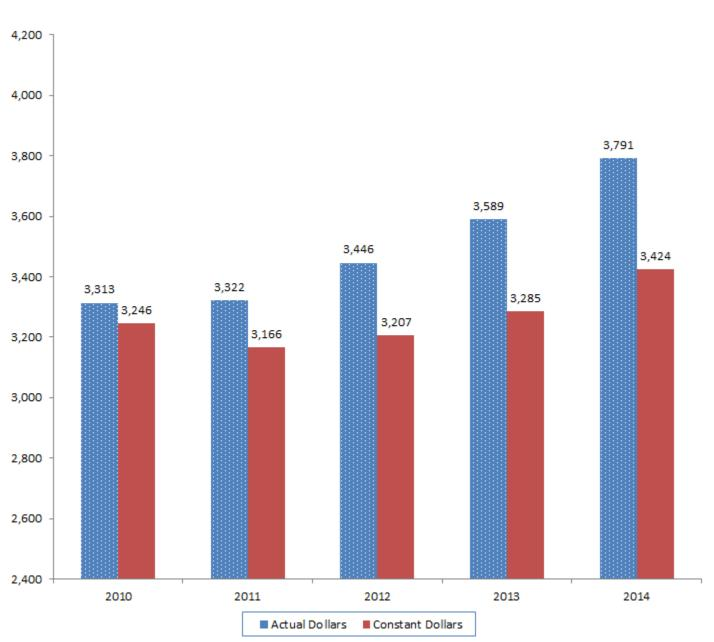
NOTE: Constant Dollar Base Year = 2009

Department of Commerce, Bureau of Economic Analysis data was used to compute constant dollar figures.

State of Nebraska GENERAL FUND EXPENDITURES

For the years ended June 30, 2010 through June 30, 2014

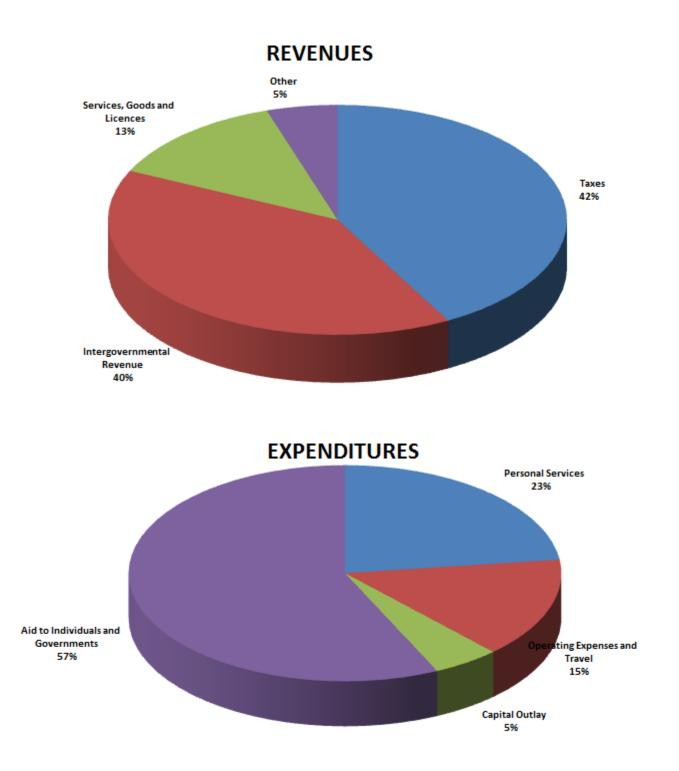
Dollars in Millions



NOTE: Constant Dollar Base Year = 2009

Department of Commerce, Bureau of Economic Analysis data was used to compute constant dollar figures.

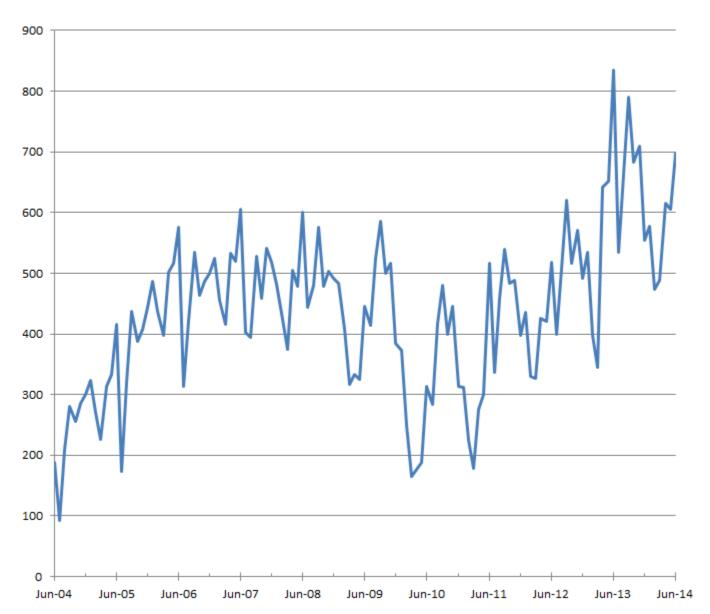
State of Nebraska COMBINED REVENUES AND EXPENDITURES ALL BUDGETED FUND TYPES



State of Nebraska GENERAL FUND CASH BALANCES

For the Period July 1, 2004 through June 30, 2014

Dollars in Millions



State of Nebraska SCHEDULE OF ASSETS, LIABILITIES AND FUND EQUITY

For the year ended June 30, 2014

	GENERAL FUND	CASH RESERVE FUND	CASH FUNDS		CONSTRUCTION FUNDS
ASSETS:					
Cash in Bank (1)	\$ 697,258,759	\$ 719,065,306	\$ 1,113,368,176	\$	93,132,206
Petty Cash	22,250	-	980,110		-
Investments	-	-	1,352,584		-
Loans Receivable	226	-	1,864,016		-
Accounts Receivable	137,149	-	702,724		-
Due from Other Fund	-	-	15,710,432		-
Other Assets	 6,568,752	 -	 630,503		-
	\$ 703,987,136	\$ 719,065,306	\$ 1,134,608,545	\$	93,132,206
LIABILITIES AND FUND EQUITY LIABILITIES:					
Due to Other Governments	\$ 2,023,542	\$ -	\$ 7,889,661	\$	-
Accounts Payable	24,617,744	-	4,442,038		240,142
Customer Deposits	1,257	-	1,730,388		-
Due to Other Funds	4,469,591	-	9,384,150		-
Other Liabilities	 333	 -	 43,090		-
	 31,112,467	 _	 23,489,327		240,142
FUND EQUITY: (2)					
Reserved for:					
Loans	226	-	1,864,016		-
Long Term Investments	-	-	1,352,584		-
Public Employees Retirement Funds	-	-	-		-
Unreserved/Undesignated	 672,874,443	 719,065,306	 1,107,902,618		92,892,064
	 672,874,669	 719,065,306	 1,111,119,218	_	92,892,064
TOTAL LIABILITIES AND FUND EQUITY	\$ 703,987,136	\$ 719,065,306	\$ 1,134,608,545	\$	93,132,206

(1) Cash is invested on a daily basis by the Investment Council

(2) For detail by Agency, see Schedule of Fund Equity by Fund Type

	FEDERAL FUNDS		TOTAL REVOLVING BUDGETED TRUST FUNDS FUNDS FUNDS						DISTRIBUTIVE FUNDS		TOTAL (Memo Only)	
¢	00 400 000	¢	247 224 504	¢	2 050 000 474	¢	E 40 704 07E	¢	07 000 005	¢	2 002 052 444	
\$	86,139,223	\$	347,324,501 200	\$	3,056,288,171 1,002,560	\$	548,731,975 42,200	\$	87,032,265	\$	3,692,052,411 1,044,760	
	2,834,563		200		4,187,147		13,955,073,489		_		13,959,260,636	
	12,858,369		76,959		14,799,570		263,540,447		_		278,340,017	
			-		839,873				419,398		1,259,271	
	161,243		18,255,000		34,126,675		500,000		4,564,076		39,190,751	
	1,874,876		12,789,049		21,863,180		3,205,742		17,273,666		42,342,588	
\$	103,868,274	\$	378,445,709	\$	3,133,107,176	\$	14,771,093,853	\$	109,289,405	\$	18,013,490,434	
\$	10,882,529 4,519,481 10,455,936 	\$	3,624,060 676,044 5,889,528 - 10,189,632	\$	9,913,203 43,806,513 6,927,170 30,199,205 43,423 90,889,514	\$	3,763,355 10,417,593 2,804,208 14,124,491 1,172,670 32,282,317	\$	69,500,361 11,611,314 4,221,135 4,063,797 19,892,798 109,289,405	\$	83,176,919 65,835,420 13,952,513 48,387,493 21,108,891 232,461,236	
	12,858,369 2,834,563 - 62,317,396 78,010,328		76,959 - - - - - - - - - - - - - - - - - -		14,799,570 4,187,147 - - 3,042,217,662		263,540,447 1,572,929,126 12,384,471,180 517,870,783 14,738,811,536				278,340,017 1,577,116,273 12,384,471,180 517,870,783 17,781,029,198	

State of Nebraska SCHEDULE OF REVENUES, EXPENDITURES, AND CHANGES IN FUND BALANCES

	GENERAL FUND	CASH RESERVE FUND	CASH FUNDS
REVENUES, net of refunds:			
Taxes	\$ 4,017,382,820	\$	157,046,033
Intergovernmental Revenue	120,549	_	429,069,543
Services, Goods and Licenses/Permits	21,136,620	-	583,422,386
Other	33,420,893	-	195,808,065
	 4,072,060,882	_	1,365,346,027
EXPENDITURES:	 , , , ,		
Personal Services	1,067,250,215	-	445,081,968
Operating Expenses	227,296,283	-	481,119,794
Travel	11,032,958	-	16,184,306
Capital Outlay	16,310,592	-	427,691,891
Aid to Individuals and Governments	2,469,548,829	-	506,814,623
	 3,791,438,877	-	1,876,892,582
Excess of Revenues	 		, , ,
Over (Under) Expenditures	 280,622,005		(511,546,555)
OTHER FINANCING SOURCES (USES):			
Proceeds From Sale of Assets	205,070	-	4,051,172
Proceeds from Bonds	-	-	-
Operating Transfers In	48,742,236	338,543,904	1,156,403,611
Operating Transfers Out	(467,924,348)	(3,600,000)	(567,535,300)
Total Other Financing Sources (Uses)	 (418,977,042)	334,943,904	592,919,483
Excess of Revenues and Other Sources			
Over (Under) Expenditures and Other Uses	(138,355,037)	334,943,904	81,372,928
Other Adjustments to Fund Balances	 	-	(1,229,229)
CHANGES IN FUND BALANCES	(138,355,037)	334,943,904	80,143,699
FUND BALANCES, JULY 1, 2013	 811,229,706	384,121,402	1,030,975,519
FUND BALANCES, JUNE 30, 2014	\$ 672,874,669	\$ 719,065,306 \$	1,111,119,218

CONSTRUCTION FUNDS	FEDERAL FUNDS	REVOLVING FUNDS	TOTAL BUDGETED FUNDS	TRUST FUNDS	TOTAL (Memo Only)
\$-	\$ -	¢ _	\$ 4,174,428,853	3 \$ 558,435,126	\$ 4,732,863,979
Ψ -	φ 2,532,059,542	¢ 2,131,545	2,963,381,179		2,965,699,554
-	19,633,567	556,713,838	1,180,906,41	, ,	1,416,898,670
1,930,686	5,755,125	182,805,345	419,720,114		3,291,569,729
1,930,686	2,557,448,234	741,650,728	8,738,436,55		12,407,031,932
-	268,245,056	257,321,017	2,037,898,256	6 157,791,849	2,195,690,105
5,731,129	298,481,504	405,363,317	1,417,992,027	7 992,187,598	2,410,179,625
235	8,002,731	13,953,385	49,173,615	5 8,592,075	57,765,690
16,286,172	21,234,916	44,399,452	525,923,023	3 123,205,577	649,128,600
20,633	1,966,034,999	16,118,481	4,958,537,565	5 178,144,757	5,136,682,322
22,038,169	2,561,999,206	737,155,652	8,989,524,486	6 1,459,921,856	10,449,446,342
(20,107,483)	(4,550,972)	4,495,076	(251,087,929	9) 2,208,673,519	1,957,585,590
-	11,965	2,374,557	6,642,764	4 121,331	6,764,095
-	-	-		- 53,929,770	53,929,770
8,000,000	34,149,555	110,566,539	1,696,405,845	5 269,573,586	1,965,979,431
-	(34,838,414)	(128,222,846)	(1,202,120,908	3) (1,001,677,889)	(2,203,798,797)
8,000,000	(676,894)	(15,281,750)	500,927,70	1 (678,053,202)	(177,125,501
(12,107,483)	(5,227,866)	(10,786,674)	249,839,772	2 1,530,620,317	1,780,460,089
	(237,146)		(1,466,375	5) 33,478,952	32,012,577
(12,107,483)	(5,465,012)	(10,786,674)	248,373,397	7 1,564,099,269	1,812,472,666
104,999,547	83,475,340	379,042,751	2,793,844,265	5 13,174,712,267	15,968,556,532
\$ 92,892,064	\$ 78,010,328	\$ 368,256,077	\$ 3,042,217,662	2 \$ 14,738,811,536	\$ 17,781,029,198

AGENCY/PROGRAM	<u>GENERAL</u> BUDGET	ACTUAL	CASH BUDGET AC	TUAL	CONSTRUCTION BUDGET AC	ON CTUAL	<u>FEDERAL</u> BUDGET A	CTUAL	REVOLV BUDGET	I <u>NG</u> ACTUAL	TOTAL BUDGET AC	TUAL	CERTIFIED ENCUMBRANCES	UNDER (OVER BUDGET
Abstracters, Board of Examiners														
058 Enforce Standards - Abstracters	<u> </u>	-	53,413	43,456	<u> </u>	-		<u> </u>	-	-	53,413	43,456		9,95
Accountability & Disclosure Commission,														
Nebraska														
094 Administration	490,277	348,635	701,566	186,443	-	-	-	-	-	-	1,191,843	535,078		656,76
	490,277	348,635	701,566	186,443	-	-		-	-	-	1,191,843	535,078		656,76
Administrative Services														
									2 004 000	4 000 004	2 004 000	4 000 004		4 204 0
049 Departmental Administration	-	-	-	-	-	-	-	-	3,094,906	1,830,864	3,094,906	1,830,864	-	- 1,264,04
101 Chief Information Officer	598,916	430,537	-	-	-	-	820,977	440,903	-	-	1,419,893	871,440	-	- 548,45
169 Washington Consultant	8,638	-	-	-	-	-	-	-	-	-	8,638	-	-	- 8,63
170 Intergovernmental Communication	-	-	-	-	-	-	-	-	3,071,701	2,677,711	3,071,701	2,677,711	-	393,99
171 Supporting Services - Materiel	-	-	98,947	39,663	-	-	-	-	22,442,801	17,929,903	22,541,748	17,969,566		4,572,18
172 IMServices Division	-	-	-	-	-	-	-	-	61,353,008	50,511,251	61,353,008	50,511,251		10,841,75
173 Communications Division	-	-	-	-	-	-	-	-	39,052,639	37,238,060	39,052,639	37,238,060	-	1,814,57
180 Transportation Service Bureau	-	-	-	-	-	-	-	-	12,333,207	8,511,698	12,333,207	8,511,698		0,021,00
245 Public Safety Comm System	90,231	41,172	-	-	-	-	-	-	3,396,616	1,869,129	3,486,847	1,910,301		.,
509 Budget Administration	2,596,069	988,421	-	-	-	-	-	-	-	-	2,596,069	988,421		1,607,64
535 Risk Management	-	-	-	-	-	-	-	-	479,744	369,925	479,744	369,925	-	109,81
560 State Building Division	386,122	246,298	399,841	230,521	-	-	-	-	42,673,592	36,927,657	43,459,555	37,404,476		6,055,07
567 Accounting Division	-	-	-	-	-	-		-	6,558,894	4,895,657	6,558,894	4,895,657		1,663,23
573 Operations - LB309	-	-	488,026	434,507	-	-	-	-	-	-	488,026	434,507		53,51
591 Tort Claims	1,677,753	1,618,600	335,727	4,500	-	-	-	-	-	-	2,013,480	1,623,100		390,38
592 Indemnification Claims	691,386	666,756	-	-	-	-	-	-	350,000	139,535	1,041,386	806,291		- 235,09
593 Workers Comp Claims	-	-	-	-	-	-	-	-	18,998,229	14,566,046	18,998,229	14,566,046		4,432,18
594 State Insurance	-	-	-	-	-	-	-	-	8,286,268	4,509,262	8,286,268	4,509,262	-	- 3,777,00
605 Personnel Division	1,905,774	1,405,928	-	-	-	-		-	13,314,609	6,700,527	15,220,383	8,106,455	-	7,113,92
606 Benefits Administration	-	-	1,182,900	819,403	-	-	-	-	-	-	1,182,900	819,403		363,49
608 Employee Relations	559,700	363,243	-	-	-	-	-	-	-	-	559,700	363,243		196,45
672 Primary Class Dev	-	-	1,250,000	1,000,000	-	-	-	-	-	-	1,250,000	1,000,000		250,00
673 Metropolitan Class Dev	-	-	1,875,000	1,500,000	-	-	-	-	-	-	1,875,000	1,500,000		375,00
685 Capitol Commission	3,996,144	3,705,642	71,429	41,050	-	-	-	-	4,750	-	4,072,323	3,746,692		325,63
901 State Capitol Improvements	637,125	314,736	-		525,339	385,250	-	-	-	-	1,162,464	699,986		3,716,67
904 State Patrol Crime Lab FAC	-	-		-	4,250,000	533,326		-	-	-	4,250,000	533,326	-	
933 Capitol Environs Prop Acquis.	-	-	-	-	108,711	· -	-	-	-	-	108,711	· -		108,71
935 Public Safety Comm. Towers	2,145,501	1,501,335	-	-	-	-	-	-	-	-	2,145,501	1,501,335		644,16
940 Building Renewal Projects - LB309	_,,	-	10,358,196	-	-	-	-	-	-	-	10,358,196	-		10,358,19
941 Administrative Services - LB309		_	8,899,599	3,106,477	-	-	-	_	_		8,899,599	3,106,477		
942 Corrections - LB309			3,793,698	2,270,742		_					3,793,698	2,270,742		- 1,522,95
945 Game and Parks - LB309	-	-	573,284	333,768	-					-	573,284	333,768		
946 Historical Society - LB309	-		1,058,031	57,981	-	-				_	1,058,031	57,981		- 1,000,05
947 DPI / HHSS - LB309	-	-	11,752,355	5,848,752	-	-			-	_	11,752,355	5,848,752		- 5,903,60
948 Military - LB309	-	-	11,752,555	114,156	-		-	-		-	114,156	114,156		
949 State Colleges - LB309	-	-	5,816,422	2,334,016	-		-	-	-		5,816,422	2,334,016	-	- 3,482,40
949 State Colleges - LB309 950 UNK - LB309	-	-	5,816,422 646,528	2,334,016 451,223	-	-	-	-	-	-	5,816,422 646,528	2,334,016	-	- 3,482,40
	-	-			-	-	-	-	-	-			-	
951 UNL - LB309	-	-	5,721,267	3,452,921	-	-	-	-	-	-	5,721,267	3,452,921	-	- 2,268,34
952 UNO - LB309	-	-	1,634,508 1,185,135	1,277,661 13,846	-	-	-	-	-	-	1,634,508 1,185,135	1,277,661 13,846	-	· 356,84 · 1,171,28

AGENCY/PROGRAM	<u>gener</u> Budget	GENERAL BUDGET ACTUAL		CASH BUDGET ACTUAL		CONSTRUCTION BUDGET ACTUAL		CTUAL	REVOLV BUDGET	NG ACTUAL	TOTAL BUDGET ACTUAL		CERTIFIED ENCUMBRANCES	UNDER (OVER BUDGET
954 Capitol Commission-Allocation	-	-	9,305	9,305	-	-	-	-	-	-	9,305	9,305		
955 Preventative Maint./Training	-	-	389,879	195,001	-	-	-	-	-	-	389,879	195,001		- 194,87
962 Education Facility - LB309	-	-	315,500	56,629	-	-	-	-	-	-	315,500	56,629		- 258,87
969 ETV-Allocation	-	-	282,772	276,571	-	-	-	-	-	-	282,772	276,571	-	6,20
970 DNR-Allocation	-	-	70,370	370	-	-	-	-	-	-	70,370	370		- 70,00
972 State Patrol - LB309	-	-	332,101	282,484	-	-	-	-	-	-	332,101	282,484	-	49,61
973 Crime Commission - LB 309	-	-	89,971	89,971	-	-	-	-	-	-	89,971	89,971	-	
980 HHS Utility Improvements-st wide	-	-	-	-	-	-	-	-	908,666	77,562	908,666	77,562		831,10
981 NRC-Central Heating Plant	-	-	-	-	-	-	-	-	88,945	-	88,945	-		88,94
982 State Capitol Elevators				-	1,386,970	712,360	<u> </u>	-	-	-	1,386,970	712,360		674,61
	15,293,359	11,282,668	58,744,947	24,241,518	6,271,020	1,630,936	820,977	440,903	236,408,575	188,754,787	317,538,878	226,350,812		90,725,58
Aeronautics, Department of														
026 Development and Enforcement	-	-	4,575,409	2,124,403	-	-	-	-	-	-	4,575,409	2,124,403		2,451,00
301 Public Airports	-	-	20,023,734	15,151,347	-	-	-	-	-	-	20,023,734	15,151,347		4,872,38
596 State Owned Aircraft	3,600,000	3,508,407	963,250	280,483	-	-	-	-	-	-	4,563,250	3,788,890		774,36
917 Capital Construction Projects	· · ·	-	180,000			-			-	-	180,000	-		180,00
	3,600,000	3,508,407	25,742,393	17,556,233		-	-	-	-	-	29,342,393	21,064,640		8,277,75
griculture, Department of														
027 Departmental Administration	1,821,365	1,649,495	1,066,473	943,403	-		1,063,370	1,034,746	561,811	561,097	4,513,019	4,188,741		324,27
057 Bureau of Dairies and Foods	1,468,605	1,414,935	1,976,392	1,858,059			381,267	224,548	-		3,826,264	3,497,542		328,72
063 Bureau of Animal Industry	2,154,010	2,113,212	3,940,966	3,582,726			1,601,589	1,549,888			7,696,565	7,245,826		450,73
078 Agriculture Department	71,850	2,110,212	-	0,002,720			1,001,000	1,040,000		_	71,850	1,240,020		- 71,85
564 Agricultural Development	742,782	702,784	594,002	476,691			937,512	882,675			2,274,296	2,062,150		- 212,14
	6,258,612	5,880,426	7,577,833	6,860,879			3,983,738	3,691,857	561,811	561,097	18,381,994	16,994,259		1,387,73
griculture, State Board of														
694 Fair Support & Improvement			3,970,216	3,970,216							3,970,216	3,970,216		
rts Council, Nebraska	<u> </u>		3,970,216	3,970,216	<u> </u>	<u> </u>	<u> </u>	<u> </u>	<u> </u>	<u> </u>	3,970,216	3,970,216		
326 Promotion/Development of Arts	566,266	502,139	10,000	1,000	-	-	253,222	212,268	-	-	829,488	715,407		114,08
327 Aid to the Arts	903,069	903,069	-	-			554,456	520,098	-	-	1,457,525	1,423,167	-	34,35
326 Promotion/Development of Arts	· -		1,425,000	537,336		-	-		-	-	1,425,000	537,336		887,66
	1,469,335	1,405,208	1,435,000	538,336			807,678	732,366	-	-	3,712,013	2,675,910		1,036,10
ttorney General														
011 Salary - Attorney General	129,913	123,183	-	-	-	-	-	-	-	-	129,913	123,183	-	6,73
270 Administration	588,022	546,753	-	-	-	-	-	-	-	-	588,022	546,753		- 41,26
271 Civil Bureau	913,119	828,289	-	-	-	-	-	-	443,000	401,437	1,356,119	1,229,726		- 126,39
272 Criminal Bureau	3,095,848	2,765,617	413,295	283,059	-	-	2,204,034	826,835	-		5,713,177	3,875,511	-	1,837,66
273 Legal Services Bureau	966,370	849,838			-	-		-	160,816	57,784	1,127,186	907,622		- 219,56
274 Public Protection Bureau	1,041,852	949,314	996.995	494.597	_	_	_	_	635,047	427,050	2,673,894	1,870,961		- 802,93
290 State Settlement Funds	1,041,032	343,314	990,993	494,597 859,876	-		-	-		421,000	975,631	859,876		- 002,93
496 Interstate Water Litigation	- 829,491	- 441,914	975,631	009,070	-	-	-	-	-	-	829,491		-	- 387,57
	oz9,491	441,914	- 106,064	-	-	-	- 150,081	- 87,761	-	-		441,914 87,761	-	- 387,57 - 168,38
575 Byrne Grants				-					-		256,145			
	7,564,615	6,504,908	2,491,985	1,637,532	<u> </u>	-	2,354,115	914,596	1,238,863	886,271	13,649,578	9,943,307		3,706,27

AGENCY/PROGRAM	<u>GENERA</u> BUDGET	ACTUAL	<u>CASH</u> BUDGET AC	TUAL	CONSTRUCTION BUDGET AC	<u>DN</u> CTUAL	EEDERAL BUDGET	L ACTUAL	<u>REVOLVI</u> BUDGET	NG ACTUAL	<u>TOTAL</u> BUDGET AC	TUAL	CERTIFIED ENCUMBRANCES	UNDER (OVEI BUDGET
Auditor of Public Accounts														
010 Salary - Auditor	117,694	111,668	-	-	-	-	-	-	-	-	117,694	111,668		6,0
506 State Agcy & County Post Audits	2,171,715	2,162,580	-	-	-	-	-	-	-	-	2,171,715	2,162,580		9,1
525 Cooperative Audits		<u> </u>	1,363,012	1,244,760	<u> </u>	<u> </u>		<u> </u>		<u> </u>	1,363,012	1,244,760	·	118,2
	2,289,409	2,274,248	1,363,012	1,244,760	<u> </u>	<u> </u>	<u> </u>		<u> </u>		3,652,421	3,519,008		133,4
Banking and Finance, Department of			0.000.504	5 440 500							0.000 504	5 440 500		
065 Enforce Stndrds - Financial Instit	-	-	6,083,584	5,419,593	-	-	-	-	-	-	6,083,584	5,419,593	-	663,9
066 Enforce Standards - Securities			1,800,261	1,443,978		-			<u> </u>		1,800,261	1,443,978		356,2
		<u> </u>	7,883,845	6,863,571	<u> </u>	<u> </u>		<u> </u>		<u> </u>	7,883,845	6,863,571	·	1,020,2
arber Examiners. Board of														
080 Enforce Standards - Barbering			198,338	151,692		_					198,338	151,692		46,6
000 Enlorce Standards - Darbening			130,330	151,032					·		190,000	151,032		40,0
Blind and Visually Impaired, Commission														
for the														
357 Operations	1,035,346	1,035,346	106,119	98,693	-		5,297,258	4,077,157	-	-	6,438,723	5,211,196		1,227,5
												., ,		
Brand Committee, Nebraska														
075 Enforce Stndrds - Brand Inspect			4,473,730	4,058,637		-				-	4,473,730	4,058,637		415,0
corn Development, Utilization and														
Marketing Board, Nebraska														
384 Corn Development Board		<u> </u>	7,701,968	6,615,453	<u> </u>	<u> </u>		<u> </u>		<u> </u>	7,701,968	6,615,453	·	1,086,5
Correctional Services, Department of														
260 Secure Youth Facility	4,729,945	4,601,021	-	-	-	-	50,163	40,604	-	-	4,780,108	4,641,625		138,4
300 Tecumseh Correctional Ctr	26,197,620	25,471,819	-	-	-	-		-	-	-	26,197,620	25,471,819		725,8
367 Community Based Services			455,873	267,682	-	-	-	-	-	-	455,873	267,682		188,1
368 CCC - Lincoln	3,963,104	3,866,046	-		-	-	-	-	-	-	3,963,104	3,866,046		97,0
369 CCC - Omaha	2,261,393	2,191,926		-	-	_	_	-	-	-	2,261,393	2,191,926		69,4
370 Central Office	56,966,722	56,198,262	1,917,399	1,917,399	-	-	1,111,984	941,060	-	-	59,996,105	59,056,721		939,3
372 State Penitentiary	31,007,021	30,145,235			_	_	-	-	-	-	31,007,021	30,145,235		861,7
373 Center for Women - York	8,542,704	8,302,429		-	_	_	_	-	-	-	8,542,704	8,302,429		240,2
375 Diagnostic and Eval. Center	9,209,889	8,936,568	-	-	-	-	608,124	483,504	-		9,818,013	9,420,072		397,9
376 Lincoln Correctional Center	14,985,681	14,556,077	-	-	-	-			-		14,985,681	14,556,077	-	429,6
377 Omaha Correctional Center	12,210,174	11,863,566	-	-	-	-	-	-	-		12,210,174	11,863,566	-	346,6
386 McCook Work Camp	4,566,594	4,444,153	-	-	-	-	-	-	-		4,566,594	4,444,153		122,4
389 Adult Parole	4,208,987	4,095,612	97,559	97,559	-			-	-		4,306,546	4,193,171		113,3
390 Federal Surplus Property	-,200,007		-	-	-	-	-	-	1,054,199	790,909	1,054,199	790,909		263,2
495 Central Warehouse			-	-	-			-	3,008,680	2,090,113	3,008,680	2,090,113		918,5
563 Correctional Industries	-	-	-	-	-	-	-	-	15,174,715	12,048,773	15,174,715	12,090,113	-	3,125,9
575 Byrne Grants	-	-	6,297	2,550	-	-	21,333	10,200			27,630	12,040,775		14,8
725 Building Depreciation	99,780	80,495		2,000	-				-		99,780	80,495		19,2
913 Security System Upgrade	1,345,775	339,707	-	-	-	-	-	-	-	-	1,345,775	339,707	-	1,006,0
913 Security System Opgrade 916 NCW-York Facilities	1,345,775	7,237	-	-	-	-	-	-	-	-	1,345,775	7,237	-	7,7
917 DCS Captial FAC Master Plan	10,012	1,231	-	-	- 360,000	- 211,001	-	-	-		360,000	211,001	-	148,9
	-	-	-	-	300,000	211,001	-	-	- 1,126,608	-	1,126,608	211,001	-	1,126,6
920 CSI Building Additions 921 TSCI Bay Addition	-	-	-	-	-	-	-	-	1,126,608	- 11,189	1,126,608	- 11,189	-	1,126,6
321 1301 Day Audition		175,100,153	2,477,128	2,285,190	360,000	<u> </u>	1,791,604	1,475,368	21,614,202	11,189	206,553,335	194,012,696		11,301,8

AGENCY/PROGRAM	<u>gener.</u> Budget	AL ACTUAL	<u>CASH</u> BUDGET AC	TUAL	CONSTRUCTION BUDGET ACTUAL		<u>FEDERA</u> BUDGET	L ACTUAL	<u>REVOLVING</u> BUDGET ACTU	JAL	<u>TOTAL</u> BUDGET A	CTUAL	CERTIFIED ENCUMBRANCES	UNDER (OVER) BUDGET
Criminal Justice, Commission on														
Law Enforcement and														
150 Juvenile Services Act	847,159	642,613	-			-	-	-		-	847,159	642,613	-	204,546
155 County Juvenile Services Aid	3,528,200	2,269,438	-			-	-	-		-	3,528,200	2,269,438	-	1,258,762
198 Central Administration	702,668	525,115	40,069	38,166		-	5,632,015	3,600,489		-	6,374,752	4,163,770	-	2,210,982
199 Grand Island Training Center	2,115,783	1,907,833	937,427	721,683		-	89,955	67,489		-	3,143,165	2,697,005	-	446,160
201 Victim/Witness Assistance	64,767	52,559	-			-	3,057,724	2,326,540		-	3,122,491	2,379,099	-	743,392
202 Crime Reparations	33,339	27,270	294,000	187,394		-	128,400	18,972		-	455,739	233,636	-	222,103
203 Jail Standards Board	338,914	280,587		-	-	-	-		-	-	338,914	280,587	-	58,327
204 Office of Violence Prevention	770,171	248,619	369,877	226,725		-	-			-	1,140,048	475,344	-	664,704
210 State Agency Byrne Funds	-	210,010	-	-		-	940,005			-	940,005		-	940,005
215 Criminal Justice Info System	246,367	145,373					834,809	456,927			1,081,176	602,300		478,876
220 Comm Corrections Council	771,113	143,013	410,287	114,091			-				1,181,400	301,104		880,296
575 Byrne Grants		107,010	29,411	7,064			116,147	6,105			145,558	13,169		132,389
oro Byrne Grands	9,418,481	6,286,420	2,081,071	1,295,123			10,799,055	6,476,522			22,298,607	14,058,065		8,240,542
	9,410,401	0,200,420	2,081,071	1,295,125	<u> </u>	<u> </u>	10,799,055	0,470,322	<u> </u>	-	22,298,007	14,038,003		6,240,342
Dairy Industry Development Board, Nebraska														
114 Dairy Industry Board			1,400,411	1,149,774			-	-		-	1,400,411	1,149,774	-	250,637
													-	·
Deaf/Hard of Hearing, Commission for the														
578 Hearing Impaired	1,219,456	807,051	115,495	52,926		-				-	1,334,951	859,977		474,974
Dry Bean Commission														
137 Dry Bean Commission			389,329	339,126		-		<u> </u>		-	389,329	339,126		50,203
Economic Development, Department of														
600 Administration	1,270,731	1,195,287	276,150	50,015	-	-	163,011	96,362	-	-	1,709,892	1,341,664	-	368,228
601 Community & Rural Development	330,538	280,172	30,392,284	4,349,234	-	-	35,078,111	19,079,272	-	-	65,800,933	23,708,678	-	42,092,255
603 Industry Recruitment	19,150,067	8,624,300	18,118,749	4,208,528	-	-	1,178,585	561,007	-	-	38,447,401	13,393,835	-	25,053,566
655 Local Civic/Convention Finance	<u> </u>	<u> </u>	4,951,481	1,885,076	<u> </u>	-		<u> </u>	<u> </u>	-	4,951,481	1,885,076		3,066,405
	20,751,336	10,099,759	53,738,664	10,492,853	<u> </u>	<u> </u>	36,419,707	19,736,641		-	110,909,707	40,329,253		70,580,454
Education, State Department of	7 005 100	7 000 005	074 004	000 101			0.040.040	0 405 070			17 100 505	15 000 000		1 500 507
025 Commissioner's Office	7,205,428	7,099,265	971,291	392,431	-	-	9,246,846	8,405,272	-	-	17,423,565	15,896,968	-	1,526,597
158 Education Aid	1,126,665,100	1,105,968,603	3,977,446	809,086	-	-	369,107,887	283,045,503	-	-	1,499,750,433	1,389,823,192	-	109,927,241
161 Education Innovation	-	-	12,583,616	9,415,525	-	-	-	-	-	-	12,583,616	9,415,525	-	3,168,091
351 Vocational Rehabilitation	4,640,685	4,443,009	302,025	231,019	-	-	21,734,167	20,232,805	-	-	26,676,877	24,906,833	-	1,770,044
352 Disability Determinations	-	-	-	-	-	-	12,175,638	9,525,619	-	-	12,175,638	9,525,619	-	2,650,019
401 School for the Deaf	2,614,939	1,931,037	2,965	792	-		-	-	-	-	2,617,904	1,931,829	-	686,075
402 School for Visually Handicapped	1,945,733	1,898,869	-	-	-	-	-	-	-	-	1,945,733	1,898,869	-	46,864
403 Diagnostic Resource Center	3,670,551	1,707,051	-	-	-	-	95,355	58,531	-	-	3,765,906	1,765,582	-	2,000,324
440 Human Resources	-	-	-	-	-	-	108,953	45,545	-	-	108,953	45,545	-	63,408
441 Curriculum/Instruction	434,822	432,616	59,421	47,014	-		1,023,909	973,596	-	-	1,518,152	1,453,226	-	64,926
442 Staff Dev / Instruction	220,359	111,882	31,289	24,668	-	-	1,023,793	561,004	-	-	1,275,441	697,554	-	577,887
443 Educational Technology	57,540	23,352	16,762	1,562	-	-	45,288	8,348	149,018	119,743	268,608	153,005	-	115,603
444 Early Childhood Care & Educ.	428,093	152,281	154,652	50,885	-	-	1,479,360	1,253,481	-	-	2,062,105	1,456,647	-	605,458
445 Planning / Eval / Data Systems	388,749	176,294	9,500	5,025	-		2,899,146	559,209	56,150	32,625	3,353,545	773,153	-	2,580,392
446 Adult Program Services	173,203	52,593	270,045	229,622	-		298,498	277,711	-	-	741,746	559,926	-	181,820
447 School Improvement/Accreditation	57,237	43,962	10,000	-	-	-	-	-		-	67,237	43,962	-	23,275

AGENCY/PROGRAM	<u>GENER</u> BUDGET	ACTUAL	<u>CASH</u> BUDGET A	CTUAL	CONSTRUCTION BUDGET ACTUAL		FEDERA BUDGET	L ACTUAL	<u>REVOLVI</u> BUDGET A	NG CTUAL	<u>TOTAL</u> BUDGET A	CTUAL	CERTIFIED ENCUMBRANCES	UNDER (OVER) BUDGET
448 Diversity Pop. Special Education	16,060	16,031	20,000	-	-	-	1,886,306	1,124,320	-	-	1,922,366	1,140,351	-	782,015
449 Communications/Info Services	22,000	1,700	-	-	-	-	7,635,691	5,694,932	-	-	7,657,691	5,696,632	-	1,961,059
450 Select Dept Wide Costs	217,225	216,580	-	-	-	-	711,787	656,608	-	-	929,012 163,332	873,188	-	55,824
451 Finance & Organizational Services 614 Professional Practices Comm	52,617	39,750	- 168,423	- 113,542	-	-	102,115	80,797	8,600	6,544	163,332	127,091 113,542		36,241 54,881
614 FIORESSIONAL FIACULES COMM	1,148,810,341	1,124,314,875	18,577,435	11,321,171	<u> </u>		429,574,739	332,503,281	213,768	158,912	1,597,176,283	1,468,298,239		128,878,044
	1,140,010,341	1,124,314,675	18,377,433	11,321,171			429,374,739	332,303,201	213,700	136,912	1,397,170,203	1,400,290,239		120,070,044
Educational Lands and Funds, Board of														
529 Land Surveys	424,312	302,197	22,968	14,851	-	-	-	-	-	-	447,280	317,048	-	130,232
554 Dispute Survey Settlements	-	-	20,483	47	-	-	-	-	-	-	20,483	47	-	20,436
582 School Land Trust			14,143,254	12,509,846	<u> </u>	-			<u> </u>	-	14,143,254	12,509,846		1,633,408
	424,312	302,197	14,186,705	12,524,744	<u> </u>	-			<u> </u>	-	14,611,017	12,826,941		1,784,076
Educational Telecommunications														
Commission, Nebraska														
533 Network Operations	9,620,202	9,073,895	310,206	310,206	-	-	-	-	-	-	9,930,408	9,384,101		546,307
566 Public Radio	479,193	410,192	27,549	27,549	-	-	-	-	-	-	506,742	437,741		69,001
927 KXNE Tower Lighting System	100,000	-	-	-	-	-	-	-	-	-	100,000	-		100,000
928 Radio Transmission Equip Replc	140,000				<u> </u>	-			<u> </u>	-	140,000			
	10,339,395	9,484,087	337,755	337,755	<u> </u>	-		<u> </u>	<u> </u>	-	10,677,150	9,821,842		715,308
Electrical Board, Nebraska														
197 Public Protection			1,687,669	1,537,862	<u> </u>		<u> </u>		<u> </u>	-	1,687,669	1,537,862		149,807
Energy Agency														
106 Energy Office Administration	-	-	1,419,282	401,681			8,267,576	6,997,099	-	-	9,686,858	7,398,780		2,288,078
-			1,419,282	401,681		-	8,267,576	6,997,099		-	9,686,858	7,398,780	-	2,288,078
Engineers and Architects, Board of														
Examiners for Professional														
082 Enforce Stnds / Engrs & Archtcs			733,814	594,568		-				-	733,814	594,568		139,246
Environmental Quality, Department of 513 Administration	1,061,745	769,464	-				4,176,937	3,947,206			5,238,682	4,716,670		522,012
523 Wastewater Loan Fund	1,001,745	709,404	- 1,200,000	- 561,346	-	-	5,140,000	5,099,942	-	-	6,340,000	5,661,288	-	678,712
528 Drinking Water Loan Fund			1,029,000	501,540		_	8,500,000	7,524,809		_	9,529,000	7,524,809		2,004,191
586 Water Quality	4,233,472	3,885,061	21,005,749	13,151,832		_	9,305,033	8,827,254		_	34,544,254	25,864,147		8,680,107
587 Land Quality	566,967	555,702	7,344,427	7,206,823		_	2,322,143	2,228,865		_	10,233,537	9,991,390		242,147
588 Air Quality	444,413	259,270	3,053,265	2,738,563			1,564,874	1,409,108			5,062,552	4,406,941		655,611
	6,306,597	5,469,497	33,632,441	23,658,564		-	31,008,987	29,037,184		-	70,948,025	58,165,245		12,782,780
East Oracle in Oracle in the														
Equal Opportunity Commission 059 Enforce Stnds - Equal Employmnt	1,512,156	1,033,881					688,083	681,225			2,200,239	1,715,106		485,133
559 Enlorce Strids - Equal EmployMnt	1,012,100	1,033,001	<u> </u>		<u> </u>	<u> </u>	000,003	001,220	<u> </u>	-	2,200,239	1,715,106		460,133
Ethanol Board, Nebraska														
516 Nebraska Ethanol Board			669,222	542,265	<u> </u>	-			<u> </u>	-	669,222	542,265		126,957

For the year ended June 30, 2014

226 Pipeline Safety 227 Underground Storage Tanks 229 Cigarette Ignition Testing 340 Training Division 845 Public Safety Comm. System Foster Care Review Board, State 116 Foster Care Review Board 353 Children's Commission Game and Parks Commission 162 Environmental Trust 330 Habitat Development 337 Administration 338 Niobrara Scenic River	3,151,071 - 1,041,590 775,220 4,967,881 1,520,498 244,083 1,764,581	3,053,733 - - 925,058 185,839 4,164,630 1,359,447 138,143 1,497,590	834,683 367,397 451,515 55,648 21,567 79,981 1,810,791	442,341 333,936 178,617 41,238 19,852 25,796 1,041,780	- - - -	- - -	58,051 195,380 599,364	25,000 129,498 504,405	-	-	4,043,805 562,777	3,521,074 463,434	-	522,73 99,34
225 General Operations 2 226 Pipeline Safety 2 227 Underground Storage Tanks 2 228 Cigarette Ignition Testing 340 340 Training Division 4 845 Public Safety Comm. System	- 1,041,590 775,220 4,967,881 1,520,498 244,083	- 925,058 185,839 4,164,630 1,359,447 138,143	367,397 451,515 55,648 21,567 79,981 1,810,791	333,936 178,617 41,238 19,852 25,796	- - - - -	- - -	195,380	129,498	-	-	562,777	463,434		
226 Pipeline Safety 227 Underground Storage Tanks 229 Cigarette Ignition Testing 340 Training Division 845 Public Safety Comm. System Foster Care Review Board, State 116 Foster Care Review Board 353 Children's Commission 6ame and Parks Commission 162 Environmental Trust 330 Habitat Development 337 Administration 338 Niobrara Scenic River	- 1,041,590 775,220 4,967,881 1,520,498 244,083	- 925,058 185,839 4,164,630 1,359,447 138,143	367,397 451,515 55,648 21,567 79,981 1,810,791	333,936 178,617 41,238 19,852 25,796	- - - -	-	195,380	129,498	-	-	562,777	463,434		
227 Underground Storage Tanks 229 Cigarette Ignition Testing 340 Training Division 845 Public Safety Comm. System Foster Care Review Board, State 116 Foster Care Review Board 353 Children's Commission 162 Environmental Trust 330 Habitat Development 336 Wildlife Conservation 337 Administration 338 Niobrara Scenic River	775,220 4,967,881 1,520,498 244,083	185,839 4,164,630 1,359,447 138,143	451,515 55,648 21,567 79,981 1,810,791	178,617 41,238 19,852 25,796	- - - -	-			-	-			-	QQ 7/
229 Cigarette Ignition Testing 340 Training Division 845 Public Safety Comm. System Foster Care Review Board, State 116 Foster Care Review Board 353 Children's Commission 162 Environmental Trust 330 Habitat Development 336 Wildlife Conservation 337 Administration 338 Niobrara Scenic River	775,220 4,967,881 1,520,498 244,083	185,839 4,164,630 1,359,447 138,143	55,648 21,567 79,981 1,810,791	41,238 19,852 25,796	- - -	- -	599,364	504 405		-				
340 Training Division 845 Public Safety Comm. System Foster Care Review Board, State 116 Foster Care Review Board 353 Children's Commission 353 Children's Commission 354 Children's Commission 355 Children's Commission 356 Environmental Trust 330 Habitat Development 336 Wildlife Conservation 337 Administration 338 Niobrara Scenic River	775,220 4,967,881 1,520,498 244,083	185,839 4,164,630 1,359,447 138,143	21,567 79,981 1,810,791	19,852 25,796	- - 	-		007,700	-	-	1,050,879	683,022	-	367,8
845 Public Safety Comm. System Foster Care Review Board, State 116 Foster Care Review Board 353 Children's Commission 353 Children's Commission 162 Environmental Trust 330 Habitat Development 336 Wildlife Conservation 337 Administration 338 Niobrara Scenic River	775,220 4,967,881 1,520,498 244,083	185,839 4,164,630 1,359,447 138,143	79,981 1,810,791	25,796		-	-	-	-	-	55,648	41,238	-	14,41
Foster Care Review Board, State 116 Foster Care Review Board 353 Children's Commission Game and Parks Commission 162 Environmental Trust 330 Habitat Development 336 Wildlife Conservation 337 Administration 338 Niobrara Scenic River	4,967,881 1,520,498 244,083	4,164,630 1,359,447 138,143	1,810,791		<u> </u>		159,580	107,261	-	-	1,222,737	1,052,171	-	110,0
Foster Care Review Board, State 116 Foster Care Review Board 353 Children's Commission Game and Parks Commission 162 Environmental Trust 330 Habitat Development 336 Wildlife Conservation 337 Administration 338 Niobrara Scenic River	1,520,498 244,083	1,359,447 138,143		1,041,780					<u> </u>		855,201	211,635		643,5
116 Foster Care Review Board 353 Children's Commission Game and Parks Commission	244,083	138,143			<u> </u>	<u> </u>	1,012,375	766,164	<u> </u>		7,791,047	5,972,574		1,818,4
353 Children's Commission Game and Parks Commission 162 Environmental Trust 330 Habitat Development 336 Wildlife Conservation 337 Administration 338 Niobrara Scenic River	244,083	138,143												
Game and Parks Commission 162 Environmental Trust 330 Habitat Development 336 Wildlife Conservation 337 Administration 338 Niobrara Scenic River			5,700	911		-	444,814	333,286	-	-	1,971,012	1,693,644	-	277,3
Game and Parks Commission 162 Environmental Trust 330 Habitat Development 336 Wildlife Conservation 337 Administration 338 Niobrara Scenic River	1,764,581	1 497 590		-		<u> </u>	-		-	-	244,083	138,143		105,9
 162 Environmental Trust 330 Habitat Development 336 Wildlife Conservation 337 Administration 338 Niobrara Scenic River 		1,437,330	5,700	911		-	444,814	333,286			2,215,095	1,831,787		383,3
 162 Environmental Trust 330 Habitat Development 336 Wildlife Conservation 337 Administration 338 Niobrara Scenic River 														
 330 Habitat Development 336 Wildlife Conservation 337 Administration 338 Niobrara Scenic River 	-		43,694,534	21,202,842	-			-	-		43,694,534	21,202,842		22,491,69
336 Wildlife Conservation337 Administration338 Niobrara Scenic River			6,075,828	5,727,186			4,430,911	3,398,245			10,506,739	9,125,431		1,381,30
337 Administration 338 Niobrara Scenic River	1,400,226	1,213,013	25,095,845	21,344,903	_		4,692,236	3,836,292			31,188,307	26,394,208		4,794,09
338 Niobrara Scenic River	903,332	770,852	5,017,328	4,559,799	_	_	56,979	44,360			5,977,639	5,375,011		602,62
	42,011	42,011	1,000	4,333,733			131,000	130,762		_	174,011	172,773		1,2
	6,979,649	6,645,150	18,777,917	15,587,929	-	-	88,499	345	-	-	25,846,065	22,233,424	-	3,612,6
550 Special Federal Aid Programs	226,368	132,126	176,029	84,921	-	-	78,000	34,530	-	-	480,397	22,233,424	-	228,8
					-	-	78,000	34,550	-	-	3,315,927		-	220,0
	2,377,354	2,155,297	938,573	659,004	-	-	-	-	-	-		2,814,301	-	
628 Credit Card Discount Sales	-	-	554,587	421,572	-	-	-	-	-	-	554,587	421,572	-	133,0
846 Public Safety Comm. System	37,384	37,384	93,957	93,957	-	-	-	-	-	-	131,341	131,341	-	
900 State Park Facilities Improvement	-	-	1,194,294	232,892	-	-	841,675	706,618	-	-	2,035,969	939,510	-	1,096,4
901 State Parks Maintenance	-	-	1,947,429	660,648	-	-	-	-	-	-	1,947,429	660,648	-	1,286,7
902 Trail Development Assistance	-	-	-	-	-	-	996,980	399,355	-	-	996,980	399,355	-	597,6
919 Aid - Political Sub Divisions 69/77	-	-	-	-	-	-	267,712	196,823	-	-	267,712	196,823	-	70,88
924 Wildlife Land Acquisition/Improvement	-	-	2,569,722	706,075	-	-	722,089	339,800	-	-	3,291,811	1,045,875	-	2,245,93
955 Youth Outdoor Skill Training	-	-	2,780,867	1,921,218	-	-	1,016,227	998,347	-	-	3,797,094	2,919,565	-	877,52
960 Park and Recreation Land Acquis	-	-	231,832	-	-	-	2,500	-	-	-	234,332	-	-	234,3
966 State Recreational Trails	-	-	-	-	-	-	671,853	20,625	-	-	671,853	20,625	-	651,22
967 State Park Improvements	-	-	3,312,143	510,004	-	-	462,064	-	-	-	3,774,207	510,004	-	3,264,20
968 State Historical Areas	-	-	7,930	7,930	-	-	-	-	-	-	7,930	7,930	-	
969 State Recreation Areas	256,750	-	1,460,815	620,774	-	-	395,948	176,126	-	-	2,113,513	796,900	-	1,316,61
970 MSP Cabins/Mac SRA Camp Imprv	1,740,000	870,383	-	-	-	-	-	-	-	-	1,740,000	870,383	-	869,6
971 Special Use Areas	-	-	1,467,625	297,928	-	-	173,939	-	-	-	1,641,564	297,928	-	1,343,6
972 Administration Facilities	-	-	515,422	41,016	-	-	-	-	-	-	515,422	41,016	-	474,4
973 Fish Production	-	-	1,552,222	132,947	-	-	45,100	-	-	-	1,597,322	132,947	-	1,464,3
975 Emergency Repairs - Parks	-	-	252,135	145,573	-		193,532	-	-	-	445,667	145,573	-	300,0
976 Emer Repairs - Other facilities	-	-	215,546	180	-	-	10,677	-	-	-	226,223	180	-	226,0
977 Nongame / Endangered Species	-	-	383,564			-	-	-		-	383,564	-	-	383,5
979 Cowboy Trail Emerg Repair	-	-	190,023	41,234		-	889,223	640,854	-	-	1,079,246	682,088	-	397,1
981 Aquatic Habitat Improvement	-	-	9,033,819	1,914,604		-	249,468	-	-		9,283,287	1,914,604		7,368,6
1	13,963,074	11,866,216	127,540,986	76,915,136			16,416,612	10,923,082		-	157,920,672	99,704,434	-	58,216,23
Contacista Deced of														
Geologists, Board of 159 Operations											<u> </u>			·

AGENCY/PROGRAM	<u>GENERA</u> BUDGET	ACTUAL	<u>Cash</u> Budget ag	CTUAL	CONSTRUCTION BUDGET ACTUAL	<u>FEDER</u> BUDGET	AL ACTUAL	<u>REVOLVING</u> BUDGET ACTUAL	<u>TOTAL</u> BUDGET A	CTUAL	CERTIFIED ENCUMBRANCES	UNDER (OVER BUDGET
Governor												
002 Salary - Governor	142,849	131,111	-	-	-		-	-	- 142,849	131,111	-	11,73
018 Policy Research Office	624,551	526,462	-	-	-		-	-	- 624,551	526,462	-	98,08
021 Office of the Governor	1,077,183	992,681				<u> </u>		<u> </u>	- 1,077,183	992,681		84,50
	1,844,583	1,650,254		<u> </u>	<u> </u>	<u> </u>		<u> </u>	- 1,844,583	1,650,254		194,32
Grain Sorghum Development, Utilization												
and Marketing Board												
406 Grain Sorghum Development			297,749	121,034	<u> </u>	<u> </u>		<u> </u>	- 297,749	121,034		176,71
Health and Human Services, Dept of												
Health and Human Services												
030 Tobacco Prevention and Care			2,928,196	2,046,792		- 9,000			- 2,937,196	2,046,792		890,40
030 Tobacco Prevention and Care 032 Medicaid Rx Act Admin	-	-	2,928,196	2,046,792	-		-	-			-	
032 Medicaid RX Act Admin 033 Department Central Office	1,848,186	377,351	- 1,510,934	-	-	- 505,834	441,790		 2,354,020 32,596,788 	819,141	-	1,534,87 32,596,78
•	3,879,435	-		-	-	- 27,206,419	-	-		-	-	
038 Behavioral Health Aid	75,585,927	63,915,826	15,310,247	13,260,289	-	- 11,424,121	8,711,633	-	- 102,320,295	85,887,748	-	16,432,54
175 Medical Student Assistance	645,255	645,255	2,601,156	1,491,192	-		-	-	- 3,246,411	2,136,447	-	1,109,96
176 Nursing Incentives	-	-	20,000	-	-		-	-	- 20,000	-	-	20,00
178 Professional Licensure	70,431	62,443	6,450,990	5,688,561	-		-	-	- 6,521,421	5,751,004	-	770,41
179 Public Health	1,627,930	1,033,269	725,813	444,523	-	- 18,189,323	14,929,773	-	- 20,543,066	16,407,565	-	4,135,50
250 Juvenile Servicees	3,815,468	-	41,570		-	- 148,873	-	-	- 4,005,911	-	-	4,005,91
261 General Operations	42,735,769	40,582,222	6,869,322	5,226,762	-	- 130,636,109	92,572,579	-	- 180,241,200	138,381,563	-	41,859,63
262 Public Health Administration	4,048,033	3,393,883	12,692,567	11,962,849	-	- 14,753,975	14,020,597	-	- 31,494,575	29,377,329	-	2,117,24
263 Medicaid & LTC Administration	11,953,606	11,620,636	222,027	62,040	-	- 22,060,565	21,738,482	-	- 34,236,198	33,421,158	-	815,04
264 Children & Family Svs Adm	541,018	529,622	-	-	-		-	-	- 541,018	529,622	-	11,39
265 Protection & Safety	29,746,034	29,556,253	-	-	-	- 21,068,826	20,387,144	-	- 50,814,860	49,943,397	-	871,46
266 Economic & Family Support	18,969,033	18,370,270	529,643	374,473	-	- 34,847,364	34,028,856	-	- 54,346,040	52,773,599	-	1,572,44
267 Dev Disabilities Service Coordinat	5,957,783	5,657,380	-	-	-	- 7,074,139	6,456,864		- 13,031,922	12,114,244	-	917,67
268 Behavioral Health Administration	2,623,870	2,567,408	1,760	1,760	-	- 1,900,471	1,256,835	-	- 4,526,101	3,826,003	-	700,09
269 Dev Disabilities Administration	1,508,838	1,433,459	-	-	-	- 1,245,308	1,137,846		- 2,754,146	2,571,305	-	182,84
315 Office of Juvenile Services	378,184	346,196	-	-	-		-		- 378,184	346,196	-	31,98
344 Childrens Heatlh Insurance	20,773,343	16,527,656	7,100,364	7,056,921	-	- 60,714,268	53,119,363		- 88,587,975	76,703,940	-	11,884,03
345 Juvenile Community-Based	2,085,000	1,639,296	-	-	-		-		- 2,085,000	1,639,296	-	445,70
347 Public Assistance	112,970,585	91,562,156	4,151,243	2,005,614	-	- 110,598,817	96,724,572		- 227,720,645	190,292,342	-	37,428,30
348 Medical Assistance	778,306,567	687,604,261	40,645,600	33,493,378	-	- 1,210,040,267	1,006,213,597		- 2,028,992,434	1,727,311,236	-	301,681,19
350 Child Abuse Prevention	-	-	262,456	135,362	-		-	-	- 262,456	135,362	-	127,09
353 Children's Commission	1,818	1,818	-	-	-		-	-	- 1,818	1,818	-	
354 Child Welfare Aid	169,128,339	169,116,440	2,734,444	2,734,444	-	- 32,548,905	22,863,480	-	- 204,411,688	194,714,364	-	9,697,32
359 Youth In Transision	1,048,518	64,191	-	-	-	- 1,227,755	-		- 2,276,273	64,191	-	2,212,08
361 Regional Center - Hastings	3,247,850	3,130,789	819,880	724,004	-	- 3,911,825	3,566,729		- 7,979,555	7,421,522	-	558,03
363 Regional Center - Lincoln	29,029,077	27,852,929	3,160,931	2,889,204	-	- 5,849,517	5,107,840	-	- 38,039,525	35,849,973	-	2,189,5
364 Juvenile Parole Services	5,367	5,367	-	-	-		-	-	- 5,367	5,367	-	
365 Mental Health	2,693,964	-	156,187	-	-	- 251,334	-	-	- 3,101,485	-	-	3,101,48
371 YRTC - Geneva	7,474,778	7,177,133	105,796	90,550	-	- 156,032	149,104	-	- 7,736,606	7,416,787	-	319,81
374 YRTC - Kearney	10,847,269	9,737,070	979,584	917,360	-	- 415,961	394,521		- 12,242,814	11,048,951	-	1,193,8
379 CBRS-Eval And Screening	180,293	165,765	-	-	-	- 540,880	497,227	-	- 721,173	662,992	-	58,18
421 Beatrice State Develop. Center	25,821,807	24,213,703	2,711,482	2,350,373	-	- 23,058,040	21,535,981	-	- 51,591,329	48,100,057	-	3,491,2
424 Dev Disabilities Aid	119,812,688	105,912,021	6,312,000	6,273,667	-		-		- 126,124,688	112,185,688	-	13,939,00
502 Public Health Aid	4,061,747	4,061,747	9,731,078	8,963,178	-		-		- 13,792,825	13,024,925	-	767,90

AGENCY/PROGRAM	<u>gener</u> Budget	ACTUAL	<u>CASH</u> BUDGET A	CTUAL	CONSTRUCTION BUDGET AC	<u>on</u> Ctual	<u>FEDER/</u> BUDGET	AL ACTUAL	<u>REVOLVING</u> BUDGET ACTUAL	<u>TOTAL</u> BUDGET A	CTUAL	CERTIFIED ENCUMBRANCES	UNDER (OVER) BUDGET
510 Vets Home System Admin	7,912,761	726,015	115,318	-	-		8,138	-	-	- 8,036,217	726,015		7,310,202
514 Health Aid	6,933,831	4,661,014	11,559,312	9,026,219	-	-	58,019,309	52,692,356	-	- 76,512,452	66,379,589		10,132,863
519 Grand Island Veterans Home	9,440,391	8,982,734	4,933,146	4,611,896	-	-	8,611,647	8,000,532	-	- 22,985,184	21,595,162		1,390,022
520 Norfolk Veterans Home	5,389,214	5,234,956	3,218,140	3,023,194	-	-	4,642,732	4,341,583	-	- 13,250,086	12,599,733		650,353
521 Scottsbluff Veterans Home	4,012,507	3,701,431	1,522,210	1,393,606	-	-	2,310,397	2,125,436	-	- 7,845,114	7,220,473		624,641
522 Eastern NE Veterans Home	3,377,445	3,091,955	3,431,853	3,281,221	-	-	4,401,701	4,087,809	-	- 11,210,999	10,460,985		750,014
559 Aging Care Management	2,214,321	2,019,115	-	-	-	-	-	-	-	- 2,214,321	2,019,115		195,206
571 Aging Comm-based Services Aid	7,188,160	6,181,261	-	-	-	-	10,231,342	8,922,080	-	- 17,419,502	15,103,341		2,316,161
621 Stem Cell Research	-	-	450,573	447,654	-	-	-	-	-	- 450,573	447,654		2,919
622 Cancer Research	-	-	4,247,453	3,096,103	-	-	-	-	-	- 4,247,453	3,096,103		1,151,350
623 BioMedical Research	-	-	14,000,000	14,000,000	-	-	-	-	-	- 14,000,000	14,000,000		
870 Norfolk Sex Offender Treatment	15,544,306	14,090,084	73,433	72,675	-	-	-	-	-	- 15,617,739	14,162,759		1,454,980
902 Bridges Program Relocation	-	-	-	-	70,729	53,967	-	-	-	- 70,729	53,967		16,762
904 Central Nebraska Vets Home	-	-	-	-	47,015,459	-	74,004,854	-		- 121,020,313	-		121,020,313
912 Dickson Cottage Remodel	413,024	-	-	-	-	-	-	-		- 413,024	-		413,024
919 HRC Bldg No. 3 Renovaion	-	-	-	-	2,211,000	62,456	-	-		- 2,211,000	62,456		2,148,544
942 LRC Kitchen Replacement	350,000					-				- 350,000			350,000
	1,556,199,770	1,377,552,380	172,326,708	147,145,864	49,297,188	116,423	1,902,614,048	1,506,024,609	<u> </u>	- 3,680,437,714	3,030,839,276		649,598,438
Historical Society, Nebraska State													
043 Departmental Administration	1,954,286	1,606,136	797,733	489,648	-	-	-	-	-	- 2,752,019	2,095,784		656,235
258 Library/Archives	1,921,188	947,906	154,327	119,604	-	-	-	-	-	- 2,075,515	1,067,510		1,008,005
541 Museum Operation	254,128	185,546	79,298	57,362	-	-	-	-	-	- 333,426	242,908		90,518
542 Branch Museums	797,892	700,500			-	-	-	-	-	- 797,892	700,500		97,392
543 Archeology	99,070	8,209	827,515	620,219	-	-	5,580	4,103	-	- 932,165	632,531		299,634
552 Historical Preservation	364,784	271,563	51,973	11,973	-	-	843,322	817,977	-	- 1,260,079	1,101,513		158,566
632 Hall of Fame Commission	1,317	87			-	-		-	-	- 1,317	87		1,230
647 Skeletal Remains Protection Act	58,816	16,374	-	-	-	-	-	-	-	- 58,816	16,374		42,442
653 Ford Conservation Center	101,671	81,065	481,544	366,500	-	-	181,996	19,422	-	- 765,211	466,987		298,224
957 Museum Renovation	500,000	210,749	-	-			-			- 500,000	210,749		200,22
	6,053,152	4,028,135	2,392,390	1,665,306		-	1,030,898	841,502	·	- 9,476,440	6,534,943		2,652,246
Indian Affairs, Commission on													
584 Indian Affairs	252,272	190,532	265,336	12,332	_					- 517,608	202,864		314,744
304 Indian Analis	232,212	190,332	200,000	12,332					<u> </u>	- 517,008	202,004	·	314,744
Industrial Relations, Commission of													
490 Commissioner Expenses	185,362	33,050	-	-	-	-	-	-	-	- 185,362	33,050		152,312
531 Administration	261,076	224,459	<u> </u>			-				- 261,076	224,459	·	36,617
	446,438	257,509	<u> </u>		<u> </u>	-		<u> </u>		- 446,438	257,509	·	188,929
Insurance, Department of													
068 Medical Professional Liability	-	-	210,168	196,765	-	-	-	-	-	- 210,168	196,765		13,403
069 Enforce Standards - Insurance	-	-	11,981,255	10,160,841	-		6,226,762	1,757,092	-	- 18,208,017	11,917,933		6,290,084
556 Liquidation of Insurance Comp	-	-	9,500	-	-		-	-	-	- 9,500	-		9,500
		-	12,200,923	10,357,606		-	6,226,762	1,757,092		- 18,427,685	12,114,698		6,312,987
Investment Council Not-serve													
Investment Council, Nebraska 610 Investment Administration			2,653,520	2,264,066				-	-	- 2,653,520	2,264,066		389,454

AGENCY/PROGRAM	<u>GENER/</u> BUDGET	AL ACTUAL	<u>CASH</u> BUDGET AC	TUAL	CONSTRUCTION BUDGET AC	<u>on</u> CTUAL	FEDERA BUDGET	ACTUAL	<u>REVOLVING</u> BUDGET ACTUAL	<u>TOTAL</u> BUDGET AG	TUAL	CERTIFIED ENCUMBRANCES	UNDER (OVER BUDGET
Labor, Department of													
031 Division of Employment	-	-	4,481,255	485,651	-	-	80,153,133	33,730,793	-	- 84,634,388	34,216,444	-	50,417,94
194 Protection of People & Property	784,291	779,319	1,735,811	1,187,494		-	674,052	572,775	<u> </u>	- 3,194,154	2,539,588		654,56
	784,291	779,319	6,217,066	1,673,145		-	80,827,185	34,303,568		- 87,828,542	36,756,032		51,072,51
Land Surveyors, State Board of													
Examiners for													
083 Enforce Stndrds - Land Surveyor		<u> </u>	28,415	15,807	<u> </u>	-	<u> </u>	<u> </u>		- 28,415	15,807		12,60
Landscape Architects, State Board of													
597 Board of Landscape Architects			22,163	20,316	<u> </u>	-		<u> </u>		- 22,163	20,316		1,84
Latino American Commission													
537 Mexican-American Commission	205,076	200,419	<u> </u>		<u> </u>	-		<u> </u>		- 205,076	200,419		4,65
Legislative Council													
001 Salaries - Legislators	632,982	629,773	-	-	-	-	-	-	-	- 632,982	629,773	-	3,20
122 Legislative Services	10,255,285	8,262,724	130,574	51,213	-	-	39,270	-	-	- 10,425,129	8,313,937	-	2,111,19
123 Clerk of Legislature	4,934,759	3,700,866	42,822	37,540		-	-	-		- 4,977,581	3,738,406	-	1,239,17
126 Legislative Research	752,603	532,491	-	-	-	-	-	-	-	- 752,603	532,491		220,11
127 Revisor of Statutes	1,726,108	1,247,166	-	-	-	-		-	-	- 1,726,108	1,247,166	-	478,94
129 Legislative Audit	563,245	450,516		-		-		-		- 563,245	450,516		112,72
501 Committee on Intrgvtmntl Coop	629,510	515,922		-		-		-		- 629,510	515,922		113,58
504 Office of Public Counsel	1,285,301	1,078,260	-	-	_	-		-		- 1,285,301	1,078,260		207,04
638 Fiscal and Program Analysis	1,702,411	1,459,993								- 1,702,411	1,459,993	_	242,41
000 Historiana Hogram Analysis	22,482,204	17,877,711	173,396	88,753		-	39,270		-	- 22,694,870	17,966,464		4,728,40
Library Commission, Nebraska													
252 Library Operations	2,661,797	2,236,189	238,506	76,003			1,686,845	1,467,338		- 4,587,148	3,779,530		807,61
302 Library Development	1,201,262	1,079,487	238,500	76,003	-	-	868,302	557,505	-	- 2,069,564	1,636,992	-	432,57
	3,863,059	3,315,676	238,506	76,003		<u> </u>	2,555,147	2,024,843		- 6,656,712	5,416,522		1,240,19
Lieutenant Governor													
008 Salary - Lieutenant Governor	108,716	86,343	-	-	-	-	-	-	-	- 108,716	86,343	-	22,37
124 Office - Lieutenant Governor	54,303	23,655	<u> </u>	-	<u> </u>	-		<u> </u>		- 54,303	23,655		30,64
	163,019	109,998		-	<u> </u>	<u> </u>		<u> </u>		- 163,019	109,998		53,02
Liquor Control Commission, Nebraska													
073 Licensing and Regulation	1,416,235	937,878	93,474	59,405	<u> </u>	-	<u> </u>	<u> </u>		- 1,509,709	997,283		512,42
Military, Department of													
192 Governor's Emergency Program	21,099,107	2,857,471	1,522,020	1,043,718	-		80,276,616	26,858,812	-	- 102,897,743	30,760,001	-	72,137,74
544 National and State Guard	3,831,261	2,843,461	408,644	162,118	-		31,288,951	20,821,876	-	- 35,528,856	23,827,455	-	11,701,40
545 Emergency Management	1,567,953	1,081,505	535,244	396,458	-		19,603,247	12,159,959	-	- 21,706,444	13,637,922	-	8,068,52
548 Tuition Assistance	491,646	477,030	-	-	-	-	-	-	-	- 491,646	477,030	-	14,61
905 Joint Operations Center	-	-	-	-	-	-	21,366,129	266,515	-	- 21,366,129	266,515	-	21,099,61
906 Joint Operations Center (NEMA)	-	-	-	-	595,247	14,903	-	-	-	- 595,247	14,903	-	580,34
910 Beal Slough Flood Project	-	-	-	-	131,350	20,633	579,249	177,458	-	- 710,599	198,091	-	512,50
925 Federally Funded Projects				-	<u> </u>	-	17,633,054	15,434,368		- 17,633,054	15,434,368		2,198,68
	26,989,967	7,259,467	2,465,908	1,602,294	726,597	35,536	170,747,246	75,718,988	-	- 200,929,718	84,616,285	-	116,313,43

AGENCY/PROGRAM	<u>gener/</u> Budget	AL ACTUAL	<u>CASH</u> BUDGET A	CTUAL	CONSTRUCTION BUDGET ACTUAL		<u>FEDERAI</u> BUDGET	L ACTUAL	<u>REVOLVING</u> BUDGET ACTUAL	<u>TOTAL</u> BUDGET AG	TUAL	CERTIFIED ENCUMBRANCES	UNDER (OVER BUDGET
Motor Vehicle Industry Licensing Board, Nebraska													
076 Enforce Stndrds - Automotive Ind			744,484	680,428		-			<u> </u>	- 744,484	680,428		64,0
Network line December of the													
Motor Vehicles, Department of 070 Enforce Stndrds - Motor Vehicles			19,559,031	17,214,898			379,245	371,310		- 19,938,276	17,586,208		2,352,0
090 License Plates	-	-	2,462,835	1,750,163	-	-	379,243	371,310	-	- 2,462,835	1,750,163		712,6
090 License Flates			22,021,866				379,245	371,310	<u> </u>		19,336,371	·	3,064,74
	<u> </u>		22,021,800	18,965,061	<u> </u>	<u> </u>	379,245	371,310	<u> </u>	- 22,401,111	19,330,371	·	3,064,7
Natural Resources, Department of													
303 State Aid - Small Watershed	-	-	475,000	-	-	-	-	-		- 475,000	-		475,0
304 NE Soil & Water Conservation	3,198,236	2,056,944	50,000	-	-		-	-	-	- 3,248,236	2,056,944		1,191,2
306 Water Well Decommissioning	-	-	200,000	76,714	-	-	-	-	-	- 200,000	76,714		123,2
307 NEResources Development	4,604,659	4,604,659	47,500	26,173	-	-	-	-	-	- 4,652,159	4,630,832		21,3
309 Nat Res Water Quality	-	-	1,687,500	1,175,000	-	-	-	-	-	- 1,687,500	1,175,000		512,5
311 Interrelated Water Management	1,017,581	447,856	-	-	-	-	-	-	-	- 1,017,581	447,856		569,7
334 Soil and Water Conservation	20,765,223	11,398,073	24,338,855	10,898,369	-	-	776,457	537,385	-	- 45,880,535	22,833,827		23,046,7
	29,585,699	18,507,532	26,798,855	12,176,256		-	776,457	537,385		- 57,161,011	31,221,173		25,939,8
Oil and Gas Conservation Commission, Nebraska													
335 Oil and Gas Conservation			884,710	720,314		-	90,796	83,945		- 975,506	804,259		171,2
Pardons, Board of													
320 Parole Board Salaries	522,595	496,325	-	-	-	-	-	-	-	- 522,595	496,325		26,2
358 Board of Parole	376,017	298,837	<u> </u>			-	-			- 376,017	298,837	·	77,1
	898,612	795,162			<u> </u>	-	<u> </u>	<u> </u>	<u> </u>	- 898,612	795,162		103,4
Destances days Education Coordination													
Postsecondary Education, Coordinating Commission for													
297 Math/Science							401,533	313,416		- 401,533	313,416		88,1
640 Postsecondary Education	1,321,182	1,209,675	25,000	6,996			6,023	515,410		- 1,352,205	1,216,671		135,5
650 College Access Challenge Grant	1,321,102	1,203,073	23,000	0,550			1,521,497	1,220,886		- 1,521,497	1,220,886		300,6
690 NE Scholarship Program	7,141,651	7,141,651	10,654,985	10,399,462	_		1,021,407	1,220,000		- 17,796,636	17,541,113		255,5
691 Comm Scholarship Fund	736,583	641,225	10,004,000	10,000,402	_		300,000	285,000		- 1,036,583	926,225		110,3
oo i oonin oonolarship i aha	9,199,416	8,992,551	10,679,985	10,406,458			2,229,053	1,819,302		- 22,108,454	21,218,311		890,1
	0,100,110	0,002,001	10,010,000	10,100,100			2,220,000	1,010,002		222,100,101	21,210,011		
Power Review Board, Nebraska													
072 Power Review Board		<u> </u>	629,883	513,299	<u> </u>	-	<u> </u>	<u> </u>	<u> </u>	- 629,883	513,299		116,5
Public Accountancy, Nebraska													
State Board of													
084 Enforce Stndrds - Public Acctnts			429,529	370,087	<u> </u>	-		<u> </u>	<u> </u>	- 429,529	370,087		59,4
Public Advocacy, Commission on													
425 Operations	_	-	1,156,663	1,063,351		-				- 1,156,663	1,063,351		93,3
426 Legal Services Aid	-	-	3,047,000	2,313,341	-	-	-	-	_	- 3,047,000	2,313,341		733,6
420 Civil Legal Services	-	-	290,000	2,313,341	-	-	-	-	-	- 290,000	2,313,341		70,2
429 Civil Legal Services 455 DNA Testing	-	-	290,000	5,598	-	-	-	-	-	- 75,470	5,598		69,8
.co Drivi roding					<u> </u>				· · · · · · · · · · · · · · · · · · ·			·	
			4,569,133	3,602,028		-	<u> </u>	<u> </u>		- 4,569,133	3,602,028		967,1

Releg Courd. Hotrakia Releg Courd. Hotrakia Rele Fargerly Appraised Locard Off App	AGENCY/PROGRAM	<u>gener</u> Budget	ACTUAL	<u>CASH</u> BUDGET A	CTUAL	CONSTRUCTION BUDGET ACTUAL	BUD	<u>FEDERAL</u> GET A	CTUAL	<u>REVOLVING</u> BUDGET ACTUAL	BU	<u>TOTAL</u> IDGET AC	TUAL	CERTIFIED ENCUMBRANCES	UNDER (OVER BUDGET
010 600:0000000000000000000000000000000000															
010 Consisten Expenses 77.441 52.57 - <t< th=""><th></th><th></th><th></th><th></th><th></th><th></th><th></th><th></th><th></th><th></th><th></th><th></th><th></th><th></th><th></th></t<>															
010 Moder Manage Units .				-	-	-	-	-	-	-	-			-	
64 Findes Bindse Tede Stands 2,485,20 - - 5,51148 2,542,01 - 6,503 05 Ge Gavinaanse Bergy - 1,033,95 779,21 3,057 - - 7,721 3,057 - 6,333 - - 7,721 3,057 - - 7,721 3,057 - - - 1,030,00 - - 1,030,00 - - - 1,030,00 - - - 1,030,00 - - 1,030,00 - - 1,030,00 - - 1,030,00 - - 1,030,00 - - 1,030,00 - - 1,030,00 - - - 1,050,00 - - 1,000,00 - - 0,000,00 - - 0,000,00 - - 0,000,00 - 0,000,00 - 0,000,00 - 0,000,00 - 0,000,00 - 0,000,00 - 0,000,00 - 0,000,00 - 0,000,00 - 0,000,00 - 0,000,00 - 0,000,00 - 0,000,00		75,481	52,987	-	-	-	-	-	-	-	-			-	
000 0001 Variety Superior - 4,208 19,303 - - 4,208 19,303 - 502	=	-	-		426,325	-	-	-	-	-	-			-	
64 Topping Ray Packer -		2,465,278	1,721,297		-	-	- 1	,046,410	835,504	-	-			-	
01 N. 19721 33.87 - - - 17221 33.87 - 400 02 N. Exception Float - 13.055.05 8.050.04 - 515.00 - 515.00 - 515.00 - 515.00 - 515.00 - 515.00 - 515.00 - 515.00 - 515.00 - 515.00 - 515.00 - 515.00 - 515.00 - 515.00 - 517.02 177.21 313.055.06 4.05.01 - 617.055.02 477.021 777.21		-	-			-	-	-	-	-	-			-	
20 Non-entropy Marce 114 Marce 2014 -		-	-			-	-	-	-	-	-			-	
030 Envols Winders H1 Fund - - 1.006.006 40.00.014 - - - 1.006.006 40.00.014 1.007.00 40.00.023 40.00.024 - 1.007.000 40.00.023 40.00.024 - 1.007.000 40.00.023 40.00.023 40.00.024 - 1.007.000 40.00.023 40.00.024 - 1.007.000 40.00.023 40.00.024 - 1.007.000 40.00.023 40.00.024 - 40.00.000 <		-	-		30,307	-	-	-	-	-	-		30,307	-	
980. Universit Brown Fund -<		-	-		-	-	-	-	-	-	-		-	-	
29 Natural Gas Biognation - - - - - 1,703,160 470,272 - 1,273,737 720 Mayor II Pigeters Sting -		-	-			-	-	-	-	-				-	
72 Majr Oli Pjaine Bing . <td></td> <td>-</td> <td>-</td> <td></td> <td></td> <td>-</td> <td>-</td> <td>-</td> <td>-</td> <td>-</td> <td>-</td> <td></td> <td></td> <td>-</td> <td></td>		-	-			-	-	-	-	-	-			-	
3.001.10 2.200.724 P3.302.302 96.500.400 1.046.400 855.54 91.466.907 59.945.670 1.317.012 Reing Commission, State 01.000.205 55.700 1.000.205 57.707 - - 1.144.206 69.2707 - 471.4 Num Propers Approach Levining - - - 1.144.206 69.2707 - 471.4 Num Propers Approach Levining - - - - - 471.4 Real Eland Commission, State - - - - 477.998 342.791 - 65.0 OVE Elows Bindades - Real Estate - 1.225.041 1.121.437 - 1.35.6 Num Amount De Cong - 7.079.796 4.246.01 - 2.886.6 - 2.886.6 - 2.886.6 - 2.886.6 - 1.425.041 1.121.457 - 1.35.6 OVE Eland Commissioner - 7.079.76 4.246.011 - 2.886.6 - 2.886.6 - 2.886.6 <td></td> <td>-</td> <td>-</td> <td></td> <td>470,212</td> <td>-</td> <td>-</td> <td>-</td> <td>-</td> <td>-</td> <td>-</td> <td></td> <td>470,212</td> <td>-</td> <td></td>		-	-		470,212	-	-	-	-	-	-		470,212	-	
Resing Commission Sale 1114.202 642.707 471.4 074 Entore Stridds - Hore Racing 15.000 150.001 1099.202 627.707 - - - 1.114.202 642.707 - 471.44 Nate Property Approace Learning - 427.886 342.791 - - - 1.114.202 642.707 - 471.44 075 Approace Learning - 427.886 342.791 - - - 1.236.041 1.121.437 - 1.114.602 642.707 - 1.114.602 642.707 - 61.001 64.001	792 Major Oli Pipeline Siting	<u> </u>			<u> </u>	·	<u> </u>	<u> </u>	<u> </u>	<u> </u>	<u> </u>				
D74 Enforces Stockis - Home Racing 150000 150000 150000 150000 150000 150000 1500000 <th< td=""><td></td><td>3,028,110</td><td>2,259,734</td><td>87,332,387</td><td>56,550,440</td><td><u> </u></td><td>- 1</td><td>,046,410</td><td>835,504</td><td><u> </u></td><td><u> </u></td><td>91,406,907</td><td>59,645,678</td><td></td><td>31,761,22</td></th<>		3,028,110	2,259,734	87,332,387	56,550,440	<u> </u>	- 1	,046,410	835,504	<u> </u>	<u> </u>	91,406,907	59,645,678		31,761,22
Raikey Countl. Networks Real Paperty Approace Board - - - - - - - - - 65.0 Real Extee Commission: State - - - - - - - - - - 65.0 Weil Extee Commission: State - - - - - - 1235.01 1121.437 - - - - 1235.01 1121.437 - - - 1235.01 - - - 1235.01 - - - 1235.01 - - - 1235.01 - - - 1235.01 - - - - - 35.07 2.05.00 - - - 31.46.613 2.260.010 - - - 2.420.010 - - - - 2.420.010 - - - 2.420.010 - - - 1.035.01 - - - - - <	Racing Commission, State														
Bear Properties Looming - 407.880 342.791 - - - 407.880 342.791 65.0 Read Estate Commission. State - - - - - 407.880 342.791 - 65.0 Read Estate Commission. State - - - - 407.887 113.66 O'F. Encol Bancheris. Real Estate - - - - - 7.073.706 4.245.031 - - - - 35.007 20.850 - - - - 35.007 20.850 - - - - 2.420.810 - - - 2.420.810 - - - 2.420.810 - - - 2.420.810 - - 2.420.810 2.420.810 - - - - 2.420.810 - - - 2.420.810 - - - - - - 2.420.810 - - - - - - <td>074 Enforce Stndrds - Horse Racing</td> <td>15,000</td> <td>15,000</td> <td>1,099,206</td> <td>627,707</td> <td><u> </u></td> <td><u> </u></td> <td></td> <td><u> </u></td> <td></td> <td></td> <td>1,114,206</td> <td>642,707</td> <td></td> <td>471,49</td>	074 Enforce Stndrds - Horse Racing	15,000	15,000	1,099,206	627,707	<u> </u>	<u> </u>		<u> </u>			1,114,206	642,707		471,49
Bear Property Appliant Exanting 407.889 342.791 60.0 079 Applianter Loraning - 407.889 342.791 65.0 Real Exaste Commission, State 071 Fritoria Sinchasta- Real Exaste - 1.285.041 1.121.487 113.66 Real Exaste Commission, State - - - 0.707.070.06 4.245.031 - - - 0.707.070.06 4.245.031 - - - 0.5077 0.050.0 1.425.041 1.121.457 - - - 0.5077 0.050.0 1.428.48 614 Anti- Retirement - Del Comp - 7.073.706 4.245.031 - - - 3.0507 0.050 - 1.425.041 1.226.041 2.2420.030 2.420.010 - - 2.420.010 2.420.010 - 2.420.010 2.420.010 - 2.420.010 - 2.420.010 2.420.010 - 2.420.010 2.420.010 2.420.010 - 2.420.010 2.420.010 2.420.010 2.420.010 2.420.010															
070 Appraiser Learning .															
Real Elatate Commission, State . 1.226,041 1.121,427 . . 1.226,041 1.121,427 . . 1.226,041 1.121,427 . . . 1.226,041 1.121,427 .															
077 Fridree Standards - Real Etatet - 1,121,437 - 113.6 Retirement Systems, Public Employees - - - 7,079,706 4,245,031 - 24.200,810 - 24.200,810 - 24.200,810 - 24.200,810 24.200,810 - - - - 35.067 20.8050 - - - - 24.200,810 24.200,810 - - - - - 24.200,810 24.200,810 - - - - 24.200,810 24.200,810 - 24.200,810 - 24.200,810 - 24.200,810 - 24.200,810 - 24.200,810 - 24.200,810 - 24.200,810 - 24.200,810 - 24.200,810 - 24.200,810 - 24.200,810 - 24.200,810 - 24.200,810 - 24.200,810 - 24.200,810 - 24.200,810 - - - 20.789 190,517 - 10.20,789 190,517 - 10.20,789 190,517 - 10.20,789 190,517 - 10.20,789 <td>079 Appraiser Licensing</td> <td></td> <td><u> </u></td> <td>407,888</td> <td>342,791</td> <td><u> </u></td> <td></td> <td></td> <td><u> </u></td> <td></td> <td></td> <td>407,888</td> <td>342,791</td> <td></td> <td>65,09</td>	079 Appraiser Licensing		<u> </u>	407,888	342,791	<u> </u>			<u> </u>			407,888	342,791		65,09
077 Enforce Standards - Real Estate - 1,121,437 - 113.6 Retirement Systems, Public Employees - - - 7,079,706 4,245,031 - 24.200,810 - 24,200,810 - 24,200,810 - 24,200,810 24,200,810 - - - - 35,067 20,850 - - - - 24,200,810 24,200,810 - - - - 24,200,810 24,200,810 - - - - 24,200,810 24,200,810 - 24,200,810 - 24,200,810 - 24,200,810 - 24,200,810 - 24,200,810 - 24,200,810 - 24,200,810 - 24,200,810 - 28,000 - - - - 24,200,810 - 28,000 - - - - 24,200,810 - - - - 24,200,810 - - - - - - - - - - - - - - - - - - -	Real Estate Commission, State														
941 Adm - Retirement - Del Comp - - 7,079,706 4,246,031 - 2,8346 042 Board Member Expenses - - - 35,007 20,080 - 14 043 Board Member Expenses - - - - 35,007 20,080 - 14 045 Public Employees Retirement 24,200,810 7,114,803 4,265,881 - - - - 24,200,810 2,220,810 - 2,249,810 - 2,249,810 - 2,249,810 - 2,249,810 - 2,249,810 - 2,249,810 - 2,249,810 - 2,249,810 - 2,249,810 - 2,249,810 - 2,249,810 - 3,849,7 1,849,831 1,459,233 - - - 2,207,819 190,517 - 10,308,406 - - - 2,00,789 190,517 - 10,308,408 - - - 1,308,408 1,354,688 - - - 1,308,408 - 5,00,000 64,730,230 - 3,364,683 -				1,235,041	1,121,437			<u> </u>	<u> </u>		<u> </u>	1,235,041	1,121,437		113,60
941 Adm - Retirement - Der Comp - - 7,079,706 4,246,031 - 2,834.6 942 Board Member Expression - - - 35,007 20,080 - 14 945 Public Employees Retirement 24,220,810 24,220,810 - - - - 35,007 20,080 - 14 945 Public Employees Retirement 24,220,810 7,114,803 4,265,881 - - - - 31,405,613 28,556,691 - 2,848.9 1013 Stalay - Tax Commissioner 200,789 190,517 - - - 200,789 190,517 - 10,33,884 106 Homestead Exemption 65,100,000 64,730,230 - - - - 1,306,853 1,364,868 - - - 1,306,853 1,364,868 - - - 1,306,853 1,354,868 - - - 1,306,853 1,354,868 - - - 1,306,853 1,354,868 - - - 1,306,853 1,354,868 -															
042 Board Member Expenses - 35,097 20,850 - 142 515 Public Employees Retirement 24,290,810 24,290,810 24,290,810 - - - 24,280,810 24,280,810 - - 24,280,810 24,280,810 - - 24,280,810 24,280,810 - 24,280,810 - 24,280,810 - 24,280,810 - 24,280,810 - 24,280,810 - 24,280,810 - 24,280,810 - 24,280,810 - 24,280,810 - 24,280,810 - 24,280,810 - 24,280,810 - 24,280,810 - 24,280,810 - 24,280,810 - 24,280,810 - 24,280,810 - 24,280,810 - - - 24,280,810 - 24,280,810 - - - - 24,280,810 - - - - 24,280,810 - - - - 24,280,810 - - - - - -															
515 Public Employees Retirement 24,290,810 20,810,810 20,810,810 20,		-	-			-	-		-	-	-			-	
24.20.810 24.290.810 7,114.803 4.265.881 .		-	-	35,097	20,850	-	-	-	-	-	-			-	14,24
Revenue, Department of Oli3 Salary - Tax Commissioner 200,789 190,517 - 102 013 Salary - Tax Commissioner 200,789 190,517 - - - - 27,811,041 24,442,880 - 3,368,4 108 Homestead Exemption 65,100,000 64,730,230 - - - - 65,100,000 64,730,230 - 3,368,4 108 Homestead Exemption 65,100,000 64,730,230 - 3,368,4 - - - 65,100,000 64,730,230 - 3,866,4 112 Property Tax Assessment 2,514,525 1,923,776 648,016 633,096 - - - - 1,366,953 1,354,658 - 570,9 160 Lottery Administration - - 21,373,918 18,197,019 - - - 21,373,918 18,197,019 - - - 2,124,301 1,442,38 - 718,00 - - - 2,124,301	515 Public Employees Retirement					<u> </u>	<u> </u>	<u> </u>		<u> </u>					
013 Salary - Tax Commissioner 200,789 190,517 - - - - - 200,789 190,517 - 102 102 Revenue Administration 25,922,510 22,983,347 1,459,233 - - - - 27,811,041 24,442,560 - 3,368,4 108 Homestead Exemption 65,100,000 65,100,000 61,730,230 - - - - - 65,100,000 64,730,230 - 552,2 111 Motor Fuel Tax - - 1,906,953 1,354,658 - - - - 3,162,543 2,556,872 - 605,6 652,2 112 Property Tax Credit Program - - 114,429,015 - - - - 115,000,000 114,429,015 - - - 21,173,918 18,197,019 - 3,176,8 3,176,9 3,176,9 3,176,9 3,176,9 3,176,9 3,176,9 - - - 21,18,49,8 - 49,55 - - - 2,12,301 1,494,238 - <		24,290,810	24,290,810	7,114,803	4,265,881	<u> </u>	<u> </u>	<u> </u>	<u> </u>	-		31,405,613	28,556,691	-	2,848,92
013 Salary - Tax Commissioner 200,789 190,517 - - - - - 200,789 190,517 - 102 102 Revenue Administration 25,922,510 22,983,347 1,488,531 1,459,233 - - - - 27,811,041 24,442,560 - 3,368,4 108 Homestead Exemption 65,100,000 66,100,000 64,730,230 - - - - 65,100,000 64,730,230 - 65,522 111 Motor Fuel Tax - 1,906,953 1,354,668 - - - - 3,162,543 2,556,872 - 605,66 122 Property Tax Cedit Program - - 11,600,000 114,429,015 - - - - 116,000,000 114,429,015 - - - 21,373,918 18,197,019 - - - 21,373,918 18,197,019 - - - 21,373,918 1,90,438 - 495,5 - - - 21,373,918 1,90,438 - 495,5 166	Revenue, Department of														
102 Reveue Administration 25,922,510 22,983,347 1,888,531 1,459,233 - - - - 27,811,041 24,442,580 - 3,368,4 108 Homestead Exemption 65,100,000 64,730,230 -		200,789	190,517	-	-		-	-	-		-	200,789	190,517		10,2
111 Motor Fuel Tax - - 1,906,953 1,354,658 - - - - - 1,906,953 1,354,658 - 552,2 112 Property Tax Assessment 2,514,525 1,923,776 648,018 633,096 - - - - - 3,162,543 2,556,872 - 606,6 132 Property Tax Credit Program - 115,000,00 114,429,015 - - - - 21,373,918 18,197,019 - 570,9 160 Lottery Administration - - 1,864,968 1,369,438 - - - - 21,373,918 18,197,019 - 3,176,8 166 Charitable Gaming - - - - - 2,1,32,01 1,494,238 - 718,00 306 Public Transit Aid - - - - - - 238,632,513 228,764,567 - 9,867,9 Roads_ - - - - - - - 238,632,513 228,764,567	102 Revenue Administration	25,922,510	22,983,347	1,888,531	1,459,233			-	-		-	27,811,041	24,442,580	-	3,368,46
112 Property Tax Assessment 2,514,525 1,923,776 648,018 633,096 - - - - - 3,162,543 2,556,672 - 665,6 132 Property Tax Credit Program - - 115,000,000 114,429,015 - 570,9 160 Lottery Administration - - 21,373,918 18,197,019 - - - - 21,373,918 18,197,019 - 3,162,543 2,556,672 - 3,176,88 164 Gamblers Assistance - - 1,864,968 1,369,438 - - - - 2,212,301 1,494,238 - 495,5 165 Charitable Gaming - 2,212,301 1,494,238 - - - - 2,863,2513 228,764,567 - 9,867,99 Roads, Department of 305 Public Transit Aid - 5,373,348 4,653,732 - - - - 5,373,348 4,653,732 - 719,60 568 Highway Administration - 5,373,348 <	108 Homestead Exemption	65,100,000	64,730,230		-			-	-		-	65,100,000	64,730,230	-	369,77
112 Property Tax Assessment 2,514,525 1,923,776 648,018 633,096 - - - - 3,162,543 2,256,872 - 665,6 132 Property Tax Credit Program - 115,000,000 114,429,015 - - - - 115,000,000 114,429,015 - 570,9 160 Lottery Administration - - 21,373,918 18,197,019 - - - - 21,373,918 18,197,019 - 3,162,543 2,556,872 - 3,162,543 2,556,872 - 3,162,843 2,556,872 - 570,9 3,162,643 1,44,29,015 - 3,162,843 1,44,9,015 - 3,176,84 4,653,732 - 4,55 - - - - 2,212,001 1,494,238 - 495,5 - - - - 2,212,001 1,494,238 - 718,0 - - - - 2,31,632,513 228,764,567 - 9,867,99 - - - - - 2,31,733,48 4,653,732 - 719,6 <t< td=""><td>111 Motor Fuel Tax</td><td></td><td>-</td><td>1,906,953</td><td>1,354,658</td><td></td><td></td><td>-</td><td>-</td><td></td><td>-</td><td>1,906,953</td><td>1,354,658</td><td>-</td><td>552,29</td></t<>	111 Motor Fuel Tax		-	1,906,953	1,354,658			-	-		-	1,906,953	1,354,658	-	552,29
132 Property Tax Credit Program - - 115,000,000 114,429,015 - 570,9 160 Lottery Administration - 21,373,918 18,197,019 - - - 21,373,918 18,197,019 - 3176,88 164 Gamblers Assistance - - 1,864,968 1,369,438 - - - - 2,212,301 1,494,238 - 495,5 165 Charitable Gaming - - 2,212,301 1,494,238 - - - - 2,212,301 1,494,238 - 718,00 93,737,824 98,827,870 144,894,689 138,936,697 - - - - 2,212,301 1,494,238 - 718,00 93,737,824 98,827,870 144,894,689 138,936,697 - - - - 238,632,513 228,764,567 - 9,867,99 Roads, Department of 305 Public Transit Aid - 5,373,348 4,653,732 - 719,60 568 154,534 2,187,61,534 2,187,61,534 2		2,514,525	1,923,776			-	-	-	-		-			-	605,67
160 Lottery Administration - - 21,373,918 18,197,019 - 31,76,8 164 Gamblers Assistance - - 1,864,968 1,369,438 - - - - 1,864,968 1,369,438 - 495,5 165 Charitable Gaming - - 2,212,301 1,494,238 - - - - 2,212,301 1,494,238 - 718,00 93,737,824 89,827,870 144,894,689 138,936,697 - - - - 238,632,513 228,764,567 - 9,867,9 Roads, Department of 305 Public Transit Aid - 5,373,348 4,653,732 - 719,6 568 Highway Administration - 17,332,974 15,145,334 - - - - 5,373,348 4,653,732 - 719,6 569 Construction - 17,332,974 15,145,334 - - - - 5681,762,222 559,869,074 2,121,893,1 572 Service and Support -		· · ·	-		114,429,015	-	-	-	-		- 1			-	570,98
164 Gamblers Assistance - - 1,864,968 1,369,438 - 495,5 165 Charitable Gaming - - 2,212,301 1,494,238 - - - - 2,212,301 1,494,238 - 718,0 93,737,824 89,827,870 144,894,689 138,936,697 - - - - - 228,632,513 228,764,567 - 9,867,90 Roads, Department of 305 Public Transit Aid - - - - - 5,373,348 4,653,732 - 719,66 5,873,348 4,653,732 - 719,66 5,873,348 4,653,732 - 719,66 5,973,348 4,653,732 - 719,66 5,973,348 4,653,732 - 719,66 5,973,348 4,653,732 - 719,66 568 1,349,433 - 5,973,488 4,653,732 - 719,66 569 569,669,074 - - - - 17,332,974 15,145,334 - 2,187,66 569,669,074 - 121,893,1 572,59,869,074 - - - - </td <td></td> <td>-</td> <td></td> <td></td> <td></td> <td></td> <td></td> <td></td> <td>-</td> <td></td> <td></td> <td></td> <td></td> <td></td> <td></td>		-							-						
165 Charitable Gaming - - 2,212,301 1,494,238 - - - - 2,212,301 1,494,238 - 718,0 93,737,824 89,827,870 144,894,689 138,936,697 - - - - - 238,632,513 228,764,567 - 98,67,97 Roads, Department of - - - - - 5,373,348 4,653,732 - 719,6 505 Public Transit Aid - - 5,373,348 4,653,732 - 719,6 568 Highway Administration - - 17,332,974 15,145,334 - 2121,893,1 569 Construction - 681,762,222 559,869,074 - - - - 681,762,222 559,869,074 121,893,1 572 Service and Support - - - - - 40,762,453 31,732,942 9,029,5		-	-						-	-					
93,737,824 89,827,870 144,894,689 138,936,697 - - - - - 238,632,513 228,764,567 - 9,867,9 Roads, Department of 305 Public Transit Aid - - 5,373,348 4,653,732 - 719,6 568 Highway Administration - 17,332,974 15,145,334 - 218,764,567 - 719,6 569 Construction - 17,332,974 15,145,334 - - - - 17,332,974 15,145,334 - 218,631,732 - 121,893,1 572 Service and Support - 40,762,453 31,732,942 - - - - 40,762,453 31,732,942 - 9,029,5		-	-						-	-					718,06
305 Public Transit Aid - - 5,373,348 4,653,732 - 719,6 568 Highway Administration - - 17,332,974 15,145,334 - - - - - 17,332,974 15,145,334 - 2,187,6 569 Construction - - 681,762,222 559,869,074 - - - - 681,762,222 559,869,074 - 121,893,1 572 Service and Support - - 40,762,453 31,732,942 - 9,029,5	, , , , , , , , , , , , , , , , , , ,	93,737,824	89,827,870					-		-	- 2			-	9,867,94
305 Public Transit Aid - - 5,373,348 4,653,732 - 719,6 568 Highway Administration - - 17,332,974 15,145,334 - - - - - 17,332,974 15,145,334 - 2,187,6 569 Construction - - 681,762,222 559,869,074 - - - - 681,762,222 559,869,074 - 121,893,1 572 Service and Support - - 40,762,453 31,732,942 - 9,029,5															
568 Highway Administration - - 17,332,974 15,145,334 - 2,187,6 569 Construction - 681,762,222 559,869,074 - - - - 681,762,222 559,869,074 - 121,893,1 572 Service and Support - 40,762,453 31,732,942 - - - 40,762,453 31,732,942 - 90,029,5				5 070 0 10	4 050 700							5 070 040	4 050		
569 Construction - - 681,762,222 559,869,074 - 121,893,1 572 Service and Support - - 40,762,453 31,732,942 - - - 40,762,453 31,732,942 - 9,029,5		-	-			-	-	-	-	-	-			-	
572 Service and Support 40,762,453 31,732,942 40,762,453 31,732,942 - 9,029,5		-	-			-	-	-	-	-				-	
		-	-				-	-	-					-	
574 Highway Maintenance - 168,271,492 150,394,371 168,271,492 150,394,371 - 17,877,1		-	-			-	-	-	-	-				-	
	574 Highway Maintenance	-	-	168,271,492	150,394,371		-	-	-	-	- 1	68,271,492	150,394,371	-	17,877,12

AGENCY/PROGRAM	<u>GENERA</u> BUDGET	L ACTUAL	<u>CASH</u> BUDGET AG	CTUAL	CONSTRUCTION BUDGET ACTUAL	<u>FEDERAI</u> BUDGET	ACTUAL	REVOLV	NG ACTUAL	<u>TOTAL</u> BUDGET AG	CTUAL	CERTIFIED ENCUMBRANCES	UNDER (OVER BUDGET
901 Facility Improvements	<u> </u>		5,009,588	520,601	<u> </u>	<u> </u>	<u> </u>	<u> </u>	-	5,009,588	520,601		4,488,9
	<u> </u>	-	918,512,077	762,316,054	<u> </u>	<u> </u>	<u> </u>	<u> </u>	-	918,512,077	762,316,054		156,196,0
Secretary of State													
009 Salary - Secretary of State	113,944	113,731	-	-			-	-	-	113,944	113,731		. 2
022 Departmental Administration	234,790	174,291	336,823	129,225			-	-	-	571,613	303,516		268,0
045 Election Adminstration	390,000	350,286	1,300,539	1,077,268		- 98,300	10,835	-	-	1,788,839	1,438,389		- 350,4
051 Enforce Standards / Corporation			703,606	598,136			· · ·	-	-	703,606	598,136		105,4
053 Enforce Standards / Collection Ag	-	-	166,287	72,528			-	-	-	166,287	72,528		93,7
086 Enforce Standards / Recds Mngt	143,629	139,312	2,532,748	2,468,153			-	1,110,335	767,848	3,786,712	3,375,313		411,3
089 Commercial Code Central Filing	-	-	1,296,000	920,522			-	-	-	1,296,000	920,522		375,4
	882,363	777,620	6,336,003	5,265,832		- 98,300	10,835	1,110,335	767,848	8,427,001	6,822,135		1,604,8
State Colleges													
048 Office of the Secretary	1,858,870	1,600,750	962,249	494,224	-		-	-	-	2,821,119	2,094,974		726,1
801 Instruction - Chadron	7,923,583	7,923,583	2,425,978	1,808,297	-		-	-	-	10,349,561	9,731,880		- 617,6
802 Organized Research - Chadron	-	-	23,876	12,150	-	- 26,000	16,301	-	-	49,876	28,451		- 21,4
803 Public Service - Chadron	99,999	99,999	454,518	439,929	-	- 46,000	35,066	-	-	600,517	574,994		- 25,5
804 Academic Support - Chadron	2,542,881	2,542,881	2,051,326	2,008,447			-	-	-	4,594,207	4,551,328		42,8
805 Student Services - Chadron	1,988,232	1,988,232	1,390,065	1,246,018	-	- 500,000	479,142	-	-	3,878,297	3,713,392		- 164,9
806 Administration - Chadron	2,589,911	2,589,911	3,079,643	2,747,330	-	- 1,000	-	-	-	5,670,554	5,337,241		- 333,3
807 Plant Oper / Maint - Chadron	1,109,793	1,109,793	1,812,280	1,769,093	-		-	-	-	2,922,073	2,878,886		43,1
808 Tuition Remission - Chadron	-	-	602,105	317,096	-	- 13,966,798	13,962,177	-	-	14,568,903	14,279,273		- 289,6
809 Independent Operations - Chadron	-	-	-	-	-		-	2,879,937	2,595,949	2,879,937	2,595,949		- 283,9
821 Instruction - Peru	3,962,423	3,836,327	2,674,956	2,378,170	-		-	-	-	6,637,379	6,214,497		422,8
822 Organized Research - Peru	-	-	-	-		- 322,225	176,293	-	-	322,225	176,293		145,9
823 Public Service - Peru	-	-	17,738	7,040			-	-	-	17,738	7,040		- 10,6
824 Academic Support - Peru	1,212,460	1,211,204	770,659	623,321			-	-	-	1,983,119	1,834,525		148,5
825 Student Services - Peru	1,072,700	1,072,700	1,132,798	977,560		- 286,923	267,918	-	-	2,492,421	2,318,178		174,2
826 Administration - Peru	1,900,795	1,900,795	1,753,759	1,673,757	-	- 50,000	-	-	-	3,704,554	3,574,552		- 130,0
827 Plant Oper / Maint - Peru	949,925	949,829	1,189,912	1,134,312	-		-	-	-	2,139,837	2,084,141		- 55,6
828 Tuition Remission - Peru	14,904	14,904	261,200	261,200	-	- 12,373,081	11,777,284	-	-	12,649,185	12,053,388		595,7
829 Independent Operations - Peru			-	-	-			1,342,075	1,341,182	1,342,075	1,341,182		. 8
831 Instruction - Wayne	10,345,350	10,345,350	8,952,392	4,443,337	-	- 475,000	208,927	-	-	19,772,742	14,997,614		4,775,1
832 Organized Research - Wayne	· · ·	-	23,386	20,241			· -	-	-	23,386	20,241		- 3,1
833 Public Service - Wayne	-	-	226,016	87,462			-	-	-	226,016	87,462		138,5
834 Academic Support - Wayne	2,179,910	2,179,910	1,809,260	1,552,681			-	-	-	3,989,170	3,732,591		256,5
835 Student Services - Wayne	2,733,105	2,733,105	1,962,745	1,789,809		- 450,500	284,056	-	-	5,146,350	4,806,970		339,3
836 Administration - Wayne	3,314,293	3,314,293	1,988,067	1,742,785	-	- 21,000	3	-	-	5,323,360	5,057,081		- 266,2
837 Plant Oper / Maint - Wayne	1,961,760	1,961,760	2,639,215	2,379,249	-					4,600,975	4,341,009		259,9
838 Tuition Remission - Wayne			619,132	619,132	-	- 19,283,400	17,485,985	-	-	19,902,532	18,105,117		- 1,797,4
839 Independent Operations - Wayne								4,856,012	4,440,076	4,856,012	4,440,076		415,9
901 Misc Renovation - All Campuses			549,528	172,487			_	4,030,012	., .=0,070	549,828	4,440,070		- 413,3
903 System Sports Fac Projects		-	500,000	483,262			-	-	_	500,000	483,262		
908 Studio Arts - Wayne	-	-			-		-	- 140,000		140,000	+00,202		- 140,0
908 Studio Arts - Wayne 912 WSC-US Conn Library Renov	-	-	3,200,000	- 671,041	-		-	311,770	- 311,770	3,511,770	- 982,811		- 2,528,9
	1 125 000	1 125 000	3,200,000	071,041	-		-						2,328,9
919 NSC-Sys Facility Fee-LB605	1,125,000	1,125,000	-	-	-		-	1,200,000	1,200,000	2,325,000	2,325,000		
920 Facilities Fee Fund	-	-	- 1,087,487	-	-		-	281,773	14,950	281,773	14,950		- 266,8

AGENCY/PROGRAM	<u>GENERA</u> BUDGET	ACTUAL	<u>CASH</u> BUDGET AC	CTUAL	CONSTRUCT BUDGET A	TION ACTUAL	<u>FEDERAL</u> BUDGET A	ACTUAL	<u>REVOLVI</u> BUDGET A	NG ACTUAL	<u>TOTAL</u> BUDGET AC	TUAL	CERTIFIED ENCUMBRANCES	UNDER (OVER BUDGET
930 WSC-Lindahl DR Area Imprvmnts	-	-	1,500,000	-	-	-	-	-	500,000	-	2,000,000	-	-	2,000,00
933 CSC-Rangeland Center	2,216,000	2,216,000	506,262	506,086	-	-	-	-	-	-	2,722,262	2,722,086		17
935 CSC-Armstrong Renovation/Additn	-	-	1,515,050	1,515,050	6,005,144	6,005,145	-	-	1,000,000	391,189	8,520,194	7,911,384		608,81
938 PSC-Park Ave Campus Entrace	-	-	-	-	-	-	-	-	250,000	-	250,000	-	-	250,00
952 WSC-Carhart Renovation	-	-	1,048,509	641,262	-	-	-	-	-	-	1,048,509	641,262		407,24
954 WSC-Misc Renovation	-	-	-	-	-	-	-	-	325,000	120,029	325,000	120,029		204,97
955 WSC-Athletic Rield Improvement	-	-	775,895	705,344	-	-	-	-	250,000	7,085	1,025,895	712,429	-	313,46
993 PSC-Misc Renovation	-	-	-	-	-	-	-	-	50,000	-	50,000	-	-	50,00
997 PSC-Oak Bowl	-	-	-	-	5,322,656	5,322,656	-	-	700,000	-	6,022,656	5,322,656	-	700,00
	51,101,894	50,716,326	49,506,006	35,299,374	11,327,800	11,327,801	47,801,927	44,693,152	14,086,867	10,422,230	173,824,494	152,458,883		21,348,87
State Patrol, Nebraska														
189 Command and Support	17,697,181	16,161,473	2,476		-	-					17,699,657	16,161,473		1,538,18
190 Criminal Investigations	14,820,392	14,199,587	4,704,878	2,596,473		-	7,150,041	2,908,672	-		26,675,311	19,704,732		6,970,57
195 Road Operations	24,976,148	24,078,653	1,008,193	783,141	-	-	480,930	292,555	-		26,465,271	25,154,349		
205 Carrier Enforcement		2 1,01 0,000	7,661,610	6,994,702	-	-	6,217,570	2,574,030	-	-	13,879,180	9,568,732		4,310,44
325 Operational Improvements			6,986,163	520,163			0,217,070	2,014,000		_	6,986,163	520,163	_	6,466,00
575 Byrne Grants	-		2,006	320,103			554,861	320,154		_	556,867	320,154		236,71
630 State Capitol Security	- 308,140	- 153,781	2,000	-	-	-	554,801	320,134	- 1,003,593	- 898,266	1,311,733	1,052,047	-	259,68
			-	2.437.452	-	-	-	-	1,003,593	898,200			-	
850 Public Safety Comm. System	1,720,992	1,268,408	3,758,756	1 - 1 -						-	5,479,748	3,705,860		1,773,88
	59,522,853	55,861,902	24,124,082	13,331,931			14,403,402	6,095,411	1,003,593	898,266	99,053,930	76,187,510		22,866,42
State Treasurer														
012 Salary - State Treasurer	120,018	108,086	-	-	-	-	-	-	-	-	120,018	108,086	-	11,93
024 State Disbursement Unit	1,271,767	1,080,343	47,500	-	-	-	1,719,048	1,619,642	-	-	3,038,315	2,699,985	-	338,33
117 Mutual Financial Assistance	-	-	3,350,000	3,350,000	-	-	-	-	-	-	3,350,000	3,350,000	-	
503 Treasury Management	-	-	718,715	636,420	-	-	-	-	-	-	718,715	636,420		82,29
505 Educational Savings Plan	-	-	306,339	248,598	-	-	-	-	-	-	306,339	248,598		57,74
512 Unclaimed Property	-	-	730,697	705,521	-	-	-	-	-	-	730,697	705,521		25,17
659 Long-Term Care Savings Plan	184,579	23,235	-	-	-	-	-	-	-	-	184,579	23,235	-	161,34
663 Sports Arena Financing	-	-	1,617,241	1,300,580	-	-	-	-	-	-	1,617,241	1,300,580		316,66
665 Convention CTR Financing	-	-	2,580,939	2,580,939	-	-	-	-	-	-	2,580,939	2,580,939	-	
	1,576,364	1,211,664	9,351,431	8,822,058			1,719,048	1,619,642	<u> </u>	-	12,646,843	11,653,364		993,47
Supreme Court														
003 Salaries - Supreme Court Judges	1,252,647	1,206,581									1,252,647	1,206,581		46,06
004 Salaries - Appellate Court Judges	1,031,820	959,659	-	-	-	-	-	-	-	-	1,031,820	959,659	-	72,16
004 Salaries - Appenate Court Judges 005 Salaries - Retired Judges			-	-	-	-	-	-	-	-			-	246,44
•	501,615	255,173	-	-	-	-	-	-	-	-	501,615	255,173	-	
006 Salaries - Dist & Juv Judges	11,030,911	10,666,001	-	-	-	-	-	-	-	-	11,030,911	10,666,001	-	364,91
007 Salaries - County Judges	9,122,515	8,891,477	-	-	-	-		-	-	-	9,122,515	8,891,477	-	231,03
034 Court Administrator	5,988,880	5,796,539	2,498,199	2,307,352	-	-	779,062	423,123	-	-	9,266,141	8,527,014	-	739,12
040 State Law Library	415,490	352,687	-	-	-	-	-	-	-	-	415,490	352,687	-	62,80
235 Probation Contractual Service	-	-	934,125	370,922	-	-	-	-	-	-	934,125	370,922	-	563,20
396 County Court System	17,828,400	15,838,868	-	-	-	-	-	-	-	-	17,828,400	15,838,868	-	1,989,53
397 Statewide Probation	18,726,813	18,200,918	818,705	486,507	-	-	213,183	190,427	-	-	19,758,701	18,877,852	-	880,84
398 Intensive Probation	3,247,061	2,882,567	157,123	68,844	-	-	-	-		-	3,404,184	2,951,411	-	452,77
399 District Court Reporters	5,696,773	4,934,756	-	-	-	-	-	-	-		5,696,773	4,934,756	-	762,01
405 Court Of Appeals	1,367,596	1,238,712	-	-	-	-	-	-	-	-	1,367,596	1,238,712		128,88
405 Court Of Appeals														

AGENCY/PROGRAM	<u>GENER</u> BUDGET	ACTUAL	<u>CASH</u> BUDGET A	CTUAL	CONSTRUCTI BUDGET A	ION CTUAL	FEDERA BUDGET	L ACTUAL	<u>REVOLV</u> BUDGET	ING ACTUAL	<u>TOTAL</u> BUDGET AC	TUAL	CERTIFIED ENCUMBRANCES	UNDER (OVER BUDGET
435 Community Corrections	42,055,843	35,861,202	5,374,146	4,189,733	-	-	-	-	-	-	47,429,989	40,050,935	-	7,379,0
570 Computer Automation	-		4,950,065	4,752,286		-	427,621	1,154	-	-	5,377,686	4,753,440		624,24
	120,607,185	108,933,097	14,922,578	12,175,644		<u> </u>	1,797,200	943,260		<u> </u>	137,326,963	122,052,001		15,274,96
Fax Equalization and Review Commission														
115 Operations	743,016	719,697	117,529	87,385		-	-	-	-	-	860,545	807,082		53,46
								·						<u></u>
Technical Community Colleges,														
Nebraska Coordinating Commission for														
151 Aid to Community Colleges	91,384,953	91,384,953	<u> </u>	<u> </u>	<u> </u>	<u> </u>		<u> </u>	<u> </u>	<u> </u>	91,384,953	91,384,953		<u></u>
Fourism Commission, Nebraska														
577 Status of Women	651,643	387,673	4,587,287	3,875,235		-	<u> </u>	<u> </u>	-	<u> </u>	5,238,930	4,262,908		976,02
University of Nebraska 711 State General Fund - UNL	164,017,072	161,767,072	174,322,240	162,994,080					43,737,235	41,589,188	382,076,547	366,350,340		15,726,20
713 NTCA State General Fund - UNL	2,698,962	2,698,962	1,507,748	1,424,120					410,331	368,455	4,617,041	4,491,537		125,50
715 Institute of Ag & Nat Res - UNL				13,291,604	-	-	- 11,037,657	- 				136,369,159	-	17,950,82
-	91,685,613	91,685,613	17,466,956	13,291,604	-	-		6,201,594	34,129,755	25,190,348	154,319,981			
716 Federal Credit - UNL	-	-	-	-	-	-	170,453,949	143,986,427	-	-	170,453,949	143,986,427		26,467,52
717 Federal Grant Contracts - UNL	-	-	-	-	-	-	82,642,107	68,925,744	-	-	82,642,107	68,925,744	-	13,716,30
719 Auxiliary - UNL	-	-	-	-	-	-	-	-	339,441,035	281,633,868	339,441,035	281,633,868	-	57,807,10
731 State General Fund - UNMC	143,524,071	141,914,071	114,971,531	86,298,034	-	-	-	-	7,013,600	5,712,389	265,509,202	233,924,494	-	31,584,70
736 Federal Credit - UNMC	-	-	-	-	-	-	130,400,000	111,563,810	-	-	130,400,000	111,563,810	-	18,836,19
737 Federal Grant Contracts - UNMC	-	-	-	-	-	-	14,568,891	7,603,601	-	-	14,568,891	7,603,601	-	6,965,29
739 Auxiliary - UNMC	-	-	-	-	-	-	-	-	123,810,098	80,780,094	123,810,098	80,780,094	-	43,030,00
751 State General Fund - UNK	37,119,688	37,099,688	42,692,298	25,451,240	-	-	-	-	8,079,961	6,990,700	87,891,947	69,541,628	-	18,350,3
756 Federal Credit - UNK	-	-	-	-	-	-	45,705,049	36,558,327	-	-	45,705,049	36,558,327	-	9,146,72
757 Federal Grant Contracts - UNK	-	-	-	-	-	-	354,523	332,531	-	-	354,523	332,531		21,99
759 Auxiliary - UNK	-	-	-	-	-	-	-	-	16,825,956	12,602,335	16,825,956	12,602,335	-	4,223,62
781 State General Fund - UNCA	32,028,213	31,028,213	12,306,959	760,415	-	-	-	-	3,052,316	2,299,844	47,387,488	34,088,472		13,299,01
787 Federal Grant Contracts - UNCA	-	-	-	-	-	-	3,000,000	2,173,947	-	-	3,000,000	2,173,947		826,05
789 Auxiliary - UNCA	-	-	-	-	-	-	-	-	500,000	44,603	500,000	44,603		455,39
791 State General Fund - UNO	61,892,496	60,792,496	78,640,920	71,258,180	-	-	-	-	19,769,100	19,445,911	160,302,516	151,496,587		8,805,92
796 Federal Credit - UNO	-	-	-	-	-	-	90,486,471	76,495,407	-	-	90,486,471	76,495,407		13,991,00
797 Federal Grant Contracts - UNO	-	-	-	-	-	-	10,952,950	7,796,357	-	-	10,952,950	7,796,357	-	3,156,59
799 Auxiliary - UNO	-	-	-	-	-	-	-	-	48,501,564	31,591,599	48,501,564	31,591,599		16,909,96
906 System Facility Fee - UNL	-	-	5,200,000	-	-	-	-	-	-	-	5,200,000	-	-	5,200,00
907 UNL Physical Sci Bldg-LB605	-	-	7,553,000	795,589	-	-	1,491	-	400,000	-	7,954,491	795,589	-	7,158,90
909 UNL-Animal Research Facility	-	-	2,612,161	807,807	-	-	-	-	-	-	2,612,161	807,807		1,804,3
915 Field Lab Development - UNL	-	-	-	-	457,034	-	-	-	-	-	457,034	-		457,03
917 UNL Campus Recreation	-	-	-	-	-	-	-	-	178,504	157,102	178,504	157,102		21,40
918 Miscellaneous Renovation - UNL	-	-	26,096,627	6,827,567	-	-	-	-	14,143,934	6,485,524	40,240,561	13,313,091		26,927,4
919 UNL-City Hazard Material	-	-	2,350,766	2,337,159	-	-	-	-	2,405,000	732,852	4,755,766	3,070,011		1,685,75
920 NU-SYS Facility Fee-LB605	11,000,000	11,000,000	11,000,000	11,000,000	-	-	-	-	-	-	22,000,000	22,000,000	-	
921 UNL-Innocvation Campus	-		-		22,767,283	8,716,472	-	-	-	-	22,767,283	8,716,472		
924 Plant Facility	-	-	78,749	78,749	-	-	-	-	-	-	78,749	78,749	-	
930 NCTA-Education Center	820,000	820,000	-	-	-	-	-	-	137,447	137,443	957,447	957,443	-	
934 UNL-Whittier School Renov	-	-	3,903,360	3,413,082	-	-	-	-	-	-	3,903,360	3,413,082		490,2
936 UNL- Antelope Valley	-	-	3,053,000	207,632	-	-	-	-	5,500,000	-	8,553,000	207,632		8,345,36

AGENCY/PROGRAM	<u>gener</u> Budget	ACTUAL	<u>CASH</u> BUDGET A		CONSTRU BUDGET	ACTUAL	FEDER BUDGET	AL ACTUAL	<u>REVOL</u> BUDGET	<u>VING</u> ACTUAL	TOTAL BUDGET		CERTIFIED ENCUMBRANCES	UNDER (OVER) BUDGET
937 Agriculture Research Land - UNL					176,098				-		176,098			- 176,098
939 UNL-Vet Diagnostic Center	5,101,000	-	4,150,000	382,450		-	-	-	-	-	9,251,000	382,450		
941 UNMC-Cen Util Plant Elec Upgrade	-	-	77,583	3,893	-	-	-	-	689,950	689,950	767,533			73,69
943 Misc Renovation - UNMC	-	-	5,700,484	5,204,199	-		11,102	-	10,618,019	839,198	16,329,605			10,286,200
944 Athletic Facility Impr - UNL	-	-	-	-	-		-	-	6,652,875	1,766,692	6,652,875	1,766,692		4,886,18
948 UNMC -CTR Health science	-	-	302,697		-		-	-	-	-	302,697	-		302,69
950 UNMC-Cancer Research Tower	-	-	· -	-	50,000,000	-	-	-	-	-	50,000,000	-		50,000,00
952 UNMC-Cup Elect Upg Norm Dist	-	-	100,452	-			-	-	-	-	100,452	-		100,45
954 Misc Renovation - UNK			3,980,981	105,736	-			-	-		3,980,981	105,736		3,875,24
956 UNL-Food Industries-139&138	-		8,125,000	65,016	-	-		-	-	-	8,125,000	65,016		8,059,98
957 UNMC-Install Chillers 1&2	-		-	-	-	-		-	100,000	100,000	100,000	100,000		
963 UNL- LIB Deposit-Retrieval	-	-	257,648	257,645	-	-	-	-	-	-	257,648	257,645		
971 UNL-Quilt Center	-	-	1,750,000	1,341	15,000,000		-	-	-	-	16,750,000	1,341		16,748,65
974 UNMC-New Chiller Install	-	-	-	-	-	-	-	-	2,400,000	-	2,400,000	-		2,400,00
976 UNMC-Lincoln Nursing College	1,515,594	-	-	-	-		-	-	-	-	1,515,594	-		1,515,59
990 Energy Projects - UNO	-	-	6,882,295	974,771	-		-	-	-	-	6,882,295	974,771		5,907,52
994 Misc Renovation - UNO	-	-	3,718,526	1,774,323	-		-	-	3,540,870	607,162	7,259,396	2,381,485		4,877,91
995 UNL - Behlen Collaboratory Renov	-	-	252,420	168,562	-		170,866	170,866	-	-	423,286	339,428		83,85
997 UNL- NE Virology Center			1,362,374	498,738		<u> </u>	3,682,176	3,682,176			5,044,550	4,180,914		863,63
	551,402,709	538,806,115	540,416,775	396,381,932	88,400,415	8,716,472	563,467,232	465,490,787	692,037,550	519,765,257	2,435,724,681	1,929,160,563		483,644,75
Veterans' Affairs, Department of														
036 Departmental Administration	1,149,916	880,764	-	-	-		-	-	-	-	1,149,916	880,764		269,152
037 Veteran Cemetary System	397,810	244,927	25,000	25,000	-		-	-	-	-	422,810	269,927		152,883
937 Alliance Vets Cemetery Const.		-			151,450		569,021	-			720,471	-		720,47
	1,547,726	1,125,691	25,000	25,000	151,450		569,021				2,293,197	1,150,691		1,142,506
Wheat Development, Utilization, and														
Marketing Board, Nebraska														
381 Nebraska Wheat Board			1,719,512	1,088,540		<u> </u>			<u> </u>	<u> </u>	1,719,512	1,088,540		630,972
Workers' Compensation Court, Nebraska														
526 Judges' Salaries	-		1,156,909	1,127,918	-			-	-	-	1,156,909	1,127,918		- 28,99
530 Workman's Compensation Admin	-	-	4,608,307	4,130,150		-	45,610	41,340	-	-	4,653,917	4,171,490		482,42
635 Acting Judges' Salaries	-	-	55,267	-		-	-	-	-	-	55,267	-		55,26
	-		5,820,483	5,258,068			45,610	41,340			5,866,093	5,299,408		566,68
	1 000 005 005	0 704 400 677	0 400 000 077		450 504 150		0.040.454	0.504.000.005	000 075 55 1	707 455 675	44 000 550 55	0.000 504 100		0.000.000
TOTAL STATE	4,098,665,207	3,791,438,877	2,466,933,055	1,876,892,582	156,534,470	22,038,169	3,348,151,575	2,561,999,206	968,275,564	737,155,652	11,038,559,871	8,989,524,486		2,023,968,746

AGENCY	2010	2011	2012	2013	2014
Abstracters, Board of Examiners					
Personal Services	\$ 24,017 \$	24,617 \$	24,637 \$	26,026 \$	25,83
Operating Expenses	10,144	13,889	14,123	15,152	11,10
Travel	7,347	8,261	7,100	6,139	5,934
Capital Outlay		224	428	3,921	58
	41,538	46,991	46,288	51,238	43,45
Accountability and Disclosure					
Commission, Nebraska					
Personal Services	500,406	497,579	478,411	490,990	488,56
Operating Expenses	31,315	31,051	43,598	43,765	40,69
Travel	4,186	4,531	7,547	4,918	5,82
	535,907	533,161	529,556	539,673	535,07
Administrative Services					
Personal Services	41,223,606	39,970,655	40,488,747	39,101,963	39,795,07
Operating Expenses	312,923,969	326,096,646	343,805,726	324,238,146	341,983,86
Travel	155,781	199,133	270,092	234,296	273,10
Capital Outlay	26,425,125	21,756,101	25,069,180	13,481,033	14,618,14
Government Aid	2,732,582	5,647,747	4,997,528	3,682,726	2,851,60
	383,461,063	393,670,282	414,631,273	380,738,164	399,521,79
Aeronautics, Department of					
Personal Services	1,838,283	1,675,147	1,630,796	1,493,816	1,525,48
Operating Expenses	1,115,466	1,198,272	757,555	980,197	749,51
Travel	97,712	83,609	85,506	75,425	69,91
Capital Outlay	15,311	-	4,500	71,143	3,540,02
Government Aid	<u> </u>	<u>23,244,879</u> 26,201,907	<u>22,552,620</u> 25,030,977	<u>13,489,592</u> 16,110,173	<u>15,180,86</u> 21,065,79
	22,100,447	20,201,307	23,030,377	10,110,175	21,000,70
Agriculture, Department of Personal Services	10,176,204	9,647,849	9,549,731	9,167,959	9,657,00
Operating Expenses	4,340,660	4,739,300	5,418,096	5,181,481	5,761,65
Travel	836,395	649,846	719,995	702,669	814,42
Capital Outlay	417,817	251,308	313,722	418,222	480,70
Government Aid	969,073	386,003	425,004	339,934	280,47
	19,256,395	17,077,584	17,549,393	16,740,149	16,994,25
Agriculture, State Board of					
Government Aid	22,823,737	11,314,556	3,450,499	3,853,458	3,970,21
Coveninient/lid		11,014,000	0,400,400	0,000,400	0,070,21
Arts Council, Nebraska	007.040	604 670	E07 007	E00.007	500.00
Personal Services	607,046	604,672	597,967	590,997	598,62
Operating Expenses	154,444	174,001	126,487	112,685	132,72
Travel	14,977	15,722	13,269	14,191	14,05
Capital Outlay Government Aid	1,459	6,932 2 783 135	278 1 753 455	234	1 020 50
Government Alu	1,976,651	2,783,135	1,753,455	2,368,553	1,930,50
	2,754,577	3,584,462	2,491,456	3,086,660	2,675,91

AGENCY	2010	2011	2012	2013	2014
Attorney General					
Personal Services	7,175,747	6,948,338	7,249,408	7,288,092	7,891,495
Operating Expenses	2,105,240	2,246,452	2,225,973	2,344,120	1,661,616
Travel	290,692	302,157	254,775	393,096	318,563
Capital Outlay	24,193	48,037	51,093	40,868	32,772
Government Aid	-	47,000	100,000	135,050	48,500
	9,595,872	9,591,984	9,881,249	10,201,226	9,952,946
Auditor of Public Accounts					
Personal Services	3,242,536	3,088,566	3,205,533	3,269,026	3,274,674
Operating Expenses	154,534	171,114	160,741	176,852	187,514
Travel	41,647	41,814	56,657	51,096	47,922
Capital Outlay	-	11,004	13,937	16,652	8,898
	3,438,717	3,312,498	3,436,868	3,513,626	3,519,008
Banking and Finance, Department of					
Personal Services	4,989,480	4,862,316	4,668,295	4,725,438	5,081,619
Operating Expenses	802,978	947,795	943,202	1,332,126	1,474,518
Travel	229,193	241,318	247,550	275,431	290,250
Capital Outlay	1,675	2,000	149,936	68,573	17,184
	6,023,326	6,053,429	6,008,983	6,401,568	6,863,571
Barber Examiners, Board of					
Personal Services	110,440	107,537	106,566	107,400	129,271
Operating Expenses	11,558	16,151	12,163	15,824	17,045
Travel	3,872	5,874	5,182	4,597	4,314
Capital Outlay					1,062
	125,870	129,562	123,911	127,821	151,692
Blind and Visually Impaired, Commission for					
Personal Services	2,881,021	2,786,998	2,682,957	2,597,086	2,685,182
Operating Expenses	741,984	841,172	842,640	966,177	1,149,091
Travel	172,158	201,624	205,890	138,265	233,946
Capital Outlay	43,750	101,662	29,277	172,334	62,840
Government Aid	939,160	896,057	788,663	930,239	1,080,137
	4,778,073	4,827,513	4,549,427	4,804,101	5,211,196
Brand Committee, Nebraska					
Personal Services	3,343,993	3,298,846	3,362,214	3,308,604	3,410,701
Operating Expenses	126,561	197,517	138,044	166,061	149,779
Travel	516,749	493,277	520,433	519,456	468,093
Capital Outlay		43,037		46,689	30,064

AGENCY	2010	2011	2012	2013	2014
Corn Development, Utilization					
and Marketing Board, Nebraska					
Personal Services	503,101	467,265	492,594	504,631	523,991
Operating Expenses	2,938,178	3,054,329	3,060,165	3,759,890	5,915,292
Travel	125,273	153,263	176,764	135,644	176,170
Capital Outlay	2,098	-	6,809	-	-
	3,568,650	3,674,857	3,736,332	4,400,165	6,615,453
Correctional Services, Department of					
Personal Services	124,055,199	121,829,156	121,522,086	120,171,688	128,346,655
Operating Expenses	61,797,905	66,034,380	70,659,587	71,264,540	80,213,231
Travel	814,934	728,593	696,302	750,648	869,643
Capital Outlay	1,746,662	1,994,028	2,114,477	661,324	1,117,060
Government Aid	3,812,250	3,640,210	-	-	-
	192,226,950	194,226,367	194,992,452	192,848,200	210,546,589
Criminal Justice, Commission on					
Law Enforcement and					
Personal Services	2,809,169	2,646,592	2,578,441	2,544,164	2,752,506
Operating Expenses	7,755,381	8,813,822	4,399,660	3,112,201	2,768,695
Travel	110,584	90,118	83,334	81,601	91,224
Capital Outlay	72,534	46,177	61,181	8,722	61,108
Government Aid	9,074,745	10,893,581	11,428,891	10,276,121	8,384,532
	19,822,413	22,490,290	18,551,507	16,022,809	14,058,065
Dairy Industry Development Board					
Operating Expenses	1,178,658	1,161,236	1,258,171	1,168,394	1,149,187
Travel	1,526	1,794	400	393	587
	1,180,184	1,163,030	1,258,571	1,168,787	1,149,774
Deaf/Hard of Hearing, Commission for the					
Personal Services	674,063	553,982	571,379	522,986	554,981
Operating Expenses	137,011	209,467	229,420	184,887	250,308
Travel	16,401	21,489	35,662	32,751	30,439
Capital Outlay	-	1,541	-	5,685	2,567
Government Aid	-	-	-	-	21,682
	827,475	786,479	836,481	746,309	859,977
Dry Bean Commission					
Personal Services	40,256	40,400	38,871	40,351	40,736
Operating Expenses	222,745	275,675	248,788	234,721	275,834
Travel	20,793	30,773	21,768	23,046	22,556
	283,794	346,848	309,427	298,118	339,126
	203,194	540,040	JU9,4Z1	290,110	JJ9,120

Operating Expenses 5,315,314 4,970,143 4,436,013 1,412,444 1,5 Travel 454,313 383,422 448,578 349,894 3 Government Aid 33,795,719 50,815,018 38,971,371 37,435,155 342, Education, State Department of Personal Services 0,37,90,205 33,625,547 32,990,806 31,290,973 32,88 Operating Expenses 22,773,302 23,322,886 24,193,639 23,82 366 1,724,653 1,724,657 1,724,657 1,724,657 1,724,657 1,724,657 1,724,657 1,724,657 1,724,657 1,724,657 1,748,657 1,724,657<	AGENCY	2010	2011	2012	2013	2014
Personal Services 5,163,450 4,832,104 4,886,013 1,412,444 1,5 Travel 444,313 383,422 448,578 349,884 3 Capital Outlay - - 15,747 - - 15,747 Government Aid 33,75719 50,815,018 33,8271,371 37,745,153 34,22 44,228,796 61,000,687 48,954,461 43,205,659 40,3 Education, State Department of - - - 15,747 32,900,806 31,290,973 32,8 77,302 23,322,886 23,602,966 24,193,633 23,65 17,20,973 32,8 77,302 23,322,886 23,602,966 31,290,973 32,8 77,302 23,322,886 23,602,968 24,193,633 1,422,999,709 1,446,456 17,74,667 17,74,667 17,74,667 1,724,667 1,72,779 1,439,876,331 1,422,999,709 1,446,35 1,52,57 1,439,876,331 1,422,999,709 1,446,43 1,52,57 1,439,876,331 1,422,999,709 1,446,43 2,163,880 2,184,909 <td< td=""><td>Economic Development, Department of (1)</td><td></td><td></td><td></td><td></td><td></td></td<>	Economic Development, Department of (1)					
Operating Expenses 5,315,314 4,970,143 4,836,013 1,412,444 1,5 Tarel 454,313 333,422 448,578 349,884 3 Government Aid 33,795,719 50,815,018 38,971,371 37,435,135 342,2 Education, State Department of Personal Services 0,21,773,002 23,322,866 23,009,966 31,290,973 32,86 Operating Expenses 22,773,002 23,322,866 23,009,968 24,193,639 23,62 Government Aid 1,445,505,242 1,539,507,237 1,439,878,391 1,422,999,709 1,454,3 Government Aid 1,446,505,242 1,539,507,237 1,439,878,391 1,429,999,709 1,454,3 Educational Lands and Funds, Board of Personal Services 2,128,816 2,163,880 2,184,909 2,044,038 2,00 Operating Expenses 8,955,212 9,624,527 10,128,778 11,381,151 11,6 Capital Outlay 65,757 63,098 33,838 126,215 33,225,22 11,184,066 11,882,060 12,375,801 <		5 163 450	4 832 104	4 698 499	3 992 439	4,124,489
Travel 454,313 383,422 448,578 349,894 3 Capital Outlay - - 15,747 - - 15,747 Government Aid 33,795,719 50,815,018 38,971,371 37,435,135 34,2 Education, State Department of -					, ,	1,551,030
Capital Outlay - - 15,747 Government Aid 33,795,719 50,815,018 38,971,371 37,435,135 34,22 Education, State Department of Personal Services 23,792,205 33,625,547 32,909,806 31,290,973 32,82 Operating Expenses 22,773,302 23,322,886 23,602,986 24,193,639 22,55 1,774,657 1,77 Capital Outlay 1,644,881 1,675,014 1,750,236 1,724,657 1,77 Capital Outlay 1,60,685 160,070 181,890 91,868 1 Government Aid 1,446,505,242 1,539,597,237 1,439,878,391 1,422,999,709 1,454,3 Educational Lands and Funds, Board of Personal Services 2,128,816 2,163,880 2,184,909 2,044,038 2,00 Operating Expenses 8,955,271 9,624,657 10,128,779 11,383,151 11.16 Capital Outlay 65,757 63,098 33,838 126,215						395,837
Government Àid 33,795,719 50,815,018 38,971,371 37,435,135 34,22 Education, State Department of Personal Services 33,799,205 33,625,547 32,990,806 31,290,973 32,80 Capital Outlay 1,941,981 1,675,014 1,724,657 1,72 1,724,657 1,72 Capital Outlay 160,685 150,970 181,690 91,868 - 1,442,299,709 1,454,3 Educational Lands and Funds, Board of 1,446,505,242 1,539,597,237 1,439,878,391 1,422,999,709 1,454,3 Coperating Expenses 2,128,816 2,163,880 2,184,909 2,044,038 2,00 Operating Expenses 8,955,212 9,624,527 10,128,779 11,333,151 11,16 Travel 34,281 30,575 28,175 26,140 13,379,544 13,77 Capital Outlay 65,757 63,098 33,838 126,215 13,77 Capital Outlay 1,164,066 11,182,080 12,375,801 13,579,544 13,77 Capital Outlay 1,864,258		-	-	-		
44,728,796 61,000,667 48,954,461 43,205,659 40,3 Education, State Department of Personal Services 33,799,205 33,625,547 32,990,806 31,290,973 32,8 Operating Expenses 22,773,302 23,322,886 23,602,968 24,193,639 23,55 Capital Outlay 1,941,981 1,675,014 1,750,236 1,724,657 1,77 Capital Outlay 160,685 150,970 181,690 91,868 1 Government Aid 1,446,505,242 1,539,597,237 1,439,878,391 1,422,999,709 1,454,3 Educational Lands and Funds, Board of Personal Services 2,128,816 2,163,880 2,184,909 2,044,038 2,00 Operating Expenses 8,955,212 9,624,527 10,128,779 11,383,151 11,6 Travel 34,281 30,575 28,175 26,140 32,20 Capital Outlay 65,757 63,098 3,338 128,215 33,383 126,215 33,375 226,140 33,375 226,140 33,375 26,140		33,795,719	50,815,018	38,971,371		34,257,897
Personal Services 33,799,205 33,625,547 32,900,806 31,200,973 32,8 Operating Expenses 22,773,302 23,322,886 23,602,968 24,193,639 23,5 Travel 1,941,981 1,675,014 1,750,236 1,724,4657 1,7,7 Capital Outlay 160,685 150,970 181,690 91,868 - Government Aid 1,446,505,242 1,539,371,654 1,498,404,091 1,480,300,846 1,512,5 Educational Lands and Funds, Board of Personal Services 2,128,816 2,163,880 2,148,909 2,044,038 2,00 Operating Expenses 8,955,212 9,624,527 10,128,779 11,383,151 11,65 Capital Outlay 65,757 63,098 33,838 126,215 Educational Telecommunications Commission, Nebraska Personal Services 9,711,767 4,350,209 4,188,340 4,00 Operating Expenses 9,711,767 4,999,734 5,148,890 4,906,830 5,1 Travel 15,675 174,295 167,87		44,728,796		· · · _		40,329,253
Personal Services 33,799,205 33,625,547 32,900,806 31,200,973 32,8 Operating Expenses 22,773,302 23,322,886 23,602,968 24,193,639 23,5 Travel 1,941,981 1,675,014 1,750,236 1,724,4657 1,7,7 Capital Outlay 160,685 150,970 181,690 91,868 - Government Aid 1,446,505,242 1,539,371,654 1,498,404,091 1,480,300,846 1,512,5 Educational Lands and Funds, Board of Personal Services 2,128,816 2,163,880 2,148,909 2,044,038 2,00 Operating Expenses 8,955,212 9,624,527 10,128,779 11,383,151 11,65 Capital Outlay 65,757 63,098 33,838 126,215 Educational Telecommunications Commission, Nebraska Personal Services 9,711,767 4,350,209 4,188,340 4,00 Operating Expenses 9,711,767 4,999,734 5,148,890 4,906,830 5,1 Travel 15,675 174,295 167,87	Education State Department of					
Operating Expenses 22,773,302 23,322,886 23,602,968 24,193,639 23,5 Travel 1,941,981 1,675,014 1,750,236 1,724,657 1,7 Capital Outlay 160,685 150,970 181,690 91,868 5 Government Aid 1,446,505,242 1,539,597,237 1,439,878,391 1,422,999,709 1,454,33 Educational Lands and Funds, Board of Personal Services 2,128,816 2,163,880 2,184,909 2,044,038 2,0 Operating Expenses 8,955,212 9,624,527 10,128,779 11,383,151 11,6 Travel 34,281 30,575 28,175 26,140 31,27 Capital Outlay 66,757 63,098 33,838 126,215 31,379,544 Educational Telecommunications Commission, Nebraska Personal Services 9,711,767 4,999,734 5,148,890 4,00 Operating Expenses 9,711,767 4,999,734 5,148,890 4,00 22,0672 22,0672 22,0672 22,0672 22,0672 22,0672 <	•	33 700 205	33 625 547	32 990 806	31 290 973	32,897,596
Travel 1,941,981 1,675,014 1,750,236 1,724,657 1,7 Capital Outlay 160,685 150,970 181,690 91,868 1 Government Aid 1,446,505,242 1,539,597,237 1,439,878,391 1,422,999,709 1,454,3 Educational Lands and Funds, Board of Personal Services 2,128,816 2,163,880 2,184,909 2,044,038 2,00 Operating Expenses 8,955,212 9,624,527 10,128,779 11,383,151 11,6 Travel 34,281 30,575 28,175 26,140 34,281 30,575 28,175 26,140 34,281 13,579,544 13,77 Capital Outlay 65,757 63,098 33,838 126,215 33,573 34,281 30,575 26,400 33,593 12,375,801 13,579,544 13,77 Capital Outlay 65,757 74,295 167,870 148,602 2,22 2,22 2,22 2,24,224 4,40,40,92 2,22 2,23 2,24 3,22 2,23 2,210,672 2,210,672 <td></td> <td></td> <td></td> <td></td> <td></td> <td>23,513,982</td>						23,513,982
Capital Outlay 160,685 150,970 181,690 91,868 Government Aid 1,446,605,242 1,539,597,237 1,439,878,391 1,422,999,709 1,454,3 Educational Lands and Funds, Board of Personal Services 2,128,816 2,163,880 2,184,909 2,044,038 2,00 Operating Expenses 8,955,212 9,624,527 10,128,779 11,333,151 11,6 Capital Outlay 65,757 63,098 33,838 126,215 13,77,544 13,77 Educational Telecommunications 65,757 63,099 734 5,148,890 4,006,830 5,11 Capital Outlay 1,56,675 174,295 167,870 186,092 2 Capital Outlay 1,446,258 8,58,466 1,491,651 614,164 7 Government Aid 210,672 210,672 210,672 2 2 2 2 2 2 1 1,164,356 17,187 1,484,439 1,117,784 1,11 1 1 1 1 1 1 1 1						1,733,716
Government Aid 1,446,505,242 1,539,597,237 1,439,878,391 1,422,999,709 1,454,3 Educational Lands and Funds, Board of Personal Services 2,128,816 2,163,800 2,184,909 2,044,038 2,00 Operating Expenses 8,955,212 9,624,527 10,128,779 11,383,151 11,66 Capital Outlay 65,757 63,098 33,838 126,215 11,184,066 11,882,080 12,375,801 13,579,544 13,77 Educational Telecommunications Commission, Nebraska 99,711,767 4,999,734 5,148,890 4,906,830 5,11 Travel 155,675 174,295 16,7870 186,092 2 2 204,164 77 Government Aid 210,672 210,672 210,672 210,672 2 2 16,905,315 10,524,888 11,369,292 10,109,098 10,22 Capital Outlay 1,846,258 858,466 1,491,651 614,164 77 2 16,905,315 10,524,888 11,369,292 10,109,098 10,22 16,905,315 10,524						53,279
Line Line <thline< th=""> Line Line <thl< td=""><td>. ,</td><td></td><td></td><td></td><td></td><td>1,454,302,393</td></thl<></thline<>	. ,					1,454,302,393
Personal Services 2,128,816 2,183,880 2,184,909 2,044,038 2,00 Operating Expenses 8,955,212 9,624,527 10,128,779 11,383,151 11,67 Travel 34,281 30,575 28,175 26,140 26,757 63,098 33,838 126,215 26,140 26,757 63,098 33,838 126,215 26,140 27,875,801 13,579,544 13,77 Educational Telecommunications 11,184,066 11,882,080 12,375,801 13,579,544 13,77 Educational Telecommunications 0 20,9734 5,148,890 4,906,830 5,11 Travel 155,675 174,295 167,870 186,092 2 2 10,672 210,672 210,672 210,672 210,672 210,672 2 210,672 210,672 210,672 210,672 210,672 2 210,672 2 210,672 210,672 210,672 210,672 210,672 210,672 210,672 210,672 210,672 210,672 210,672 210,672 </td <td></td> <td></td> <td></td> <td></td> <td></td> <td>1,512,500,966</td>						1,512,500,966
Personal Services 2,128,816 2,183,880 2,184,909 2,044,038 2,00 Operating Expenses 8,955,212 9,624,527 10,128,779 11,383,151 11,67 Travel 34,281 30,575 28,175 26,140 26,757 63,098 33,838 126,215 26,140 26,757 63,098 33,838 126,215 26,140 27,875,801 13,579,544 13,77 Educational Telecommunications 11,184,066 11,882,080 12,375,801 13,579,544 13,77 Educational Telecommunications 0 20,9734 5,148,890 4,906,830 5,11 Travel 155,675 174,295 167,870 186,092 2 2 10,672 210,672 210,672 210,672 210,672 210,672 2 210,672 210,672 210,672 210,672 210,672 2 210,672 2 210,672 210,672 210,672 210,672 210,672 210,672 210,672 210,672 210,672 210,672 210,672 210,672 </td <td>Educational Lands and Europe Deceded</td> <td></td> <td></td> <td></td> <td></td> <td></td>	Educational Lands and Europe Deceded					
Operating Expenses 8,955,212 9,624,527 10,128,779 11,383,151 11,6 Travel 34,281 30,575 28,175 26,140 26,215 26,216 210,672 210,672 210,672 210,672 210,672 210,672		0 400 046	0 460 990	2 4 9 4 0 0 0	2 044 029	2 000 492
Travel 34,281 30,575 28,175 26,140 33,238 126,215 33,239 34,281,721 4,358,209 4,164 37,217 36,22 22 22 24,216 33,239 33,231 31,216,202 210,672 210,672 210,672 210,672 210,672 210,672 210,672 210,672 210,672 210,672						2,090,483 11,639,560
Capital Outlay 65,757 63,098 33,838 126,215 13,77 Educational Telecommunications Commission, Nebraska 11,184,066 11,882,080 12,375,801 13,579,544 13,77 Educational Telecommunications Commission, Nebraska Personal Services 4,980,943 4,281,721 4,350,209 4,188,340 4,00 Operating Expenses 9,711,767 4,999,734 5,148,890 4,906,830 5,11 Travel 155,675 174,295 167,870 186,092 2 Capital Outlay 1,846,258 858,466 1,491,651 614,164 7 Government Aid 210,672 210,672 210,672 2 2 16,905,315 10,524,888 11,369,292 10,109,098 10,2 Electrical Board, Nebraska Personal Services 1,184,363 1,159,624 1,148,439 1,117,784 1,11 Operating Expenses 144,378 152,327 141,912 142,698 14 Capital Outlay 3,582 5,289 575 16,112 1,496,681 1,44						30,493
Initial Services 11,184,066 11,882,080 12,375,801 13,579,544 13,77 Educational Telecommunications Commission, Nebraska Personal Services 4,980,943 4,281,721 4,350,209 4,188,340 4,00 Operating Expenses 9,711,767 4,999,734 5,148,890 4,906,830 5,11 Travel 155,675 174,295 167,870 186,092 2 Capital Outlay 1,846,258 858,466 1,491,651 614,164 7 Government Aid 210,672 210,672 210,672 2 210,672 2 10,109,098 10,2 Electrical Board, Nebraska Personal Services 1,184,363 1,159,624 1,148,439 1,117,764 1,11 Operating Expenses 144,358 171,875 143,806 195,117 1 Travel 164,378 152,327 141,912 142,698 1 Capital Outlay 3,582 5,289 575 16,112 1 Leergy Agency Personal Services 1,444,328					-	29,087
Commission, Nebraska Personal Services 4,980,943 4,281,721 4,350,209 4,188,340 4,00 Operating Expenses 9,711,767 4,999,734 5,148,890 4,906,830 5,11 Travel 155,675 174,295 167,870 186,092 2 Capital Outlay 1,846,258 858,466 1,491,651 614,164 77 Government Aid 210,672 210,672 210,672 210,672 2 2 I6,905,315 10,524,888 11,369,292 10,109,098 10,2 Electrical Board, Nebraska Personal Services 1,184,363 1,159,624 1,148,439 1,117,784 1,11 Operating Expenses 144,358 171,875 143,806 195,117 1 Travel 164,378 152,327 141,912 142,698 1 Capital Outlay 3,582 5,289 575 16,112 1 Energy Agency Personal Services 1,444,328 1,651,405 1,642,388 1,490,345 1,22	Capital Guilay					13,789,623
Personal Services 4,980,943 4,281,721 4,350,209 4,188,340 4,00 Operating Expenses 9,711,767 4,999,734 5,148,890 4,906,830 5,11 Travel 155,675 174,295 167,870 186,092 2 Capital Outlay 1,846,258 858,466 1,491,651 614,164 77 Government Aid 210,672 210,672 210,672 210,672 2 I 16,905,315 10,524,888 11,369,292 10,109,098 10,29 Electrical Board, Nebraska Personal Services 1,184,363 1,159,624 1,148,439 1,117,784 1,11 Operating Expenses 144,358 171,875 143,806 195,117 1 Travel 164,378 152,327 141,912 142,698 1 Capital Outlay 3,582 5,289 575 16,112 1 Energy Agency Personal Services 1,444,328 1,651,405 1,642,388 1,490,345 1,27 Operating Expenses <t< td=""><td>Educational Telecommunications</td><td></td><td></td><td></td><td></td><td></td></t<>	Educational Telecommunications					
Operating Expenses 9,711,767 4,999,734 5,148,890 4,906,830 5,11 Travel 155,675 174,295 167,870 186,092 2 Capital Outlay 1,846,258 858,466 1,491,651 614,164 77 Government Aid 210,672 210,672 210,672 210,672 2 2 I6,905,315 10,524,888 11,369,292 10,109,098 10,22 Electrical Board, Nebraska Personal Services 1,184,363 1,159,624 1,148,439 1,117,784 1,11 Operating Expenses 1,184,363 1,159,624 1,48,439 1,117,784 1,11 Operating Expenses 1,184,363 1,159,624 1,448,439 1,117,784 1,11 Operating Expenses 1,443,58 171,875 143,806 195,117 1 Travel 164,378 152,327 141,912 142,698 1 Capital Outlay 3,582 5,289 575 16,112 1 Energy Agency Personal Services <	Commission, Nebraska					
$\begin{array}{c ccccccccccccccccccccccccccccccccccc$	Personal Services	4,980,943	4,281,721	4,350,209	4,188,340	4,025,304
Capital Outlay 1,846,258 858,466 1,491,651 614,164 77 Government Aid 210,672 210,672 210,672 2 2 2 1	Operating Expenses	9,711,767	4,999,734	5,148,890	4,906,830	5,105,661
Government Aid 210,672 210,672 210,672 2 2 2 1 1 1 1 2 1 <		155,675	174,295	167,870		210,408
Interview Interview <thinterview< th=""> Interview <thinterview< th=""> Interview Interview</thinterview<></thinterview<>					-	701,663
Electrical Board, Nebraska Personal Services 1,184,363 1,159,624 1,148,439 1,117,784 1,11 Operating Expenses 144,358 171,875 143,806 195,117 1 Travel 164,378 152,327 141,912 142,698 1 Capital Outlay 3,582 5,289 575 16,112 1,496,681 1,489,115 1,434,732 1,471,711 1,5 Energy Agency Personal Services 1,444,328 1,651,405 1,642,388 1,490,345 1,22 Operating Expenses 433,349 1,085,521 2,737,478 1,377,702 7 Travel 33,170 38,164 41,770 29,792 5	Government Aid	210,672	210,672	210,672	210,672	210,672
Personal Services 1,184,363 1,159,624 1,148,439 1,117,784 1,11 Operating Expenses 144,358 171,875 143,806 195,117 1 Travel 164,378 152,327 141,912 142,698 1 Capital Outlay 3,582 5,289 575 16,112 1 1,496,681 1,489,115 1,434,732 1,471,711 1,55 Energy Agency 1,444,328 1,651,405 1,642,388 1,490,345 1,22 Operating Expenses 1,444,328 1,651,405 1,642,388 1,490,345 1,22 Operating Expenses 433,349 1,085,521 2,737,478 1,377,702 7 Travel 33,170 38,164 41,770 29,792 3 Capital Outlay 24,424 84,067 13,180 -		16,905,315	10,524,888	11,369,292	10,109,098	10,253,708
Operating Expenses 144,358 171,875 143,806 195,117 1 Travel 164,378 152,327 141,912 142,698 1 Capital Outlay 3,582 5,289 575 16,112 1,496,681 1,489,115 1,434,732 1,471,711 1,55 Energy Agency 9 9 1,642,388 1,490,345 1,22 Operating Expenses 1,444,328 1,651,405 1,642,388 1,490,345 1,22 Operating Expenses 433,349 1,085,521 2,737,478 1,377,702 77 Travel 33,170 38,164 41,770 29,792 33 33,180 -	Electrical Board, Nebraska					
Travel 164,378 152,327 141,912 142,698 142,698 Capital Outlay 3,582 5,289 575 16,112 16,112 1,496,681 1,489,115 1,434,732 1,471,711 1,55 Energy Agency 7 7 1,490,345 1,22 Operating Expenses 433,349 1,085,521 2,737,478 1,377,702 7 Travel 33,170 38,164 41,770 29,792 3 Capital Outlay 24,424 84,067 13,180 -	Personal Services	1,184,363	1,159,624	1,148,439	1,117,784	1,165,112
Capital Outlay 3,582 5,289 575 16,112 1,496,681 1,489,115 1,434,732 1,471,711 1,57 Energy Agency 1,444,328 1,651,405 1,642,388 1,490,345 1,27 Operating Expenses 433,349 1,085,521 2,737,478 1,377,702 7 Travel 33,170 38,164 41,770 29,792 3 Capital Outlay 24,424 84,067 13,180 -	Operating Expenses	144,358	171,875	143,806	195,117	179,312
1,496,681 1,489,115 1,434,732 1,471,711 1,55 Energy Agency Personal Services 1,444,328 1,651,405 1,642,388 1,490,345 1,25 Operating Expenses 433,349 1,085,521 2,737,478 1,377,702 7 Travel 33,170 38,164 41,770 29,792 3 Capital Outlay 24,424 84,067 13,180 -	Travel	164,378	152,327	141,912	142,698	184,047
Energy Agency Personal Services 1,444,328 1,651,405 1,642,388 1,490,345 1,22 Operating Expenses 433,349 1,085,521 2,737,478 1,377,702 77 Travel 33,170 38,164 41,770 29,792 57 Capital Outlay 24,424 84,067 13,180 -	Capital Outlay	3,582	5,289	575	16,112	9,391
Personal Services1,444,3281,651,4051,642,3881,490,3451,22Operating Expenses433,3491,085,5212,737,4781,377,7027Travel33,17038,16441,77029,79232Capital Outlay24,42484,06713,180-		1,496,681	1,489,115	1,434,732	1,471,711	1,537,862
Personal Services1,444,3281,651,4051,642,3881,490,3451,22Operating Expenses433,3491,085,5212,737,4781,377,7027Travel33,17038,16441,77029,79232Capital Outlay24,42484,06713,180-	Energy Agency					
Operating Expenses 433,349 1,085,521 2,737,478 1,377,702 7 Travel 33,170 38,164 41,770 29,792 3 Capital Outlay 24,424 84,067 13,180 -		1,444,328	1,651,405	1,642,388	1,490,345	1,296,230
Travel33,17038,16441,77029,792Capital Outlay24,42484,06713,180-						777,337
Capital Outlay 24,424 84,067 13,180 -						33,070
					-,	17,825
					25,633,135	13,106,573
21,864,556 43,831,477 47,239,380 28,530,974 15,2						15,231,035

AGENCY	2010	2011	2012	2013	2014
Engineers and Architects, Board of					
Examiners for Professional					
Personal Services	420,869	357,088	366,216	391,748	392,478
Operating Expenses	202,396	199,514	186,800	192,280	180,766
Travel	20,805	21,377	23,864	21,935	21,324
Capital Outlay	1,841	7,638	1,608	2,997	-
	645,911	585,617	578,488	608,960	594,568
Environmental Quality, Department of					
Personal Services	14,887,387	14,347,390	14,238,966	13,846,302	14,565,410
Operating Expenses	20,003,650	18,298,319	16,628,788	24,905,454	17,157,492
Travel	417,783	404,924	404,857	387,028	441,233
Capital Outlay	145,209	2,374,202	517,814	559,661	187,572
Government Aid	77,674,424	68,296,663	53,074,709	45,765,243	45,425,510
	113,128,453	103,721,498	84,865,134	85,463,688	77,777,217
Equal Opportunity Commission					
Personal Services	1,668,170	1,507,070	1,447,924	1,439,103	1,489,733
Operating Expenses	238,034	233,070	239,058	235,818	202,378
Travel	22,682	19,246	24,654	16,087	22,003
Capital Outlay		26,323	2,288	9,166	992
	1,928,886	1,785,709	1,713,924	1,700,174	1,715,106
Ethanol Board, Nebraska					
Personal Services	345,990	334,724	335,997	319,327	318,652
Operating Expenses	165,184	193,657	101,494	203,694	200,034
Travel	24,596	18,761	27,722	22,623	23,579
Capital Outlay	1,574	-		-	-
	537,344	547,142	465,213	545,644	542,265
Fire Marshal, State					
Personal Services	4,426,694	4,361,034	4,271,798	4,276,762	4,307,322
Operating Expenses	560,825	576,377	532,160	589,934	664,158
Travel	579,818	489,721	422,396	432,131	538,556
Capital Outlay	103,061	209,656	144,595	246,208	313,116
Government Aid	27,585	125,413	151,076	83,619	149,422
	5,697,983	5,762,201	5,522,025	5,628,654	5,972,574
Foster Care Review Board, State					
Personal Services	1,384,438	1,348,344	1,443,625	1,317,863	1,445,737
Operating Expenses	208,545	215,578	231,491	238,315	317,348
Travel	53,240	40,652	41,371	59,858	69,687
Capital Outlay	41,562	1,708	18,028	46,364	(985)
	1,687,785	1,606,282	1,734,515	1,662,400	1,831,787

AGENCY	2010	2011	2012	2013	2014
Game and Parks Commission					
Personal Services	36,967,152	34,920,921	34,007,819	34,074,310	35,407,640
Operating Expenses	22,996,225	26,067,178	24,393,669	29,557,874	28,091,994
Travel	405,345	360,708	421,989	539,508	494,943
Capital Outlay	3,168,186	1,712,229	1,808,025	3,912,300	4,312,126
Government Aid	<u> </u>	20,830,951 83,891,987	23,275,924	25,237,482	31,397,731
	01,792,944	03,091,907	83,907,420	93,321,474	99,704,434
Seologists, Board of					
Operating Expenses	23,089	28,188	27,484	21,479	21,690
Travel	1,712	1,496	3,635	2,118	4,176
	24,801	29,684	31,119	23,597	25,866
Sovernor					
Personal Services	1,470,743	1,433,400	1,469,601	1,468,111	1,444,259
Operating Expenses	206,924	152,010	159,282	154,691	147,86
Travel	69,131	55,526	54,388	38,604	58,128
Capital Outlay		-	893	-	
	1,746,798	1,640,936	1,684,164	1,661,406	1,650,254
Grain Sorghum Development, Utilization and Marketing Board Personal Services	64,823	62,884	61,855	60,774	62,230
Operating Expenses	44,547	57,849	64,719	58,840	49,029
Travel	16,726	13,350	18,309	14,925	9,77
	126,096	134,083	144,883	134,539	121,034
Health and Human Services, Department of Personal Services	242 426 654	200 095 720	204 450 447	201 224 226	207 047 020
Operating Expenses	313,426,654 231,386,420	299,985,730 214,001,587	294,459,417 197,077,719	291,224,336 227,725,369	307,017,839 214,619,255
Travel	3,999,977	3,475,154	4,971,371	4,053,700	4,856,739
Capital Outlay	1,775,085	3,080,670	1,330,407	2,656,315	1,486,394
Government Aid	2,282,076,318	2,285,216,174	2,320,959,519	2,447,453,353	2,503,871,703
	2,832,664,454	2,805,759,315	2,818,798,433	2,973,113,073	3,031,851,932
listorical Society, Nebraska State					
Personal Services	4,400,949	4,224,970	3,964,197	3,921,910	4,214,499
Operating Expenses	1,897,121	2,206,356	1,629,294	1,907,602	1,908,81
Travel	80,673	72,868	71,673	98,807	101,632
Capital Outlay	3,412,380	894,012	67,822	45,234	239,539
Government Aid	6,069	67,622	97,130	187,703	109,85
	9,797,192	7,465,828	5,830,116	6,161,256	6,574,336
ndian Affaira, Commission an					
ndian Affairs, Commission on Personal Services	180,194	177,325	141,266	135,067	157,853
Operating Expenses	14,301	18,089	53,021	84,747	42,549
Travel	5,779	1,011	4,351	3,936	42,343
Government Aid		14,589	2,887	300	2,402
		1	,		

AGENCY	2010	2011	2012	2013	2014
Industrial Relations, Commission of					
Personal Services	222,172	230,324	237,508	202,792	214,739
Operating Expenses	35,016	40,942	46,249	44,194	39,634
Travel	6,053	5,212	3,905	2,845	2,787
Capital Outlay	2,624	-, -	-	-	349
	265,865	276,478	287,662	249,831	257,509
Insurance, Department of					
Personal Services	7,769,928	7,530,084	7,193,248	7,302,961	7,349,742
Operating Expenses	10,983,586	7,667,790	13,158,367	10,185,475	10,986,466
Travel	271,840	307,172	332,443	440,076	278,546
Capital Outlay		-		1,960	1,960
	19,025,354	15,505,046	20,684,058	17,930,472	18,616,714
Investment Council, Nebraska					
Personal Services	650,710	822,507	912,225	1,018,620	1,065,624
Operating Expenses	1,372,087	1,408,075	1,414,492	1,137,387	1,169,284
Travel	12,729	18,853	21,946	24,864	22,356
Capital Outlay		18,183	,	2,305	6,802
	2,035,526	2,267,618	2,348,663	2,183,176	2,264,066
Labor, Department of					
Personal Services	26,959,598	25,759,869	22,226,928	21,701,846	20,377,253
Operating Expenses	8,714,782	12,527,652	15,029,305	13,713,895	10,498,000
Travel	453,170	414,652	481,999	539,381	471,970
Capital Outlay	1,646,475	573,009	318,619	341,811	125,020
Government Aid	9,649,364	7,937,712	10,229,392	8,554,983	6,374,713
	47,423,389	47,212,894	48,286,243	44,851,916	37,846,956
Land Surveyors, State					
Board of Examiners for					
Operating Expenses	15,138	15,033	14,376	14,811	13,199
Travel	3,419	2,169	2,993	2,155	2,608
	18,557	17,202	17,369	16,966	15,807
Landscape Architects, State Board of					
Operating Expenses	17,377	19,811	21,359	20,346	18,807
Travel	1,248	14	-	1,713	1,509
	18,625	19,825	21,359	22,059	20,316
Latino-American Commission					
Personal Services	122,881	163,881	151,477	158,524	167,737
Operating Expenses	34,323	25,813	27,275	18,014	17,681
Travel	12,582	8,427	13,348	8,829	15,001
Capital Outlay	1,451				
	171,237	198,121	192,100	185,367	200,419
					_00,110

AGENCY	2010	2011	2012	2013	2014
Legislative Council					
Personal Services	15,967,337	15,254,859	14,898,288	14,789,875	15,358,640
Operating Expenses	1,459,328	1,512,218	1,282,591	1,550,666	1,761,570
Travel	611,580	636,757	643,703	735,421	623,544
Capital Outlay	108,251	123,804	350,035	165,700	222,710
	18,146,496	17,527,638	17,174,617	17,241,662	17,966,464
ibrary Commission, Nebraska					
Personal Services	2,618,009	2,633,167	2,548,051	2,467,166	2,595,991
Operating Expenses	672,462	666,037	900,942	954,765	860,808
Travel	42,628	44,313	89,663	96,990	67,683
Capital Outlay	73,178	59,878	49,023	79,173	68,493
Government Aid	1,967,194	2,390,066	2,922,364	2,416,550	1,823,952
	5,373,471	5,793,461	6,510,043	6,014,644	5,416,927
ieutenant Governor					
Personal Services	120,026	120,628	115,470	103,884	100,398
Operating Expenses	5,548	6,332	5,136	3,886	4,406
Travel	9,925	11,621	9,815	10,851	5,194
	135,499	138,581	130,421	118,621	109,998
iquor Control Commission, Nebraska					
Personal Services	733,767	682,386	689,964	678,882	770,071
Operating Expenses	218,244	221,731	194,887	300,715	207,771
Travel	17,031	12,827	18,104	18,261	19,441
Capital Outlay	<u> </u>		4,339	-	-
	969,042	916,944	907,294	997,858	997,283
filitary, Department of					
Personal Services	9,203,818	8,940,415	9,543,392	8,853,445	8,965,192
Operating Expenses	27,982,041	28,782,119	32,094,958	30,102,921	27,085,401
Travel	362,876	311,743	531,261	306,453	207,356
Capital Outlay	4,769,414	14,515,465	867,786	10,227,597	9,580,215
Government Aid	31,996,208	38,627,402	49,631,951	43,359,638	38,778,121
	74,314,357	91,177,144	92,669,348	92,850,054	84,616,285
lotor Vehicle Industry Licensing Board, Nebraska					
Personal Services	536,758	515,345	570,749	545,720	563,033
Operating Expenses	73,865	75,718	71,978	67,316	64,392
Travel	39,360	46,629	46,584	38,561	53,003
	649,983	637,692	689,311	651,597	680,428
Notor Vehicles, Department of					
Personal Services	10,016,020	9,820,499	9,674,977	9,340,903	9,786,856
Operating Expenses	9,695,240	15,503,370	11,947,698	9,051,410	9,093,227
Travel	311,630	255,475	245,042	242,486	341,232
Capital Outlay	115,741	387,015	36,794	36,667	82,921
Government Aid	259,879	218,655	106,697	32,602	32,135
	20,398,510	26,185,014	22,011,208	18,704,068	19,336,371

AGENCY	2010	2011	2012	2013	2014
Natural Resources, Department of					
Personal Services	6,878,070	6,909,662	6,958,538	6,822,926	6,985,249
Operating Expenses	2,841,978	2,308,723	2,234,555	3,369,852	4,397,339
Travel	273,996	264,975	330,821	304,679	393,163
Capital Outlay	116,758	92,300	79,208	234,103	207,510
Government Aid	10,873,127	9,557,680	8,372,500	9,739,027	19,237,912
	20,983,929	19,133,340	17,975,622	20,470,587	31,221,173
Oil and Gas Conservation Commission,					
Nebraska					
Personal Services	545,826	528,846	539,692	592,771	631,591
Operating Expenses	90,998	83,799	94,117	114,037	97,145
Travel	10,400	17,807	12,887	16,608	17,334
Capital Outlay	18,000	-	28,688	1,785	58,189
	665,224	630,452	675,384	725,201	804,259
Pardons, Board of					
Personal Services	708,674	708,974	724,278	724,220	750,808
Operating Expenses	42,585	53,415	43,898	57,271	37,793
Travel	5,663	3,937	5,540	6,992	6,561
	756,922	766,326	773,716	788,483	795,162
Postsecondary Education,					
Coordinating Commission for					
Personal Services	1,097,382	1,115,268	1,029,539	1,016,591	1,087,080
Operating Expenses	203,825	220,843	228,831	290,394	256,311
Travel	15,890	15,969	21,447	29,920	26,820
Capital Outlay	1,096	-	9,884	8,496	2,484
Government Aid	15,036,166	16,251,529	16,769,462	16,363,564	19,865,471
	16,354,359	17,603,609	18,059,163	17,708,965	21,238,166
Power Review Board, Nebraska					
Personal Services	241,220	238,082	250,389	225,394	245,086
Operating Expenses	49,829	95,875	206,396	214,650	250,965
Travel	12,943	12,981	9,479	11,037	17,248
Capital Outlay	1,909				
	305,901	346,938	466,264	451,081	513,299
Public Accountancy, Nebraska					
State Board of	000 004	000 400	000 000	040 444	004 744
Personal Services	238,321	233,463	233,009	216,444	221,711
Operating Expenses	184,788	127,585	116,690	136,270	124,635
Travel Capital Outlay	16,066	20,043	15,810	27,004	19,247
Capital Outlay		229	1,155	4,570	4,494
	439,245	381,320	366,664	384,288	370,087

AGENCY	2010	2011	2012	2013	2014
Public Advocacy, Commission on					
Personal Services	875,688	875,714	858,359	857,913	865.265
Operating Expenses	155,033	149,464	167,870	160,319	140,416
Travel	35,736	35,366	53,415	53,547	54,816
Capital Outlay	6,275	3,934	1,750	2,643	8,452
Government Aid	2,663,037	2,543,566	2,453,919	2,256,286	2,533,079
	3,735,769	3,608,044	3,535,313	3,330,708	3,602,028
Public Service Commission					
Personal Services	3,419,288	3,365,349	3,305,618	3,243,666	3,389,038
Operating Expenses	5,475,656	2,265,505	2,603,689	2,636,752	2,514,302
Travel	119,616	125,729	113,105	113,081	114,668
Capital Outlay	90,352	53,227	77,441	62,378	10,267
Government Aid	55,138,505	60,682,169	53,278,284	57,848,885	53,644,834
	64,243,417	66,491,979	59,378,137	63,904,762	59,673,109
Racing Commission, State					
Personal Services	511,546	494,199	428,537	358,481	289,831
Operating Expenses	131,528	143,765	107,747	96,752	108,122
Travel	65,931	58,048	65,341	53,757	42,379
Capital Outlay	2,086	-	-	-	2,487
Government Aid	132,770	129,012	125,206	82,952	199,888
	843,861	825,024	726,831	591,942	642,707
Real Estate Appraiser Board					
Personal Services	131,206	131,570	167,735	138,961	154,399
Operating Expenses	137,328	38,116	99,620	129,546	167,656
	15,338	10,881	12,791	13,224	20,736
Capital Outlay	283,872		<u> </u>		- 342,791
	200,012	100,001	201,410	201,701	042,701
Real Estate Commission, State					
Personal Services	687,281	683,574	688,734	673,109	727,771
Operating Expenses	325,375	406,370	313,685	385,687	343,336
	56,313	53,288	50,069	50,033	50,292
Capital Outlay	4,707	<u> </u>	<u>4,301</u> 1,056,789	<u> </u>	38 1,121,437
		.,. 10,010	.,	.,	.,.2.,.01
Retirement Systems, Public Employees' (2)	0.040.400	0 5 47 0 40	0.040 744	0.577.005	0 700 /00
Personal Services	2,646,130	2,547,342	2,640,741	2,577,835	2,706,180
Operating Expenses	448,685,760	508,983,554	554,208,755	605,150,008	651,861,663
	20,478	16,346	25,222	25,144	24,578
Capital Outlay Government Aid	2,069,725	1,291,855	(132)	11,338	1,871
Government Alu	25,589,490	27,420,010	28,344,698	29,991,325	24,290,810
	479,011,583	540,259,107	585,219,284	637,755,650	678,885,102

AGENCY	2010	2011	2012	2013	2014
Revenue, Department of					
Personal Services	28,980,452	26,934,281	26,137,666	24,815,816	24,986,937
Operating Expenses	44,098,133	45,028,431	49,893,677	52,952,303	56,110,236
Travel	413,976	369,075	353,288	337,008	320,923
Capital Outlay	169,782	1,291,667	968,791	201,276	59,692
Government Aid	198,122,888	202,209,020	198,655,473	201,101,984	200,224,389
	271,785,231	275,832,474	276,008,895	279,408,387	281,702,177
Roads, Department of					
Personal Services	142,014,723	135,278,924	133,537,599	129,891,649	134,893,565
Operating Expenses	109,119,614	98,062,499	114,585,208	116,627,036	152,638,574
Travel	813,794	783,279	868,217	908,811	918,593
Capital Outlay	360,038,656	280,967,800	353,734,935	425,666,899	372,807,725
Government Aid	53,079,337	88,505,133	86,833,421	81,935,776	101,057,597
	665,066,124	603,597,635	689,559,380	755,030,171	762,316,054
Secretary of State					
Personal Services	2,221,962	2,169,518	2,216,047	2,100,272	2,235,155
Operating Expenses	4,269,862	4,191,479	4,352,789	3,790,050	4,556,396
Travel	34,975	18,055	19,033	18,872	17,759
Capital Outlay	9,165	-	86,294	30,923	11,845
Government Aid	34,699	57,518	46,663	47,348	980
	6,570,663	6,436,570	6,720,826	5,987,465	6,822,135
State Colleges					
Personal Services	57,754,379	60,887,191	59,411,363	61,849,247	64,892,447
Operating Expenses	19,203,194	21,555,131	24,608,477	26,304,749	34,467,165
Travel	1,711,207	1,710,298	1,751,243	2,267,094	2,736,202
Capital Outlay	11,687,515	3,929,454	5,112,375	8,308,054	12,140,326
Government Aid	43,514,154	47,220,409	47,680,400	48,670,435	48,371,324
	133,870,449	135,302,483	138,563,858	147,399,579	162,607,464
State Patrol, Nebraska					
Personal Services	53,362,690	54,501,038	55,141,304	55,216,757	54,636,326
Operating Expenses	14,139,805	17,163,403	15,280,736	14,513,725	15,640,241
Travel	339,359	289,358	362,111	334,853	355,209
Capital Outlay	5,799,206	6,698,463	7,781,629	6,206,542	4,629,357
Government Aid	855,354	824,102	695,332	893,829	926,377
	74,496,414	79,476,364	79,261,112	77,165,706	76,187,510
State Treasurer					
Personal Services	2,830,127	2,592,931	2,531,125	2,579,868	2,688,902
Operating Expenses	10,767,022	10,842,713	9,247,673	8,982,711	12,430,218
Travel	37,794	20,407	17,249	24,058	26,586
Capital Outlay	185,460	26,019	39,965	115,510	101,878
Government Aid	36,487,857	31,539,688	13,248,053	16,316,023	17,157,035
	50,308,260	45,021,758	25,084,065	28,018,170	32,404,619

Travel 1,016,558 947,572 1,184,607 1,287,403 1,960,461 Capital Outlay 633,250 793,997 989,253 1,070,651 1,140,703 Government Aid 85,956,051 87,931,360 88,791,145 93,300,355 122,052,007 Tax Equalization and Review Commission Personal Services 743,442 745,123 646,632 668,449 714,261 Operaring Expenses 123,400 98,275 106,198 81,550 87,002 Travel 14,491 11,121 14,655 9,043 5,741 Capital Outlay 5,239 - - - - Coordinating Commission for 86,966,256 86,758,025 8,787,014 91,384,955 Tourism Commission, Nebraska (1) -	AGENCY	2010	2011	2012	2013	2014
Personal Services 69, 71, 631 69, 502, 633 69, 510, 086 69, 823, 852 80, 185, 452 Operating Expenses 14, 165, 107 16, 542, 212 77, 04462 21, 029, 039 38, 702, 611 Capital Outay 234, 605 54, 446 6, 637 59, 440 73, 066 Government Aid 33, 220 799, 997 982, 225 1, 070, 651 1, 140, 701 Parsonal Services 743, 442 745, 123 646, 632 668, 449 714, 265 Operating Expenses 123, 480 98, 275 106, 198 81, 550 87, 064 Tax Equalization and Raview Commission 52, 29 - - - - Capital Outay 5, 239 - - - - - Capital Outay 5, 239 - <t< td=""><td>Supreme Court</td><td></td><td></td><td></td><td></td><td></td></t<>	Supreme Court					
Operating Expenses 14,155,107 16,542,212 17,094,462 21,023,309 38,702,511 Capital Oullay 234,505 54,946 6,837 59,440 1,350,465 Government Aid 83,3250 793,987 988,223 1,070,651 1,140,706 Tax Equalization and Review Commission 987,224,114 983,205,01 1,207,061 1,140,706 Personal Services 743,442 745,123 646,652 668,449 714,267 Operating Expenses 123,440 982,75 106,188 81,550 87,606 Tavel 14,491 11,121 14,855 90,403 5,741 Capital Oullay 5239 1, 9767,665 758,025 86,758,025 86,758,025 877,904 91,384,957 Tourism Commission for Government Aid 86,966,256 86,758,025 8,787,014 91,384,957 91,384,957 Tavel 	•	69.715.631	69.592.633	69.516.086	69.853.552	80.185.143
Travel 1,016,558 947,572 1,184,607 1,287,403 1,960,467 Capital Outlay 233,555 54,946 6,837 59,440 73,065 Government Aid 85,956,051 87,931,360 88,791,145 93,300,355 122,052,007 Tax Equalization and Review Commission Personal Services 743,442 745,123 646,632 668,449 714,267 Operating Expenses 123,490 98,275 106,198 81,550 87,092 Travel 14,491 11,121 14,655 9,043 5,741 Capital Outlay 5,239 - - - - Coordinating Commission for Government Aid 86,966,256 86,758,025 8,787,014 91,384,952 Tourism Commission, Nebraska (1) - - - 3,471,583 3,222,171 Travel - - - 596,900 673,787 Cordinating Expenses - - - 3,471,583 3,222,171 Travel - -						38,702,618
Capital Outlay 224,505 54,946 6,837 59,440 73,065 Government Aid 85,955,051 87,93,997 989,253 1,070,651 1,140,709 Tax Equalization and Review Commission Personal Services 743,442 745,123 646,632 668,449 714,267 Operating Expenses 124,400 98,275 106,198 81,550 87,061 Capital Outlay 5,239 - - - - - Cordinating Commusity Colleges, Nebraska 2656,619 767,685 759,042 807,082 Coordinating Commusity Colleges, Nebraska - - - - - Overning Expenses - <	· · · · · · · · · · · · · · · · · · ·					1,950,469
Government Aid 833,250 793,897 989,253 1,070,651 1,140,703 Tax Equalization and Review Commission Personal Services 743,442 745,123 646,632 668,449 714,261 Operating Expenses 123,400 98,275 106,198 81,550 87,003 Capital Outlay 5,239 - - - - - B86,662 854,519 767,685 759,042 807,082 - - Capital Outlay 5,239 - <	Capital Outlay	234,505		6,837	59,440	73,063
Tax Equalization and Review Commission Personal Services 743.442 745,123 646.632 668,449 714.267 Operating Expenses 123.490 98.275 106,198 81.550 87.066 Travel 14.491 11.121 14.855 9.043 5.741 Capital Outlay 5.239 - - - - Coordinating Commission for Government Aid 866,662 86,758,025 8,787,014 91,384,953 Tourism Commission, Nebraska (1) - - - 596,900 673,793 Operating Expenses - - - 596,900 673,793 Capital Outlay - - - 596,900 673,793 Government Aid 86,966,256 86,758,025 8,787,014 91,384,953 Government Aid - - 10,056 3,242,171 Travel - - 10,056,03,902,154 1,083,503,597 1,116,160,872 Operating Expenses 532,047,165 585,735,522 604,266,602 566,726,602 61	Government Aid	833,250	793,997		1,070,651	1,140,708
Personal Services 743,442 745,123 646,632 668,449 714,267 Operating Expenses 123,490 98,275 106,198 81,550 87,066 Travel 14,4491 11,121 14,855 9,043 5,744 Capital Outlay 6,239 - - - - Technical Community Colleges, Nebraska 886,662 867,58,025 8,757,042 807,083 Coordinating Commission for Government Aid 86,966,256 96,758,025 8,757,014 91,384,963 Tourism Commission, Nebraska (1) - - - 596,900 673,763 Operating Expenses - - - 3,471,583 3,222,177 Travel - - 10,056 3,244 Government Aid - - 117,560 204,324 Operating Expenses - - - 117,560 204,324 Capital Outlay - - - 117,560 221,571,66 Personal Services 985,772,666 1,019,78		85,955,051	87,931,360	88,791,145	93,300,355	122,052,001
Operating Expenses 123,490 98,275 106,198 81,550 87,066 Travel 14,491 11,121 14,465 9,043 6,744 Capital Outlay 5,239 - - - - 886,662 854,519 767,665 759,042 807,082 807,082 Technical Community Colleges, Nebraska Coordinating Commission Nebraska (1) Personal Services - - 596,900 673,793 Personal Services - - 3,471,583 3,222,171 Travia 159,366 204,374 159,366 3,242,173 159,366 204,324 204,374 159,360 673,793 204,324 204,374 10,056 3,242,174 10,056 3,242,174 10,056 3,242,174 10,056 3,242,174 10,056 3,244,963 204,324 204,374 10,053,902,154 1,083,503,597 1,116,160,872 204,376 204,324 207,864,363 3,242,474 3,424,523 3,242,474 3,424,523 3,244,473,453 3,242,474 3,424,543 3,527,956,52 <td>Tax Equalization and Review Commission</td> <td></td> <td></td> <td></td> <td></td> <td></td>	Tax Equalization and Review Commission					
Tavel 14,491 11,121 14,865 9,043 5,741 Capital Outlay 5,239 - </td <td>Personal Services</td> <td>743,442</td> <td>745,123</td> <td>646,632</td> <td>668,449</td> <td>714,267</td>	Personal Services	743,442	745,123	646,632	668,449	714,267
Capital Outlay 5,239 - - - 886,662 854,519 767,685 759,042 807,082 Technical Community Colleges, Nebraska Coordinating Commission for Government Aid 86,966,256 86,758,025 8,787,014 91,384,963 Tourism Commission, Nebraska (1) Personal Services - - 3,471,583 3,222,177 Operating Expenses - - - 214,736 159,964 Capital Outlay - - - 10,056 3,242 Government Aid - - 117,560 204,324 Personal Services 985,772,666 1,019,782,947 1,063,902,154 1,083,503,597 1,116,160,872 Operating Expenses 532,047,165 30,986,632 33,840,971 35,819,845 365,272,983	Operating Expenses	123,490	98,275	106,198	81,550	87,068
B86.662 B54.519 767.685 759,042 807.083 Technical Community Colleges, Nebraska Coordinating Commission for Government Aid B6.966.256 86.758,025 8.787.014 91.384.953 Tourism Commission, Nebraska (1) Personal Services - - 596.900 673.793 Operating Expenses - - 3.471,583 3.222.173 Travel - - 214,736 159.960 Capital Outlay - - 10.056 3.242.173 Government Aid - - 10.056 3.242.173 University of Nebraska - - 4.410.835 4.262.900 University of Nebraska - - - 4.410.835 4.262.900 University of Nebraska - - - 4.410.835 4.262.900 University of Nebraska - - - 4.410.835 4.262.900 Capital Outlay 22.63.03.007 158.852.063 164.419.800 214.673.266 221.671.967 Government Aid 20.078.742.458	Travel	14,491	11,121	14,855	9,043	5,747
Technical Community Colleges, Nebraska Coordinating Commission for Government Aid 86,966,256 86,758,025 8,787,014 91,384,953 Tourism Commission, Nebraska (1) Personal Services - - 596,900 673,793 Operating Expenses - - 3,471,583 3,222,173 Travel - - 214,736 159,800 Capital Outlay - - 10,056 3,244 Government Aid - - 4,410,835 4,262,900 University of Nebraska - - - 4,410,835 4,262,900 University of Nebraska - - - - 4,410,835 2,2157,165 Personal Services 985,772,666 1,019,782,947 1,053,902,154 1,083,503,597 1,116,160,872 Capital Outlay 28,951,388 30,956,632 334,40,971 35,819,453 352,727,862 Government Aid 305,640,632 373,125,166 383,269,092 381,311,825 390,742,644 2,078,742,458 2,1684,654,330 2,239,696,619 2,311,950,71<	Capital Outlay	5,239		-		-
Coordinating Commission for Government Aid 86,966,256 86,758,025 8,787,014 91,384,955 Tourism Commission, Nebraska (1) Personal Services - - 596,900 673,793 Operating Expenses - - 3,471,583 3,222,177 Travel - - 214,736 159,960 673,793 Capital Outlay - - 214,736 159,366 3,222,177 Travel - - 10,056 3,242 20,323 224,736 159,366 Government Aid - - - 4,410,835 4,262,900 20,325 4,262,900 University of Nebraska - - - 4,410,835 4,262,900 20,921 1,053,902,154 1,083,503,597 1,116,160,872 20,921 1,053,902,154 1,083,503,597 1,116,160,872 20,921 21,671,965 258,622 161,760,713 35,272,861 164,419,800 214,673,258 221,571,965 233,440,913 53,272,861 364,419,800 214,673,258 221,571,965 363,269,092		886,662	854,519	767,685	759,042	807,082
Tourism Commission, Nebraska (1) - - - - 596,900 673,793 Operating Expenses - - 3,471,583 3,222,173 Travel - - 214,736 159,864 Capital Outlay - - 214,736 159,364 Government Aid - - 10,056 3,344 Personal Services 985,772,666 1,019,782,947 1,053,902,154 1,083,503,597 1,116,160,877 Operating Expenses 532,047,165 585,735,522 604,266,602 596,622,165 617,066,713 Capital Outlay 228,931,088 30,958,632 33,840,971 35,819,453 35,272,983 Capital Outlay 228,630,607 158,852,063 164,419,800 214,673,258 221,671,967 Government Aid 305,640,632 373,125,166 383,269,092 381,31,385,177 Veterans' Affairs, Department of - - 1,612 150,09 3,840,971 35,684 970,411 Operating Expenses 292,656 283,967						
Personal Services - - 596,900 673,792 Operating Expenses - - 3,471,583 3,222,173 Travel - - 214,736 159,360 Capital Outlay - - 10,056 3,242 Government Aid - - 117,560 204,326 University of Nebraska - - - 4,410,835 4,262,900 University of Nebraska - - - 4,410,835 4,262,900 University of Nebraska - - - - 4,410,835 4,262,900 University of Nebraska - - - - 4,410,835 4,262,900 University of Nebraska - - - 1,019,782,947 1,063,902,154 1,083,503,597 1,116,160,872 Operating Expenses 532,047,165 585,735,522 604,266,602 596,622,165 617,600,713 Government Aid 305,640,632 373,125,166 383,269,092 381,311,825 390,742,642 <	Government Aid	86,966,256	86,758,025	86,758,025	8,787,014	91,384,953
Operating Expenses - - 3,471,583 3,222,173 Travel - - 214,736 159,366 Capital Outlay - - 10,056 3,244 Government Aid - - 117,560 204,324 University of Nebraska - - 4,410,835 4,262,908 University of Nebraska - - - 4,410,835 4,262,908 University of Nebraska - - - 4,410,835 4,262,908 University of Nebraska - - - - 4,410,835 4,262,908 University of Nebraska - - - - 4,410,835 4,262,908 University of Nebraska -	Tourism Commission, Nebraska (1)					
Travel - - 214,736 159,360 Capital Outlay - - 10,056 3.244 Government Aid - - 117,560 204,326 University of Nebraska - - - 4,410,835 4,262,906 Operating Expenses 532,047,165 585,735,522 604,266,602 596,622,165 617,606,713 Travel 28,951,388 30,958,632 33,840,971 35,819,453 35,272,983 Capital Outlay 226,330,607 158,852,063 164,419,800 214,673,258 221,571,966 Government Aid 305,640,632 373,125,166 383,269,092 381,311,825 390,742,642 Qperating Expenses 292,656 283,967 154,002 132,490 136,633 Operating Expenses 292,656 283,967 154,002 132,490 </td <td></td> <td>-</td> <td>-</td> <td>-</td> <td>,</td> <td>673,792</td>		-	-	-	,	673,792
Capital Outlay - - 10,056 3,244 Government Aid - - 117,560 204,324 - - - 4,410,835 4,262,900 University of Nebraska - - - 4,410,835 4,262,900 Capital Outlay 28,951,388 30,956,632 33,840,971 35,819,453 35,272,983 Capital Outlay 226,350,607 158,852,063 184,419,800 21,4673,258 221,571,967 Government Aid - - - - - 383,269,092 381,311,825 390,742,642 2,078,742,458 2,168,454,330 2,239,698,619 2,311,930,298 2,381,355,177		-	-	-		3,222,175
Government Aid - - - 117,560 204,326 - - - - 4.410,835 4.262,906 University of Nebraska Personal Services 985,772,666 1,019,782,947 1,053,902,154 1,083,503,597 1,116,160,872 Operating Expenses 532,047,165 585,735,522 604,266,602 596,622,165 617,606,713 Travel 28,951,388 30,958,632 33,840,971 35,819,453 35,272,983 Government Aid 305,640,632 373,125,166 383,269,092 381,311,825 390,742,644 2,078,742,458 2,168,454,330 2,239,698,619 2,311,930,298 2,381,355,177 Veterans' Affairs, Department of Personal Services 814,854 863,494 962,028 913,688 970,411 Operating Expenses 292,656 283,967 154,002 132,490 136,633 Travel 21,612 15,009 30,384 29,582 25,100 Capital Outlay 2,754,807 1,122,641 308,115 65,951 18,533 <td></td> <td>-</td> <td>-</td> <td>-</td> <td>-</td> <td>159,366</td>		-	-	-	-	159,366
- - - 4,410,835 4,262,906 University of Nebraska Personal Services 985,772,666 1,019,782,947 1,053,902,154 1,083,503,597 1,116,160,872 Operating Expenses 532,047,165 585,735,522 604,266,602 596,622,165 617,606,713 Travel 28,951,388 30,958,632 33,840,971 35,819,453 35,272,983 Capital Outlay 226,330,607 158,852,063 164,419,800 214,673,258 221,571,967 Government Aid 305,640,632 373,125,166 383,269,092 381,311,825 390,742,642 Veterans' Affairs, Department of - - - - - - Operating Expenses 21,612 15,009 30,384 29,582 25,102 Capital Outlay 2,754,807 1,122,641 308,115 65,951 18,533 Government Aid 721,202 838,330 750,508 1,120,091 1,158,543 Government Aid 721,202 838,330 750,508 1,120,091 1,158,543 </td <td></td> <td>-</td> <td>-</td> <td>-</td> <td>-</td> <td></td>		-	-	-	-	
University of Nebraska Personal Services 985,772,666 1,019,782,947 1,053,902,154 1,083,503,597 1,116,160,872 Operating Expenses 532,047,165 585,735,522 604,266,602 596,622,165 617,606,713 Travel 28,951,388 30,958,632 33,840,971 35,819,453 35,272,983 Capital Outlay 226,330,607 158,852,063 164,419,800 214,673,258 221,571,967 Government Aid 305,640,632 373,125,166 383,269,092 381,311,825 390,742,642 2,078,742,458 2,168,454,330 2,239,698,619 2,311,930,298 2,381,355,177 Veterans' Affairs, Department of Personal Services 814,854 863,494 962,028 913,688 970,417 Operating Expenses 292,656 283,967 154,002 132,490 136,633 Travel 21,612 15,009 30,384 29,582 25,100 Government Aid 721,202 838,330 750,505 1,120,091 1,185,437 Government Aid 721,202 <td< td=""><td>Government Aid</td><td></td><td></td><td></td><td>· · · · · · · · · · · · · · · · · · ·</td><td></td></td<>	Government Aid				· · · · · · · · · · · · · · · · · · ·	
Personal Services 985,772,666 1,019,782,947 1,053,902,154 1,083,503,597 1,116,160,872 Operating Expenses 532,047,165 585,735,522 604,266,602 596,622,165 617,606,713 Travel 28,951,388 30,958,632 33,840,971 35,819,453 35,272,983 Capital Outlay 226,330,607 158,852,063 164,419,800 214,673,258 221,571,967 Government Aid 305,640,632 373,125,166 383,269,092 381,311,825 390,742,642 2,078,742,458 2,168,454,330 2,239,698,619 2,311,930,298 2,381,355,177 Veterans' Affairs, Department of Personal Services 814,854 863,494 962,028 913,688 970,417 Operating Expenses 292,656 283,967 154,002 132,490 136,633 Travel 21,612 15,009 30,384 29,582 25,100 Capital Outlay 2,754,807 1,122,641 308,115 65,951 18,537 Government Aid 721,202 838,330 750,508 1,120,091<		<u> </u>	<u> </u>		4,410,835	4,262,908
Operating Expenses 532,047,165 585,735,522 604,266,602 596,622,165 617,606,713 Travel 28,951,388 30,958,632 33,840,971 35,819,453 35,272,983 Capital Outlay 226,330,607 158,852,063 164,419,800 214,673,258 221,571,967 Government Aid 305,640,632 373,125,166 383,269,092 381,311,825 390,742,642 2,078,742,458 2,168,454,330 2,239,698,619 2,311,930,298 2,381,355,177 Veterans' Affairs, Department of Personal Services 814,854 863,494 962,028 913,688 970,417 Operating Expenses 292,656 283,967 154,002 132,490 136,633 Travel 21,612 15,009 30,384 29,582 25,106 Capital Outlay 2,754,807 1,122,641 308,115 65,951 18,537 Government Aid 721,202 838,330 750,508 1,120,091 1,158,542 Veheat Development, Utilization and Marketing Board, Nebraska Personal Services 167,529	-					
Travel 28,951,388 30,958,632 33,840,971 35,819,453 35,272,983 Capital Outlay 226,330,607 158,852,063 164,419,800 214,673,258 221,571,967 Government Aid 305,640,632 373,125,166 383,269,092 381,311,825 390,742,642 2,078,742,458 2,168,454,330 2,239,698,619 2,311,930,298 2,381,355,177 Veterans' Affairs, Department of Personal Services 814,854 863,494 962,028 913,688 970,417 Operating Expenses 292,656 283,967 154,002 132,490 136,633 Travel 21,612 15,009 30,384 29,582 25,106 Capital Outlay 2,754,807 1,122,641 308,115 65,951 18,537 Government Aid 721,202 838,330 750,508 1,120,091 1,158,542 Veteat Development, Utilization and Marketing Board, Nebraska Personal Services 167,529 146,310 141,105 161,257 194,216 Operating Expenses 940,573 927,079<						
Capital Outlay 226,330,607 158,852,063 164,419,800 214,673,258 221,571,967 Government Aid 305,640,632 373,125,166 383,269,092 381,311,825 390,742,642 Veterans' Affairs, Department of 2,078,742,458 2,168,454,330 2,239,698,619 2,311,930,298 2,381,355,177 Veterans' Affairs, Department of 9ersonal Services 814,854 863,494 962,028 913,688 970,417 Operating Expenses 292,656 283,967 154,002 132,490 136,638 Travel 21,612 15,009 30,844 29,582 25,100 Capital Outlay 2,754,807 1,122,641 308,115 65,951 18,534 Government Aid 721,202 838,330 750,508 1,120,091 1,158,542 Wheat Development, Utilization and Marketing Board, Nebraska 940,573 927,079 792,860 816,438 821,964 Operating Expenses 940,573 927,079 792,860 816,438 821,964 Travel 62,863 70,065 <td></td> <td>, ,</td> <td></td> <td></td> <td></td> <td></td>		, ,				
Government Aid 305,640,632 373,125,166 383,269,092 381,311,825 390,742,644 2,078,742,458 2,168,454,330 2,239,698,619 2,311,930,298 2,381,355,177 Veterans' Affairs, Department of Personal Services 814,854 863,494 962,028 913,688 970,417 Operating Expenses 292,656 283,967 154,002 132,490 136,635 Travel 21,612 15,009 30,384 29,582 25,108 Capital Outlay 2,754,807 1,122,641 308,115 65,951 18,537 Government Aid 721,202 838,330 750,508 1,120,091 1,158,542 Wheat Development, Utilization and Marketing Board, Nebraska 167,529 146,310 141,105 161,257 194,216 Operating Expenses 940,573 927,079 792,860 816,438 821,964 Travel 62,863 70,065 73,540 74,313 72,360		, ,			, ,	
2,078,742,458 2,168,454,330 2,239,698,619 2,311,930,298 2,381,355,177 Veterans' Affairs, Department of Personal Services 814,854 863,494 962,028 913,688 970,417 Operating Expenses 292,656 283,967 154,002 132,490 136,638 Travel 21,612 15,009 30,384 29,582 25,108 Capital Outlay 2,754,807 1,122,641 308,115 65,951 18,537 Government Aid 721,202 838,330 750,508 1,120,091 1,158,542 Wheat Development, Utilization and Marketing Board, Nebraska 167,529 146,310 141,105 161,257 194,216 Operating Expenses 940,573 927,079 792,860 816,438 821,964 Travel 62,863 70,065 73,540 74,313 72,360						
Veterans' Affairs, Department of Personal Services 814,854 863,494 962,028 913,688 970,417 Operating Expenses 292,656 283,967 154,002 132,490 136,638 Travel 21,612 15,009 30,384 29,582 25,108 Capital Outlay 2,754,807 1,122,641 308,115 65,951 18,537 Government Aid 721,202 838,330 750,508 1,120,091 1,158,542 4,605,131 3,123,441 2,205,037 2,261,802 2,309,233 Wheat Development, Utilization and Marketing Board, Nebraska Personal Services 167,529 146,310 141,105 161,257 194,216 Operating Expenses 940,573 927,079 792,860 816,438 821,964 Travel 62,863 70,065 73,540 74,313 72,360	Government Ald					
Personal Services 814,854 863,494 962,028 913,688 970,417 Operating Expenses 292,656 283,967 154,002 132,490 136,635 Travel 21,612 15,009 30,384 29,582 25,108 Capital Outlay 2,754,807 1,122,641 308,115 65,951 18,537 Government Aid 721,202 838,330 750,508 1,120,091 1,158,542 Wheat Development, Utilization and Marketing Board, Nebraska Personal Services 167,529 146,310 141,105 161,257 194,216 Operating Expenses 940,573 927,079 792,860 816,438 821,964 Travel 62,863 70,065 73,540 74,313 72,360		2,078,742,458	2,168,454,330	2,239,698,619	2,311,930,298	2,381,355,171
Operating Expenses 292,656 283,967 154,002 132,490 136,638 Travel 21,612 15,009 30,384 29,582 25,108 Capital Outlay 2,754,807 1,122,641 308,115 65,951 18,537 Government Aid 721,202 838,330 750,508 1,120,091 1,158,542 Wheat Development, Utilization and Marketing Board, Nebraska 2,205,037 2,261,802 2,309,233 Wheat Development, Utilization and Marketing Board, Nebraska 167,529 146,310 141,105 161,257 194,216 Operating Expenses 940,573 927,079 792,860 816,438 821,964 Travel 62,863 70,065 73,540 74,313 72,360						
Travel 21,612 15,009 30,384 29,582 25,108 Capital Outlay 2,754,807 1,122,641 308,115 65,951 18,537 Government Aid 721,202 838,330 750,508 1,120,091 1,158,542 4,605,131 3,123,441 2,205,037 2,261,802 2,309,233 Wheat Development, Utilization and Marketing Board, Nebraska Personal Services 167,529 146,310 141,105 161,257 194,216 Operating Expenses 940,573 927,079 792,860 816,438 821,964 Travel 62,863 70,065 73,540 74,313 72,360						
Capital Outlay 2,754,807 1,122,641 308,115 65,951 18,537 Government Aid 721,202 838,330 750,508 1,120,091 1,158,542 4,605,131 3,123,441 2,205,037 2,261,802 2,309,233 Wheat Development, Utilization and Marketing Board, Nebraska Personal Services 167,529 146,310 141,105 161,257 194,216 Operating Expenses 940,573 927,079 792,860 816,438 821,964 Travel 62,863 70,065 73,540 74,313 72,360					-	
Government Aid 721,202 838,330 750,508 1,120,091 1,158,542 4,605,131 3,123,441 2,205,037 2,261,802 2,309,233 Wheat Development, Utilization and Marketing Board, Nebraska Personal Services 167,529 146,310 141,105 161,257 194,216 Operating Expenses 940,573 927,079 792,860 816,438 821,964 Travel 62,863 70,065 73,540 74,313 72,360					-	
4,605,131 3,123,441 2,205,037 2,261,802 2,309,233 Wheat Development, Utilization and Marketing Board, Nebraska Personal Services 167,529 146,310 141,105 161,257 194,216 Operating Expenses 940,573 927,079 792,860 816,438 821,964 Travel 62,863 70,065 73,540 74,313 72,360		, ,			-	
Wheat Development, Utilization and Marketing Board, Nebraska Personal Services 167,529 146,310 141,105 161,257 194,216 Operating Expenses 940,573 927,079 792,860 816,438 821,964 Travel 62,863 70,065 73,540 74,313 72,360	Government Aid					
and Marketing Board, Nebraska Personal Services 167,529 146,310 141,105 161,257 194,216 Operating Expenses 940,573 927,079 792,860 816,438 821,964 Travel 62,863 70,065 73,540 74,313 72,360		4,605,131	3,123,441	2,205,037	2,261,802	2,309,233
Personal Services167,529146,310141,105161,257194,216Operating Expenses940,573927,079792,860816,438821,964Travel62,86370,06573,54074,31372,360	•					
Operating Expenses 940,573 927,079 792,860 816,438 821,964 Travel 62,863 70,065 73,540 74,313 72,360	0	167,529	146,310	141,105	161,257	194,216
Travel 62,863 70,065 73,540 74,313 72,360						821,964
	· · · · · · · · · · · · · · · · · · ·				-	72,360
		1,170,965	1,143,454	1,007,505	1,052,008	1,088,540

For the years ended June 30, 2010 through June 30, 2014

AGENCY	2010	2011	2012	2013	2014
Workers' Compensation Court, Nebraska					
Personal Services	3,802,174	3,887,630	3,845,895	3,713,406	3,883,514
Operating Expenses	908,308	1,896,883	1,636,508	1,438,818	1,377,375
Travel	40,700	33,557	45,636	31,622	35,547
Capital Outlay	-	45,506	100,655	32,818	3,699
Government Aid	 1,196,363	 1,073,815	1,102,681	 1,078,307	 952,275
	 5,947,545	 6,937,391	 6,731,375	 6,294,971	 6,252,410
STATE TOTALS					
Personal Services	2,073,622,020	2,077,513,703	2,097,049,014	2,113,027,836	2,195,690,105
Operating Expenses	1,991,497,943	2,108,321,976	2,200,921,710	2,271,312,465	2,410,179,625
Travel	48,205,443	48,639,449	54,195,114	56,124,955	57,765,690
Capital Outlay	655,743,312	503,841,218	567,816,949	689,903,102	649,128,600
Government Aid	 4,821,238,955	 5,063,702,831	1,957,186,277	 5,032,261,812	 5,136,682,322
	\$ 9,590,307,673	\$ 9,802,019,177	\$ 9,877,169,064	\$ 10,162,630,170	\$ 10,449,446,342

(1) Nebraska Tourism Commission was separated from Department of Economic Development on July 1, 2012.

(2) Operating Expenses shown for Retirement Systems consist chiefly of payments to retirees.

AGENCY	2010	2011	2012	2013	2014
Abstracters, Board of Examiners					
Cash	\$ 41,538	\$ 46,991	\$ 46,288	\$ 51,238	\$ 43,456
Accountability and Disclosure					
Commission, Nebraska	267 470	445 400	205 146	404.060	240 625
General Cash	367,179 168,728	415,120 118,041	385,146 144,410	421,360 118,313	348,635 186,443
Casil	535,907	533,161	529,556	539,673	535,078
	, <u> </u>	·	·	·	·,
Administrative Services	0 700 040	40.000.500		0,400,005	44,000,000
General	9,766,312	10,869,532	11,876,494	9,483,305	11,282,668
Cash Construction	35,212,523	33,438,943	28,147,385	31,508,532 3,162,478	24,241,518 1,630,936
Federal	9,130,696 718,046	5,304,655 3,104,004	11,800,902	489,601	440,903
	158,961,278	166,910,361	2,813,221 172,798,494	175,319,418	188,754,787
Revolving Trust	169,672,208	174,042,787	187,194,777	160,774,830	173,170,983
	383,461,063	393,670,282	414,631,273	380,738,164	399,521,795
Aeronautics, Department of					2 500 407
General	-	26 200 020	25,030,076	16 100 400	3,508,407 17,556,233
Cash Trust	22,737,094 1,353	26,200,939 968	25,030,076	16,109,409 764	17,556,233
nust	22,738,447	26,201,907	25,030,977	16,110,173	21,065,790
Anniaultura Damantaraat af					
Agriculture, Department of General	6,534,761	5,809,654	6,101,893	5,398,674	5,880,426
Cash	6,489,320	6,061,837	6,859,087	6,555,017	6,860,879
Federal	3,194,657	3,284,175	2,969,102	3,358,203	3,691,857
Revolving	521,411	518,640	496,466	498,071	561,097
	16,740,149	15,674,306	16,426,548	15,809,965	16,994,259
Agriculture, State Board of					
Cash	8,004,596	3,240,995	3,450,499	3,853,458	3,970,216
Trust	14,819,141	8,073,561			
	22,823,737	11,314,556	3,450,499	3,853,458	3,970,216
Arte Coursell Nationalise					
Arts Council, Nebraska	1 404 177	4 4 4 4 0 7 4	1 200 220	1 440 670	1 405 200
General Cash	1,484,177 308.620	1,441,871	1,290,330	1,448,673	1,405,208
Federal	961,780	1,226,045 916,546	325,500 875,626	891,429 746,558	538,336 732,366
	2,754,577	3,584,462	2,491,456	3,086,660	2,675,910
	<u>, , , , , , , , , , , , , , , , , </u>	, <u> </u>	<u> </u>	,	. <u> </u>
Attorney General	F 007 400	F F70 000	0 450 400	7010 150	0 50 4 000
General	5,867,408	5,578,992	6,458,182	7,312,453	6,504,908
Cash	944,416	899,674	896,662	909,731	1,637,532
Federal	1,249,826	1,295,789	1,377,852	1,031,556	914,596
Revolving Trust	1,006,270	1,006,883	1,048,231	861,079	886,271
Trust	527,952	810,646	100,322	86,407	9,639
	9,595,872	9,591,984	9,881,249	10,201,226	9,952,946

AGENCY	2010	2011	2012	2013	2014
Auditor of Public Accounts					
General	2,440,330	2,254,408	2,209,915	2,160,855	2,274,248
Cash	998,387	1,058,090	1,226,953	1,352,771	1,244,760
_	3,438,717	3,312,498	3,436,868	3,513,626	3,519,008
Banking and Finance, Department of					
Cash	6,023,326	6,053,429	6,008,983	6,401,568	6,863,571
Barber Examiners, Board of					
Cash	125,870	129,562	123,911	127,821	151,692
Blind and Visually Impaired, Commission for					
General	1,047,918	1,023,439	1,005,067	1,024,894	1,035,346
Cash	73,810	77,164	80,900	112,305	98,693
Federal Trust	3,638,789 17,556	3,694,110 32,800	3,463,460	3,666,310 592	4,077,157
	4,778,073	4,827,513	4,549,427	4,804,101	5,211,196
—		i			
Brand Committee, Nebraska Cash	3,987,303	4,032,677	4,020,691	4,040,810	4,058,637
Corn Development, Utilization and Marketing Board, Nebraska Cash	3,417,300	3,632,692	3,736,332	4,400,165	6,615,453
Federal	151,350	42,165			-
-	3,568,650	3,674,857	3,736,332	4,400,165	6,615,453
Correctional Services, Department of					
General	127,397,064	141,619,623	161,565,294	159,931,933	175,100,153
Cash	2,210,102	1,906,137	1,630,645	2,509,215	2,285,190
Construction	-	-	-	-	211,001
Federal Revolving	34,202,560 14,571,001	19,842,727 16,491,852	1,405,447 15,180,738	1,651,799 13,065,107	1,475,368 14,940,984
Trust	13,846,223	14,366,028	15,210,328	15,690,146	16,533,893
	192,226,950	194,226,367	194,992,452	192,848,200	210,546,589
Criminal Justice, Commission on					
Law Enforcement and					
General	9,955,436	11,433,849	6,234,552	5,172,762	6,286,420
Cash	1,387,370	991,723	1,248,787	1,631,891	1,295,123
Federal	8,479,607	10,064,718	11,068,168 18,551,507	9,218,156	6,476,522
—	19,822,413	22,490,290	18,551,507	16,022,809	14,058,065
Dairy Industry Development Board, Nebraska Cash	1,180,184	1,163,030	1,258,571	1,168,787	1,149,774
—	1,100,104	.,	.,200,011	.,	1,150,174
Deaf/Hard of Hearing, Commission for the General	814,453	760,963	810,889	732,892	807,051
Cash	13,022	25,516	25,572	13,417	52,926
—	827,475	786,479	836,461	746,309	859,977

AGENCY	2010	2011	2012	2013	2014
Dry Bean Commission					
Cash	283,794	346,848	309,427	298,118	339,126
-	, -		,	, -	, -
Economic Development, Department of (1)					
General	6,325,329	5,475,723	6,109,460	9,246,804	10,099,759
Cash	16,613,184	17,059,564	13,055,890	6,684,123	10,492,853
Federal	21,790,283	38,465,400	29,789,111	27,274,732	19,736,641
-	44,728,796	61,000,687	48,954,461	43,205,659	40,329,253
Education, State Department of					
General	1,051,481,283	1,019,780,739	1,024,084,084	1,065,217,991	1,124,314,875
Cash	6,466,257	5,993,174	9,974,433	12,049,625	11,321,171
Federal	410,640,878	529,936,716	424,864,378	356,893,187	332,503,281
Revolving	37,021	27,168	161,027	187,644	158,912
Trust	36,554,976	42,633,857	39,320,169	45,952,399	44,202,727
-	1,505,180,415	1,598,371,654	1,498,404,091	1,480,300,846	1,512,500,966
Educational Lands and Funds, Board of					
General	332,491	332,593	303,451	299,520	302,197
Cash	10,138,866	10,802,575	11,314,300	12,390,637	12,524,744
Trust	712,709	746,912	758,050	889,387	962,682
-	11,184,066	11,882,080	12,375,801	13,579,544	13,789,623
Educational Telecommunications					
Commission, Nebraska					
General	10,267,373	9,488,410	9,936,641	9,377,943	9,484,087
Cash	617,109	294,652	707,951	337,755	337,755
Construction	5,147,110	158,923	286,294	-	
Federal	253,474	182,932	-	-	
Trust	620,249	399,971	438,406	393,400	431,866
-	16,905,315	10,524,888	11,369,292	10,109,098	10,253,708
Electrical Board, Nebraska					
Cash	1,496,681	1,489,115	1,434,732	1,471,711	1,537,862
Energy Agency					
Cash	845,041	522,088	454,749	428,836	401,681
Federal	17,353,645	38,106,054	36,778,763	16,770,222	6,997,099
Trust	3,665,870	5,203,335	10,005,868	11,331,916	7,832,255
_	21,864,556	43,831,477	47,239,380	28,530,974	15,231,035
Engineers and Architects, Board of					
Examiners for Professional					
Cash	645,911	585,617	578,488	608,960	594,568

AGENCY	2010	2011	2012	2013	2014
Environmental Quality, Department of					
General	6,740,260	8,666,911	5,451,028	5,745,683	5,469,497
Cash	27,289,380	22,365,884	24,566,587	30,378,757	23,658,564
Federal	62,297,286	38,230,725	24,878,614	31,113,904	29,037,184
Trust	16,801,527	34,457,978	29,968,905	18,225,344	19,611,972
	113,128,453	103,721,498	84,865,134	85,463,688	77,777,217
Equal Opportunity Commission					
General	1,216,032	1,201,913	1,109,476	1,109,621	1,033,881
Federal	712,854	583,796	604,448	590,553	681,225
	1,928,886	1,785,709	1,713,924	1,700,174	1,715,106
Ethanol Board, Nebraska					
Cash	537,344	547,142	465,213	545,644	542,265
	537,344	547,142	465,213	545,644	542,265
Fire Marshal, State					
General	4,145,643	4,163,069	3,902,822	4,066,909	4,164,630
Cash	1,011,194	930,422	977,924	1,034,321	1,041,780
Federal	541,146	668,710	641,279	527,424	766,164
	5,697,983	5,762,201	5,522,025	5,628,654	5,972,574
Foster Care Review Board, State					
General	1,369,148	1,337,579	1,431,078	1,287,648	1,497,590
Cash	1,182	-	1,535	1,538	911
Federal	316,779	268,315	301,354	372,437	333,286
Trust	676	388	548	777	-
	1,687,785	1,606,282	1,734,515	1,662,400	1,831,787
Game and Parks Commission					
General	12,157,259	11,120,038	10,908,593	10,490,302	11,866,216
Cash	60,642,530	64,429,708	62,034,619	73,685,085	76,915,136
Federal	8,993,155	8,342,241	10,964,214	9,146,087	10,923,082
	81,792,944	83,891,987	83,907,426	93,321,474	99,704,434
Geologists, Board of					
Cash	24,801	29,684	31,119	23,597	25,866
Governor					
General	1,746,798	1,640,936	1,684,164	1,661,406	1,650,254
Grain Sorghum Development,					
Utilization and Marketing Board					
Cash	126,096	134,083	144,883	134,539	121,034

AGENCY	2010	2011	2012	2013	2014
Health and Human Services, Department of					
General	1,087,163,506	1,115,573,011	1,235,755,799	1,322,214,120	1,377,552,380
Cash	136,248,039	130,788,509	141,125,218	147,379,052	147,145,864
Construction	384,441	-	131,720	1,296,984	116,423
Federal	1,607,722,453	1,558,419,766	1,440,704,593	1,501,270,457	1,506,024,609
Trust	1,146,015	978,029	1,081,103	952,460	1,012,656
	2,832,664,454	2,805,759,315	2,818,798,433	2,973,113,073	3,031,851,932
Historical Society, Nebraska State					
General	4,393,996	4,211,688	3,855,993	3,693,301	4,028,135
Cash	1,169,091	1,381,408	1,265,800	1,611,389	1,665,306
Construction	3,269,755	662,068	-	-	-
Federal	960,672	1,209,917	701,677	856,328	841,502
Trust	3,678	747	6,646	238	39,393
	9,797,192	7,465,828	5,830,116	6,161,256	6,574,336
Indian Affairs, Commission on					
General	200,274	190,895	158,428	176,957	190,532
Cash	-	20,119	9,595	1,594	12,332
Federal	-	-	33,502	45,499	-
	200,274	211,014	201,525	224,050	202,864
Industrial Relations, Commission of					
General	265,865	276,478	287,662	249,831	257,509
Insurance, Department of					
Cash	10,278,630	8,608,686	8,464,686	9,547,179	10,357,606
Federal	1,722,479	2,710,317	2,928,372	2,693,211	1,757,092
Trust	7,024,245	4,186,043	9,291,000	5,690,082	6,502,016
	19,025,354	15,505,046	20,684,058	17,930,472	18,616,714
Investment Council, Nebraska					
Cash	2,035,526	2,267,618	2,348,663	2,183,176	2,264,066
Labor, Department of					
General	548,395	368,533	367,514	564,452	779,319
Cash	1,461,732	1,272,669	4,133,900	1,156,856	1,673,145
Federal	43,962,018	44,437,187	42,394,482	41,927,232	34,303,568
Trust	1,451,244	1,134,505	1,390,347	1,203,376	1,090,924
	47,423,389	47,212,894	48,286,243	44,851,916	37,846,956
Land Surveyors, State					
Board of Examiners for					
Cash	18,557	17,202	17,369	16,966	15,807
		,===	,		
Landscape Architects, State Board of Cash	18,625	19,825	21,359	22,059	20,316
Casil	10,020	19,020	21,009	22,009	20,310

AGENCY	2010	2011	2012	2013	2014
Latino-American Commission					
General	167,172	198,121	192,100	185,367	200,419
Cash	4,065	-	-	-	-
	171,237	198,121	192,100	185,367	200,419
Legislative Council					
General	17,929,282	17,454,209	17,117,261	17,193,696	17,877,711
Cash	217,214	73,168	57,356	47,966	88,753
Federal		261	-		-
	18,146,496	17,527,638	17,174,617	17,241,662	17,966,464
Library Commission, Nebraska					
General	3,870,881	3,589,724	3,237,165	3,480,467	3,315,676
Cash	193,364	337,224	607,150	300,861	76,003
Federal	1,307,327	1,865,701	2,650,709	2,232,902	2,024,843
Trust	1,899	812	15,019	414	405
	5,373,471	5,793,461	6,510,043	6,014,644	5,416,927
Lieutenant Governor					
General	135,499	138,581	130,421	118,621	109,998
Liquor Control Commission, Nebraska					
General	929,595	886,772	890,537	924,808	937,878
Cash	39,447	30,172	16,757	73,050	59,405
	969,042	916,944	907,294	997,858	997,283
Military, Department of					
General	4,822,336	5,347,764	7,011,949	7,664,114	7,259,467
Cash	2,263,129	1,065,216	1,055,665	2,777,904	1,602,294
Construction	21,051	342,723	631,325	654,009	35,536
Federal	67,207,841	84,421,441	83,970,409	81,754,027	75,718,988
	74,314,357	91,177,144	92,669,348	92,850,054	84,616,285
Motor Vehicle Industry Licensing					
Board, Nebraska					
Cash	649,983	637,692	689,311	651,597	680,428
Motor Vehicles, Department of					
Cash	20,077,603	25,927,897	21,543,824	17,771,332	18,965,061
Federal	320,907	257,117	467,384	932,736	371,310
	20,398,510	26,185,014	22,011,208	18,704,068	19,336,371
Natural Resources, Department of					
General	18,365,761	15,187,834	15,537,832	15,531,841	18,507,532
Cash	2,158,895	3,187,233	1,827,918	4,336,488	12,176,256
Federal	459,273	758,273	609,872	602,258	537,385
	20,983,929	19,133,340	17,975,622	20,470,587	31,221,173
			,		

AGENCY	2010	2011	2012	2013	2014
Oil and Gas Conservation Commission,					
Nebraska					
Cash	571,238	540,390	593,522	641,601	720,314
Federal	93,986	90,062	81,862	80,560	83,945
Trust -		<u> </u>		3,040	-
-	665,224	630,452	675,384	725,201	804,259
Pardons, Board of					
General	756,922	766,326	773,716	788,483	795,162
Postsecondary Education,					
Coordinating Commission for					
General	8,200,786	8,071,915	8,101,331	7,586,948	8,992,551
Cash	6,940,407	7,975,336	8,289,356	8,122,433	10,406,458
Federal	1,213,003	1,550,967	1,668,476	1,999,584	1,819,302
Trust	163	5,391	-		19,855
-	16,354,359	17,603,609	18,059,163	17,708,965	21,238,166
Power Review Board , Nebraska					
Cash	305,901	346,938	466,264	451,081	513,299
Public Accountancy, Nebraska State Board of					
Cash	439,245	381,320	366,664	384,288	370,087
Public Advocacy, Commission on					
Cash _	3,735,769	3,608,044	3,535,313	3,330,708	3,602,028
Public Service Commission					
General	2,396,532	2,358,365	2,318,704	2,220,254	2,259,734
Cash	58,213,286	63,491,927	56,346,186	60,847,134	56,550,440
Federal	1,339,102	641,687	713,247	837,374	835,504
Trust	2,294,497		-	-	27,431
-	64,243,417	66,491,979	59,378,137	63,904,762	59,673,109
Racing Commission, State					
General	-	-	-	-	15,000
Cash	843,861	825,024	726,831	591,942	627,707
Real Property Appraiser Board					
Cash	283,872	180,567	281,476	281,731	342,791
Real Estate Commission, State				4 4 4 6 6 6 7	
Cash _	1,073,676	1,146,613	1,056,789	1,119,927	1,121,437
Retirement Systems, Public Employees'					
General	25,589,490	27,420,010	28,354,698	29,991,325	24,290,810
Cash	6,485,227	5,456,926	4,457,393	4,216,469	4,265,881
Trust	446,936,866	507,382,171	552,407,193	603,547,856	650,328,411
-	479,011,583	540,259,107	585,219,284	637,755,650	678,885,102
-		0.0,200,107			010,000,102

Revenue, Department of General Cash	95,907,151 135,426,282 40,451,798 271,785,231	96,697,278 136,966,410	93,770,644	01 500 227	
General	40,451,798	136,966,410		01 500 007	
Cash	40,451,798			91,599,227	89,827,870
			137,061,149	135,682,851	138,936,697
Trust	271,785,231	42,168,786	45,177,102	52,126,309	52,937,610
	<u> </u>	275,832,474	276,008,895	279,408,387	281,702,177
Roads, Department of					
General	-	497	-	-	-
Cash	60,249,607	596,648,827	689,559,380	755,030,171	762,316,054
Federal	4,134,963	5,878,495	-	-	-
Revolving	681,554	1,069,816			-
0	65,066,124	603,597,635	689,559,380	755,030,171	762,316,054
Secretary of State					
General	438,613	419,520	470,361	426,571	777,620
Cash	5,115,381	5,090,084	5,384,585	4,780,121	5,265,832
Federal	99,833	59,667	63,446	49,194	10,835
Revolving	916,836	867,299	802,434	731,579	767,848
	6,570,663	6,436,570	6,720,826	5,987,465	6,822,135
State Colleges					
General	51,072,397	47,819,323	45,585,445	46,910,871	50,716,326
Cash	24,215,634	26,705,412	32,328,065	34,985,684	35,299,374
Construction	1,931,075	1,599,570	-	2,872,200	11,327,801
Federal	31,429,628	46,715,985	46,811,555	47,207,950	44,693,152
Revolving	8,647,269	8,381,794	8,807,121	9,580,266	10,422,230
Trust	16,574,446	4,080,399	5,031,672	5,842,608	10,148,581
	33,870,449	135,302,483	138,563,858	147,399,579	162,607,464
State Patrol, Nebraska					
General	51,340,433	53,591,488	56,747,542	55,844,035	55,861,902
Cash	14,329,297	14,978,475	13,729,001	13,331,268	13,331,931
Federal	8,062,584	10,226,739	7,924,994	6,917,179	6,095,411
Revolving	764,100	679,662	859,575	1,073,224	898,266
	74,496,414	79,476,364	79,261,112	77,165,706	76,187,510
State Treasurer					
General	19,316,333	18,562,490	1,228,760	1,325,860	1,211,664
Cash	8,506,981	7,647,631	5,815,608	8,578,203	8,822,058
Federal	1,949,297	1,833,681	1,580,064	1,652,163	1,619,642
Trust	20,535,649	16,977,956	16,459,633	16,461,944	20,751,255
	50,308,260	45,021,758	25,084,065	28,018,170	32,404,619
Supreme Court	00 707 744	00 407 470	70.007.000	70 007 000	400 000 007
General	68,767,741	68,487,472	73,307,838	78,667,206	108,933,097
Cash	16,051,512	18,215,711	13,850,064	12,453,679	12,175,644
Federal	1,135,798	1,228,177	1,633,243	2,179,470	943,260
	85,955,051	87,931,360	88,791,145	93,300,355	122,052,001

AGENCY	2010	2011	2012	2013	2014
Tax Equalization and Review					
Commission					
General	856,593	853,601	684,623	687,269	719,697
Cash	30,069	918	83,062	71,773	87,385
	886,662	854,519	767,685	759,042	807,082
Technical Community Colleges, Nebraska Coordinating Commission for					
General	86,966,256	86,758,025	86,758,025	87,870,147	91,384,953
Tourism Commission, Nebraska (1)				240.257	207 675
General Cash	-	-	-	348,357 4,062,478	387,673 3,875,235
Cash				4,410,835	4,262,908
				1,110,000	1,202,000
University of Nebraska					
General	500,208,316	501,008,868	499,083,784	510,434,146	538,806,115
Cash	292,758,312	323,091,140	364,400,402	381,564,284	396,381,932
Construction	-	800,914	802,085	2,232,717	8,716,472
Federal	341,094,245	503,339,663	498,098,090	494,519,072	465,490,787
Revolving	446,624,052	459,544,682	494,949,831	481,744,266	519,765,257
Trust	498,057,533	380,669,063	382,364,427	441,435,813	452,194,608
	2,078,742,458	2,168,454,330	2,239,698,619	2,311,930,298	2,381,355,171
Veterans' Affairs, Department of					
General	926,750	1,044,916	1,121,481	1,069,760	1,125,691
Cash	-		8,000	6,000	25,000
Construction	23,670	-	-	-	_0,000
Federal	2,933,509	1,240,196	325,048	65,951	
Trust	721,202	838,329	750,508	1,120,091	1,158,542
	4,605,131	3,123,441	2,205,037	2,261,802	2,309,233
Nheat Development, Utilization					
and Marketing Board, Nebraska					
Cash	1,170,965	1,143,454	1,007,505	1,052,008	1,088,540
Workers' Compensation Court, Nebraska	1 700 501	E 044 000		E 400 044	F 050 000
Cash	4,703,531	5,814,280	5,583,712	5,166,041	5,258,068
Federal	47,388	46,163	43,644	49,350	41,340
Trust	1,196,626	1,076,948	1,104,019	1,079,580	953,002
	5,947,545	6,937,391	6,731,375	6,294,971	6,252,410

For the years ended June 30, 2010 through June 30, 2014

AGENCY	2010	2011	2012	2013	2014
STATE TOTALS					
GENERAL	3,312,993,529	3,321,699,066	3,445,708,172	3,589,359,662	3,791,438,877
CASH	1,638,346,832	1,611,724,106	1,738,428,000	1,846,458,467	1,876,892,582
CONSTRUCTION	19,907,798	8,868,853	13,652,326	10,218,388	22,038,169
FEDERAL	2,692,692,421	2,963,960,585	2,686,199,706	2,650,723,226	2,561,999,206
REVOLVING	632,730,792	655,498,157	695,103,917	683,060,654	737,155,652
TRUST	1,293,636,301	 1,240,268,410	 1,298,076,943	 1,382,809,773	 1,459,921,856
	\$ 9,590,307,673	\$ 9,802,019,177	\$ 9,877,169,064	\$ 10,162,630,170	\$ 10,449,446,342

(1) Nebraska Tourism Commission was separated from Department of Economic Development on July 1, 2012.

AGENCY	2010	2011	2012	2013	2014
Abstracters, Board of Examiners					
Cash	\$\$	24,617 \$	24,637 \$	26,026 \$	25,837
Accountability and Disclosure					
Accountability and Disclosure Commission, Nebraska					
General	331,961	380,253	334,679	374,934	305,516
Cash	168,445	117,326	143,732	116,056	183,048
Cult	500,406	497,579	478,411	490,990	488,564
Administrative Services					
General	4,394,975	4,170,623	4,166,450	3,914,283	4,182,467
Cash	1,338,659	965,042	694,756	651,685	742,250
Revolving	35,489,972	34,834,990	35,627,541	34,535,995	34,870,358
	41,223,606	39,970,655	40,488,747	39,101,963	39,795,075
Aeronautics, Department of					
Cash	1,838,283	1,675,147	1,630,796	1,493,816	1,525,480
Agriculture, Department of					
General	4,894,582	4,433,190	4,261,154	4,051,654	4,144,315
Cash	3,308,952	3,287,416	3,578,367	3,338,152	3,520,605
Federal	1,545,812	1,483,328	1,324,177	1,417,976	1,647,312
Revolving	426,858	443,915	386,033	359,877	344,776
	10,176,204	9,647,849	9,549,731	9,167,659	9,657,008
Arts Council, Nebraska					
General	476,320	430,391	401,319	429,000	385,781
Cash	-	-	-	-	25,514
Federal	130,726	174,281	196,648	161,997	187,331
	607,046	604,672	597,967	590,997	598,626
Attorney General					
General	4,614,844	4,278,647	4,430,076	4,961,552	4,955,207
Cash	608,947	562,908	596,460	617,105	1,267,303
Federal	978,360	1,128,446	1,203,267	841,382	783,647
Revolving	973,596	978,337	1,019,605	860,320	885,338
Trust	7 175 7/7	<u> </u>		7,733	7 901 405
	7,175,747	6,948,338	7,249,408	7,288,092	7,891,495
Auditor of Public Accounts					
General	2,258,417	2,052,222	2,003,025	1,942,935	2,052,316
Cash	984,119	1,036,344	1,202,508	1,326,091	1,222,358
	3,242,536	3,088,566	3,205,533	3,269,026	3,274,674
Banking and Finance, Department of					
Cash	4,989,480	4,862,316	4,668,295	4,725,438	5,081,619
Barber Examiners, Board of					
Cash	110,440	107,537	106,566	107,400	129,271
	-, -	7	,		-,

Cash 27,233 30,275 19,979 19,889 35811 Federal 2,389,751 2,158,444 2,061,398 1,925,114 1,966,17 Brand Committee, Nebraska 2,389,751 2,786,998 2,682,957 2,597,086 2,685,18 Com Development, Uilization and Marketing Board, Nebraska 3,343,993 3,298,846 3,362,214 3,308,604 3,410,70 Corn Development, Uilization and Marketing Board, Nebraska 503,101 467,265 492,594 504,631 523,99 Correctional Services, Department of General 84,744,461 97,422,325 115,186,273 113,803,224 121,789,42 Trust 800,635 759,219 452,522 827,309 881,042 Trust 800,635 759,219 452,625 422,304 417,430 482,642 1,609,70 Cash 337,668 403,670 1,709,479 1,436,442 1,609,70 Cash 337,668 403,670 4451,17 630,230 652,938 Correnal 1,933,178 1,790,057	AGENCY	2010	2011	2012	2013	2014
General 443,977 598,229 601,042 652,356 633,64 Cash 27,293 30,275 19,979 19,869 35,61 Federal 2,389,751 2,158,404 2,061,936 1,925,141 1,965,17 Committee, Nebraska 2,389,293 3,239,846 3,362,214 3,308,604 3,410,70 Correctional Services, Department of and Marketing Board, Nebraska 503,101 467,265 492,594 504,631 523,99 Correctional Services, Department of General 84,744,461 97,422,325 115,186,273 113,803,224 121,799,42 Trust 80,033 759,219 855,252 827,393 4,812,24 Trust 80,033 759,219 855,252 827,393 4,812,24 Geark 3,37,668 403,670 1,709,479 1,436,442 1,609,70 Cash 2,809,160 2,809,160 2,809,162 2,571,379 522,966 550,38 Cash 477,402 489,97 4,62,65 422,494 477,402	Blind and Visually Impaired, Commission for					
Federal 2.389.751 2.158.494 2.061.936 1.925.141 1.966.17 Brand Committee, Nebraska Cash 3.243.993 3.296.846 3.362.214 3.306.604 3.410.70 Com Development, Uilization and Markeling Board, Nebraska Cash 503.101 467.265 492.594 504.631 523.99 Correctional Services, Department of General 64.744.461 97.422.325 113.003.224 121.789.42 Correctional Services, Department of General 94.744.461 97.422.325 113.003.224 121.789.42 Trust 800.035 759.219 859.252 627.398 881.02 Trust 800.035 759.219 859.252 627.398 881.02 Cash 397.668 403.670 446.117 630.230 662.22 Federal 1.933.178 1.790.057 1.709.479 1.436.442 1.609.70 Cash 397.668 403.670 446.117 630.230 662.22 Federal 1.933.178 1.790.657 1.709.479 1.436.442 1.609.70 Cash		463,977	598,229	601,042	652,356	683,190
2.881,021 2.786,998 2.682,957 2.597,086 2.685,18 Brand Committee, Nebraska Cash 3.343,993 3.296,846 3.362,214 3.306,604 3.410,70 Com Development, Utilization and Marketing Board, Nebraska Cash 503,101 467,265 492,594 504,631 523,99 Correctional Services, Department of General 84,744,461 97,422,325 115,186,273 113,903,224 121,789,42 Federal 33,614,432 19,076,997 702,258 927,857 733,66 Revolving 4,805,671 4,570,625 477,4303 4,613,298 4,942,44 Trust 800,636 759,219 856,262 827,309 881,02 Criminal Justice, Commission on Law Enforcement and General 1,933,176 1,709,057 1,709,479 1,436,442 1,609,70 Cash -	Cash	27,293	30,275	19,979	19,589	35,814
Brand Committee, Nebraska Cash 3,343,993 3,296,846 3,362,214 3,306,604 3,410,70 Corn Development, Utilization and Marketing Board, Nebraska Cash 503,101 467,265 492,594 504,631 523,99 Correctional Services, Department of General 64,744,461 97,422,325 115,186,273 113,803,224 121,789,42 Federal 33,614,432 19,076,887 702,256 827,897 733,56 Revolving 4,985,671 4,570,625 4,774,303 4,613,298 4,942,64 Trust 800,653 759,219 859,252 827,399 881,02 Criminal Justice, Commission on Law Enforcement and 64,6117 630,230 652,22 Federal 1,933,178 1,790,067 1,709,479 1,436,442 1,609,70 Cash 397,968 403,670 442,164 2,762,69 2,578,441 2,544,164 2,762,69 Deal/Hard of Hearing, Commission for the General 674,063 553,982 571,379 522,986 550,38 Cash 40,256 40,400	Federal	2,389,751	2,158,494	2,061,936	1,925,141	1,966,178
Cash 3,343,993 3,288,846 3,362,214 3,308,604 3,410,70 Com Development, Utilization and Marketing Board, Nebraska Cash 503,101 467,265 492,594 504,631 523,99 Correctional Services, Department of General 84,744,461 97,422,325 115,186,273 113,803,224 121,789,42 Federal 34,614,432 19,076,967 700,2258 827,309 881,02 Trust 800,635 759,219 859,252 827,309 881,02 Commission on Law Enforcement and Oeneral 1,933,178 1,790,057 1,709,479 1,436,442 1,609,70 Cash 397,968 403,670 446,117 630,230 662,82 Federal 2,809,169 2,646,992 2,578,441 2,765,20 Deat/Hard of Hearing, Commission for the General 674,063 553,982 571,379 522,986 550,38 Cash 40,256 40,400 38,871 40,351 40,73 Economic Development, Department of (1) 2 2,744,749 2,709,934 2,947,04		2,881,021	2,786,998	2,682,957	2,597,086	2,685,182
Corn Development, Utilization and Marketing Board, Nebraska Cash 503,101 467,265 492,594 504,631 523,99 Correctional Services, Department of General 84,744,461 97,422,325 115,166,273 113,803,224 121,759,42 Federal 33,614,432 19,076,987 702,258 927,857 733,56 Revolving 4,895,671 4,570,625 4,774,303 4,613,298 4,942,64 Trust 800,635 759,219 559,252 827,309 881,02 Criminal Justice, Commission on Law Enforcement and General 1,933,178 1,790,057 1,709,479 1,436,442 1,609,70 Cash 397,968 403,670 446,117 630,230 652,82 Federal 1,933,178 1,790,057 1,709,479 1,436,442 1,609,70 Cash 397,968 403,670 446,117 630,230 652,82 Federal 1,933,178 1,790,057 1,709,479 1,436,442 1,609,70 Cash 397,968 403,670 442,845 477,492 2,578,441	•					
and Markeiing Board, Nebraska Cash 503,101 467,265 492,594 504,631 523,99 Correctional Services, Department of General 84,744,461 97,422,325 115,186,273 113,803,224 121,789,42 Federal 33,614,432 19,076,987 702,289 927,867 733,56 Revolving 4,885,671 4,570,625 4,774,303 4,613,298 4,982,646 Trust 800,635 759,219 859,252 827,309 881,02 Criminal Justice, Commission on Law Enforcement and General 1,933,178 1,790,057 1,709,479 1,436,442 1,609,70 Cash 397,966 403,670 446,117 630,230 682,82 Federal 1,933,178 1,790,057 1,709,479 1,436,442 1,609,70 Cash 397,966 403,670 446,117 630,230 682,82 Federal 0,256,6592 2,578,441 2,544,164 2,755,50 Cash - - - - - General 674,063 553,982<	Cash	3,343,993	3,298,846	3,362,214	3,308,604	3,410,701
Correctional Services, Department of General 84,744,461 97,422,325 115,186,273 113,803,224 121,789,42 Federal 33,614,432 19,076,987 702,258 927,857 733,56 Revolving 4,895,671 4,570,625 4,774,303 4,413,298 4,394,264 Trust 800,635 759,219 859,252 827,309 881,02 124,055,199 121,829,156 121,522,086 120,171,688 128,346,65 Criminal Justice, Commission on Law Enforcement and General 1,933,178 1,790,057 1,709,479 1,436,442 1,609,70 Cash 397,968 400,670 446,117 630,230 652,82 Federal 476,023 452,865 4222,845 477,492 489,97 2,809,169 2,646,592 2,578,441 2,544,164 2,752,50 Deat/Hard of Hearing, Commission for the General 674,063 553,982 571,379 522,986 550,38 Cash	•					
General 84,744,461 97,422,325 115,186,273 113,803,224 121,783,42 Federal 33,614,432 19,070,807 702,258 927,857 733,36 Revolving 4,895,671 4,570,625 4,774,303 4,613,298 4,94,244 Trust 800,635 759,219 859,252 827,309 881,02 Criminal Justice, Commission on 124,055,199 121,829,166 121,522,086 120,171,688 128,346,659 Criminal Justice, Commission on 1,933,178 1,790,057 1,709,479 1,436,442 1,609,70 Cash 337,968 403,670 446,117 630,230 662,429 Federal 478,023 452,865 422,845 477,492 489,97 Cash - - - - - 4,60 General 674,063 553,982 571,379 522,986 550,38 Cash 40,256 40,400 38,871 40,351 40,73 Economic Development, Department of (1) General	Cash	503,101	467,265	492,594	504,631	523,991
Federal 33,614,432 19,076,987 702,258 927,857 733,56 Revolving 4,895,671 4,570,625 4,774,303 4,613,298 4,942,44 Trust 800,635 759,219 121,322,086 120,171,688 128,346,65 Criminal Justice, Commission on 124,055,199 121,329,156 121,522,086 120,171,688 128,346,65 General 1,933,178 1,790,057 1,709,479 1,436,442 1,609,70 Cash 397,968 403,670 446,117 630,230 652,82 Federal 478,023 452,865 422,845 477,492 499,97 2,809,169 2,646,592 2,578,441 2,544,164 2,752,50 Deat/Hard of Hearing, Commission for the General 674,063 553,982 571,379 522,986 550,38 Cash 40,256 40,400 38,871 40,351 40,73 Economic Development, Department of (1) General 2,744,749 2,709,934 2,947,04 Cash 1,308,815 <td< td=""><td>Correctional Services, Department of</td><td></td><td></td><td></td><td></td><td></td></td<>	Correctional Services, Department of					
Revolving Trust 4,895,671 800,635 4,570,625 759,219 4,774,303 859,252 4,613,298 827,309 4,942,64 881,02 Criminal Justice, Commission on Law Enforcement and General 1,24,055,199 121,829,156 121,522,086 120,171,688 128,346,65 Criminal Justice, Commission on Law Enforcement and General 1,933,178 1,709,057 1,709,479 1,436,442 1,609,70 Cash 397,968 402,845 477,492 449,97 Pederal 478,023 452,866 422,845 477,492 Cash 397,968 403,670 446,117 630,230 652,82 Deat/Hard of Hearing, Commission for the General 674,063 553,982 571,379 522,986 550,38 Cash 40,256 40,400 38,871 40,351 40,73 Economic Development, Department of (1) General 2,938,115 2,912,213 2,744,749 2,709,934 2,947,04 Cash 1,308,815 1,076,827 1,042,560 375,313 329,25 Federal 916,520 843,064 911,190 907,192	General		97,422,325	115,186,273	113,803,224	121,789,426
Trust 800,635 759,219 859,252 827,309 881,02 124,055,199 121,829,156 121,522,086 120,171,688 128,346,65 Criminal Justice, Commission on Law Enforcement and General 1,933,178 1,790,057 1,709,479 1,436,442 1,609,70 Cash 397,968 403,670 446,117 630,230 652,82 Federal 2,809,169 2,646,592 2,578,441 2,544,164 2,752,50 Deal/Hard of Hearing, Commission for the General 674,063 553,982 571,379 522,986 550,38 Cash - - - - 4,60 General 2,938,115 2,912,213 2,744,749 2,709,934 2,947,04 Cash 40,256 40,400 38,871 40,351 40,73 Economic Development, Department of (1) General 916,520 843,064 911,190 907,192 848,18 5,163,450 4,832,104 4,688,499 3,992,439 4,124,48 Education, State Department of 9,499,022		, ,			-	733,568
124,055,199 121,829,156 121,522,086 120,171,688 128,346,65 Criminal Justice, Commission on Law Enforcement and General 1,933,178 1,790,057 1,709,479 1,436,442 1,609,70 Cash 397,968 403,670 446,117 630,230 662,82 Federal 478,023 452,865 422,845 477,492 489,97 Cash 2,809,169 2,646,592 2,578,441 2,544,164 2,752,50 Deat/Hard of Hearing, Commission for the General 674,063 553,982 571,379 522,986 550,38 Cash - - - - 4,60 Cash 40,256 40,400 38,871 40,351 40,73 Economic Development, Department of (1) General 2,709,934 2,947,04 Cash 40,256 40,400 38,871 40,351 40,73 Education, State Department of (1) General 2,947,04 4,688,499 3,992,439 4,124,48 Education, State Department of 9,699,002 9,999,207	6			, ,		4,942,640
Criminal Justice, Commission on Law Enforcement and General 1,933,178 1,790,057 1,709,479 1,436,442 1,609,70 Cash 397,968 403,670 446,117 630,230 652,82 Federal 478,023 452,865 422,845 477,492 489,97 Cash 2,809,169 2,646,592 2,578,441 2,544,164 2,752,50 Deal/Hard of Hearing, Commission for the General 674,063 553,982 571,379 522,986 550,38 Cash - - - - 4,60 General 674,063 553,982 571,379 522,986 550,38 Cash - - - - 4,60 General 674,063 553,982 571,379 522,986 554,982 Dry Bean Commission - - - - 4,60 Cash 40,256 40,400 38,871 40,351 40,73 Economic Development, Department of (1) - - - - -	Trust	· •			· · · · · · · · · · · · · · · · · · ·	881,021
Law Enforcement and General 1,933,178 1,790,057 1,709,479 1,436,442 1,609,70 Cash 397,968 403,670 446,117 630,230 652,82 Federal 478,023 452,865 422,845 477,492 489,97 2,809,169 2,646,592 2,578,441 2,544,164 2,752,50 Deat/Hard of Hearing, Commission for the General 674,063 553,982 571,379 522,986 550,38 Cash 4,60 674,063 553,982 571,379 522,986 5564,98 Dry Bean Commission Cash 40,256 40,400 38,871 40,351 40,73 Economic Development, Department of (1) General 2,938,115 2,912,213 2,744,749 2,709,934 2,947,04 Cash 1,308,815 1,076,827 1,042,560 375,313 329,255 Federal 916,520 843,064 911,190 907,192 848,18 5,163,450 4,832,104 4,698,499 3,992,439 4,124,48 Education, State Department of General 9,499,022 9,999,207 6,532,524 8,325,691 8,672,76 Cash 548,792 517,984 1,057,182 1,024,499 563,855 Federal 9,499,022 9,999,207 6,532,524 8,325,691 8,672,76 Cash 548,792 517,984 1,057,182 1,024,499 563,85 Federal 9,499,022 9,999,207 6,532,524 8,325,691 8,672,76 General 9,499,022 9,999,207 6,532,524 8,325,691 8,672,76 General 2,3751,391 23,108,356 25,401,100 21,940,783 23,660,97 33,799,205 33,625,547 32,990,80 31,299,973 32,897,59 Educational Lands and Funds, Board of General 300,638 299,019 270,351 264,835 266,13 Cash 1,828,178 1,864,861 1,914,558 1,779,203 1,824,34		124,055,199	121,829,156	121,522,086	120,171,688	128,346,655
Cash 397,968 403,670 446,117 630,230 652,82 Federal 478,023 452,865 422,845 477,492 489,97 2,809,169 2,646,592 2,578,441 2,544,164 2,752,50 Deat/Hard of Hearing, Commission for the General 674,063 553,982 571,379 522,986 550,38 Cash - - - 4,60 - - - 4,60 Dry Bean Commission Cash 40,256 40,400 38,871 40,351 40,73 Economic Development, Department of (1) General 2,938,115 2,912,213 2,744,749 2,709,934 2,947,04 Cash 40,256 40,400 38,871 40,351 40,73 Economic Development, Department of (1) General 2,938,115 2,912,213 2,744,749 2,709,934 2,947,04 Cash 1,308,815 1,076,827 1,042,560 375,313 329,25 Federal 916,520 843,064 911,190 907,192 848,188 5,163,450 <td></td> <td></td> <td></td> <td></td> <td></td> <td></td>						
Federal 478,023 452,865 422,845 477,492 489,97 2,809,169 2,646,592 2,578,441 2,544,164 2,752,50 Deal/Hard of Hearing, Commission for the General 674,063 553,982 571,379 522,986 550,38 Cash - - - - 4,60 674,063 553,982 571,379 522,986 554,98 Dry Bean Commission Cash 40,256 40,400 38,871 40,351 40,73 Economic Development, Department of (1) General 2,938,115 2,912,213 2,744,749 2,709,934 2,947,04 Cash 1,308,815 1,076,827 1,042,560 375,313 329,25 Federal 916,520 843,064 911,190 907,192 848,18 Education, State Department of General 9,499,022 9,999,207 6,532,524 8,325,691 8,672,76 Cash 548,792 517,984 1,057,182 1,024,499 563,855 Federal 9,499,022 9,999,207 6,532,524	General	1,933,178	1,790,057	1,709,479	1,436,442	1,609,703
$ \begin{array}{ c c c c c c c c c c c c c c c c c c c$	Cash	397,968	403,670	446,117	630,230	652,829
Deat/Hard of Hearing, Commission for the General 674,063 553,982 571,379 522,986 550,38 Cash - - - 4,60 Gray - - 4,60 Dry Bean Commission 674,063 553,982 571,379 522,986 554,98 Dry Bean Commission - - - 40,256 40,400 38,871 40,351 40,73 Economic Development, Department of (1) - - - - - - - - 40,256 40,400 38,871 40,351 40,73 Economic Development, Department of (1) - <t< td=""><td>Federal</td><td>· •</td><td>452,865</td><td> ,</td><td>·</td><td>489,974</td></t<>	Federal	· •	452,865	,	·	489,974
General 674,063 553,982 571,379 522,986 550,38 Cash - - - - 4,60 674,063 553,982 571,379 522,986 554,98 Dry Bean Commission Cash 40,256 40,400 38,871 40,351 40,73 Economic Development, Department of (1) General 2,938,115 2,912,213 2,744,749 2,709,934 2,947,044 Cash 1,308,815 1,076,827 1,042,560 375,313 329,25 Federal 916,520 843,064 911,190 907,192 848,18 5,163,450 4,832,104 4,698,499 3,992,439 4,124,48 Education, State Department of General 9,499,022 9,999,207 6,532,524 8,325,691 8,672,76 Cash 548,792 517,984 1,057,182 1,024,499 563,855 Federal 23,751,391 23,108,356 25,401,100 21,940,783 23,660,97 General 33,799,205 33,625,547		2,809,169	2,646,592	2,578,441	2,544,164	2,752,506
Cash - - - 4,60 674,063 553,982 571,379 522,986 554,98 Dry Bean Commission Cash 40,256 40,400 38,871 40,351 40,73 Economic Development, Department of (1) General 2,938,115 2,912,213 2,744,749 2,709,934 2,947,04 Cash 1,308,815 1,076,827 1,042,560 375,313 329,25 Federal 916,520 843,064 911,190 907,192 848,18 5,163,450 4,832,104 4,698,499 3,992,439 4,124,48 Education, State Department of General 9,499,022 9,999,207 6,532,524 8,325,691 8,672,76 Cash 548,792 517,984 1,057,182 1,024,499 563,853 Federal 23,751,391 23,108,356 25,401,100 21,940,783 23,660,97 33,799,205 33,625,547 32,990,806 31,290,973 32,897,59 Educational Lands and Funds, Board of General 20,019	Deaf/Hard of Hearing, Commission for the					
674,063 553,982 571,379 522,986 554,98 Dry Bean Commission Cash 40,256 40,400 38,871 40,351 40,73 Economic Development, Department of (1) General 2,938,115 2,912,213 2,744,749 2,709,934 2,947,04 Cash 1,308,815 1,076,827 1,042,560 375,313 329,25 Federal 916,520 843,064 911,190 907,192 848,18 5,163,450 4,832,104 4,698,499 3,992,439 4,124,48 Education, State Department of General 9,499,022 9,999,207 6,532,524 8,325,691 8,672,76 Cash 548,792 517,984 1,057,182 1,024,499 563,855 Federal 23,751,391 23,108,356 25,401,100 21,940,783 23,660,97 33,799,205 33,625,547 32,990,806 31,290,973 32,897,59 Educational Lands and Funds, Board of General 300,638 299,019 270,351 264,835 266,13 Cash 1,828,178 1,864,861		674,063	553,982	571,379	522,986	550,381
Dry Bean Commission 40,256 40,400 38,871 40,351 40,73 Economic Development, Department of (1) General 2,938,115 2,912,213 2,744,749 2,709,934 2,947,04 Cash 1,308,815 1,076,827 1,042,560 375,313 329,25 Federal 916,520 843,064 911,190 907,192 848,18 5,163,450 4,832,104 4,698,499 3,992,439 4,124,48 Education, State Department of General 9,499,022 9,999,207 6,532,524 8,325,691 8,672,76 Cash 548,792 517,984 1,057,182 1,024,499 563,855 Federal 23,751,391 23,108,356 25,401,100 21,940,783 23,660,973 33,799,205 33,625,547 32,990,806 31,290,973 32,897,599 Educational Lands and Funds, Board of General 300,638 299,019 270,351 264,835 266,133 Cash 1,828,178 1,864,861 1,914,558 1,779,203 1,824,344 <td>Cash</td> <td>674.063</td> <td>553.982</td> <td>571.379</td> <td>522.986</td> <td></td>	Cash	674.063	553.982	571.379	522.986	
Cash 40,256 40,400 38,871 40,351 40,73 Economic Development, Department of (1) General 2,938,115 2,912,213 2,744,749 2,709,934 2,947,044 Cash 1,308,815 1,076,827 1,042,560 375,313 329,25 Federal 916,520 843,064 911,190 907,192 848,18 5,163,450 4,832,104 4,698,499 3,992,439 4,124,48 Education, State Department of General 9,499,022 9,999,207 6,532,524 8,325,691 8,672,760 Cash 548,792 517,984 1,057,182 1,024,499 563,853 Federal 23,751,391 23,108,356 25,401,100 21,940,783 23,660,97 33,799,205 33,625,547 32,990,806 31,290,973 32,897,599 Educational Lands and Funds, Board of General 300,638 299,019 270,351 264,835 266,133 Cash 1,828,178 1,864,861 1,914,558 1,779,203 1,824,344						
Economic Development, Department of (1) Z,938,115 Z,912,213 Z,744,749 Z,709,934 Z,947,04 Cash 1,308,815 1,076,827 1,042,560 375,313 329,25 Federal 916,520 843,064 911,190 907,192 848,18 5,163,450 4,832,104 4,698,499 3,992,439 4,124,48 Education, State Department of General 9,499,022 9,999,207 6,532,524 8,325,691 8,672,76 Cash 548,792 517,984 1,057,182 1,024,499 563,855 Federal 23,751,391 23,108,356 25,401,100 21,940,783 23,660,97 General 23,751,391 23,108,356 25,401,100 21,940,783 23,660,97 33,799,205 33,625,547 32,990,806 31,290,973 32,897,599 Educational Lands and Funds, Board of General 300,638 299,019 270,351 264,835 266,133 Cash 1,828,178 1,864,861 1,914,558 1,779,203 1,824,34	-	40,256	40.400	38.871	40.351	40,736
General 2,938,115 2,912,213 2,744,749 2,709,934 2,947,044 Cash 1,308,815 1,076,827 1,042,560 375,313 329,255 Federal 916,520 843,064 911,190 907,192 848,186 5,163,450 4,832,104 4,698,499 3,992,439 4,124,486 Education, State Department of 9,499,022 9,999,207 6,532,524 8,325,691 8,672,766 Cash 5,48,792 517,984 1,057,182 1,024,499 563,856 Federal 23,751,391 23,108,356 25,401,100 21,940,783 23,660,974 33,799,205 33,625,547 32,990,806 31,290,973 32,897,594 Educational Lands and Funds, Board of General 300,638 299,019 270,351 264,835 266,137 Cash 1,828,178 1,864,861 1,914,558 1,779,203 1,824,344						
Cash 1,308,815 1,076,827 1,042,560 375,313 329,25 Federal 916,520 843,064 911,190 907,192 848,18 5,163,450 4,832,104 4,698,499 3,992,439 4,124,48 Education, State Department of 9,499,022 9,999,207 6,532,524 8,325,691 8,672,760 Cash 548,792 517,984 1,057,182 1,024,499 563,853 Federal 23,751,391 23,108,356 25,401,100 21,940,783 23,660,973 33,799,205 33,625,547 32,990,806 31,290,973 32,897,593 Educational Lands and Funds, Board of General 300,638 299,019 270,351 264,835 266,133 Cash 1,828,178 1,864,861 1,914,558 1,779,203 1,824,344		0.000.445	0.040.040	0 7 4 7 40	0 700 00 4	0.047.040
Federal 916,520 843,064 911,190 907,192 848,18 5,163,450 4,832,104 4,698,499 3,992,439 4,124,48 Education, State Department of 6 6 6 6 General 9,499,022 9,999,207 6,532,524 8,325,691 8,672,76 Cash 548,792 517,984 1,057,182 1,024,499 563,853 Federal 23,751,391 23,108,356 25,401,100 21,940,783 23,660,973 33,799,205 33,625,547 32,990,806 31,290,973 32,897,594 Educational Lands and Funds, Board of 6 6 6 6 General 300,638 299,019 270,351 264,835 266,133 Cash 1,828,178 1,864,861 1,914,558 1,779,203 1,824,34			, ,		, ,	, ,
5,163,450 4,832,104 4,698,499 3,992,439 4,124,48 Education, State Department of 9,499,022 9,999,207 6,532,524 8,325,691 8,672,76 Cash 548,792 517,984 1,057,182 1,024,499 563,855 Federal 23,751,391 23,108,356 25,401,100 21,940,783 23,660,97 State Department of 33,799,205 33,625,547 32,990,806 31,290,973 32,897,59 Educational Lands and Funds, Board of 300,638 299,019 270,351 264,835 266,133 Cash 1,828,178 1,864,861 1,914,558 1,779,203 1,824,34						
General 9,499,022 9,999,207 6,532,524 8,325,691 8,672,76 Cash 548,792 517,984 1,057,182 1,024,499 563,855 Federal 23,751,391 23,108,356 25,401,100 21,940,783 23,660,97 33,799,205 33,625,547 32,990,806 31,290,973 32,897,59 Educational Lands and Funds, Board of General 300,638 299,019 270,351 264,835 266,13 Cash 1,828,178 1,864,861 1,914,558 1,779,203 1,824,34	recerai					4,124,489
General 9,499,022 9,999,207 6,532,524 8,325,691 8,672,76 Cash 548,792 517,984 1,057,182 1,024,499 563,855 Federal 23,751,391 23,108,356 25,401,100 21,940,783 23,660,97 33,799,205 33,625,547 32,990,806 31,290,973 32,897,59 Educational Lands and Funds, Board of General 300,638 299,019 270,351 264,835 266,13 Cash 1,828,178 1,864,861 1,914,558 1,779,203 1,824,34	Education State Department of					
Cash 548,792 517,984 1,057,182 1,024,499 563,853 Federal 23,751,391 23,108,356 25,401,100 21,940,783 23,660,974 33,799,205 33,625,547 32,990,806 31,290,973 32,897,594 Educational Lands and Funds, Board of General Cash 300,638 299,019 270,351 264,835 266,134 1,828,178 1,864,861 1,914,558 1,779,203 1,824,344	•	9,499,022	9.999.207	6.532.524	8.325.691	8,672 766
Federal 23,751,391 23,108,356 25,401,100 21,940,783 23,660,974 33,799,205 33,625,547 32,990,806 31,290,973 32,897,594 Educational Lands and Funds, Board of General Cash 300,638 299,019 270,351 264,835 266,134 1,828,178 1,864,861 1,914,558 1,779,203 1,824,344		, ,				
33,799,205 33,625,547 32,990,806 31,290,973 32,897,59 Educational Lands and Funds, Board of 300,638 299,019 270,351 264,835 266,133 Cash 1,828,178 1,864,861 1,914,558 1,779,203 1,824,344		,				
General300,638299,019270,351264,835266,139Cash1,828,1781,864,8611,914,5581,779,2031,824,344						32,897,596
General300,638299,019270,351264,835266,139Cash1,828,1781,864,8611,914,5581,779,2031,824,344	Educational Lands and Funds Board of					
Cash 1,828,178 1,864,861 1,914,558 1,779,203 1,824,34		300.638	299.019	270.351	264.835	266,139
					-	1,824,344
		2,128,816	2,163,880	2,184,909	2,044,038	2,090,483

AGENCY	2010	2011	2012	2013	2014
Educational Telecommunications Commission,					
Nebraska					
General	4,539,170	3,883,439	3,935,486	3,798,101	3,595,588
Trust	441,773	398,282	414,723	390,239	429,716
	4,980,943	4,281,721	4,350,209	4,188,340	4,025,304
Electrical Board, Nebraska					
Cash	1,184,363	1,159,624	1,148,439	1,117,784	1,165,112
Energy Agency					
Cash	277,906	192,471	224,798	221,040	250,435
Federal	1,133,376	1,456,455	1,417,590	1,269,305	1,045,795
Trust	33,046	2,479			-
	1,444,328	1,651,405	1,642,388	1,490,345	1,296,230
Engineers and Architects, Board of Examiners for Professional					
Cash	420,869	357,088	366,216	391,748	392,478
Environmental Quality, Department of	0.000.500	0.000.000	0.040.004	0 540 500	0 500 000
General	2,806,529	2,209,663	2,343,624	2,518,529	2,502,696
Cash Federal	6,285,296	5,853,353	5,941,147	5,860,212	5,854,475
reueral	<u>5,795,562</u> 14,887,387	<u>6,284,374</u> 14,347,390	5,954,195 14,238,966	5,467,561 13,846,302	6,208,239 14,565,410
		,- ,	,,		,, -
Equal Opportunity Commission					
General	978,469	939,379	860,412	858,812	832,916
Federal	689,701	567,691	587,512	580,291	656,817
	1,668,170	1,507,070	1,447,924	1,439,103	1,489,733
Ethanol Board, Nebraska					
Cash	345,990	334,724	335,997	319,327	318,652
Fire Marshall Otate					
Fire Marshal, State General	3,157,015	3,119,489	3,023,368	3,110,039	3,063,969
Cash	880,036	794,475	814,489	768,183	830,730
Federal	389,643	447,070	433,941	398,540	412,623
	4,426,694	4,361,034	4,271,798	4,276,762	4,307,322
Foster Care Review Board, State					
General	1,373,217	1,337,161	1,430,932	1,287,606	1,429,976
Federal	11,221	11,183	12,693	30,257	15,761
	1,384,438	1,348,344	1,443,625	1,317,863	1,445,737
Game and Parks Commission					
General	10,921,039	9,958,555	9,631,107	9,018,342	9,297,921
Cash	24,833,155	23,843,625	23,319,195	24,020,631	24,942,101
Federal	1,212,958	1,118,741	1,057,517	1,035,337	1,167,618
	36,967,152	34,920,921	34,007,819	34,074,310	35,407,640

AGENCY	2010	2011	2012	2013	2014
Governor					
General	1,470,743	1,433,400	1,469,601	1,468,111	1,444,259
Grain Sorghum Development,					
Utilization and Marketing Board					
Cash	64,823	62,884	61,855	60,774	62,230
Health and Human Services, Department of					
General	174,346,165	181,601,552	166,222,277	162,190,752	170,369,211
Cash	24,543,458	23,995,883	21,804,624	19,745,985	20,109,084
Federal	114,510,067	94,378,902	106,415,103	109,265,474	116,521,801
Trust	26,964	9,393	17,413	22,125	17,743
	313,426,654	299,985,730	294,459,417	291,224,336	307,017,839
Historical Society, Nebraska State					
General	3,446,916	3,250,851	2,940,783	2,781,125	2,917,722
Cash	453,367	489,045	663,378	803,301	915,315
Federal	500,666	485,074	360,036	337,484	381,462
	4,400,949	4,224,970	3,964,197	3,921,910	4,214,499
Indian Affairs, Commission on					
General	180,194	177,325	136,713	131,220	157,853
Federal	-	-	4,553	3,847	-
	180,194	177,325	141,266	135,067	157,853
Industrial Relations, Commission of					
General	222,172	230,324	237,508	202,792	214,739
Insurance, Department of					
Cash	7,583,873	7,229,262	6,804,426	6,788,750	6,741,014
Federal	186,055	300,822	388,822	514,211	608,728
	7,769,928	7,530,084	7,193,248	7,302,961	7,349,742
Investment Council, Nebraska					
Cash	650,710	822,507	912,225	1,018,620	1,065,624
Labor, Department of					
General	494,959	320,023	308,579	499,146	616,795
Cash	1,216,826	1,037,010	884,037	665,325	713,375
Federal	25,178,064	24,327,006	20,958,234	20,459,475	18,977,742
Trust	69,749	75,830	76,078	77,900	69,341
	26,959,598	25,759,869	22,226,928	21,701,846	20,377,253
Latino-American Commission					
General	122,881	163,881	151,477	158,524	167,737
	122,881	163,881	151,477	158,524	167,737
Legislative Council					
General	15,919,328	15,225,457	14,852,423	14,744,291	15,320,276
Cash	48,009	29,402	45,865	45,584	38,364
	15,967,337	15,254,859	14,898,288	14,789,875	15,358,640

AGENCY	2010	2011	2012	2013	2014
Library Commission, Nebraska					
General	2,143,798	1,919,242	1,726,207	1,651,830	1,652,674
Cash	22,830	54,118	107,756	66,987	42,853
Federal	451,381	659,807	714,088	748,349	900,464
	2,618,009	2,633,167	2,548,051	2,467,166	2,595,991
ieutenant Governor					
General	120,026	120,628	115,470	103,884	100,398
iquor Control Commission, Nebraska					
General	733,767	682,386	689,964	678,882	770,071
Military, Department of					
General	2,464,962	2,391,289	2,934,703	2,252,370	2,063,516
Cash	276,755	153,761	212,231	315,233	300,927
Federal	6,462,101	6,395,365	6,396,458	6,285,842	6,600,749
	9,203,818	8,940,415	9,543,392	8,853,445	8,965,192
Notor Vehicle Industry Licensing Board, Nebraska					
Cash	536,758	515,345	570,749	545,720	563,033
Notor Vehicles, Department of					
Cash	9,986,128	9,827,517	9,557,318	9,198,035	9,629,802
Federal	29,892	(7,018)	117,659	142,868	157,054
	10,016,020	9,820,499	9,674,977	9,340,903	9,786,856
Natural Resources, Department of					
General	6,508,116	6,196,288	6,338,314	6,239,128	6,472,674
Cash	86,554	136,416	139,410	87,194	78,068
Federal	283,400	576,958	480,814	496,604	434,507
	6,878,070	6,909,662	6,958,538	6,822,926	6,985,249
Oil and Gas Conservation Commission,					
Nebraska					
Cash	471,862	460,563	460,924	522,618	560,117
Federal	<u> </u>	<u>68,283</u> 528,846	78,768 539,692	70,153 592,771	71,474 631,591
Pardons, Board of General	708,674	708,974	724,278	724,220	750,808
Postsecondary Education, Coordinating Commission for					
General	1,075,066	1,027,473	940,588	948,485	994,660
Cash	1,075,000	1,027,475	940,000	2,530	(129)
Federal	22,316	87,795	88,951	65,576	92,549
	1,097,382	1,115,268	1,029,539	1,016,591	1,087,080
Power Review Board, Nebraska					
Cash	241,220	238,082	250,389	225,394	245,086
	271,220	200,002	200,000	220,004	2-10,000

AGENCY	2010	2011	2012	2013	2014
Public Accountancy, Nebraska State Board of					
Cash	238,321	233,463	233,009	216,444	221,711
Public Advocacy, Commission on					
Cash	875,688	875,714	858,359	857,913	865,265
Public Service Commission					
General	2,051,720	2,010,037	1,942,178	1,878,171	1,945,244
Cash	1,320,051	1,289,386	1,325,548	1,327,923	1,405,230
Federal	47,517	65,926	37,892	37,572	38,564
	3,419,288	3,365,349	3,305,618	3,243,666	3,389,038
Racing Commission, State					
Cash	511,546	494,199	428,537	358,481	289,831
Real Estate Appraiser Board					
Cash	131,206	131,570	167,735	138,961	154,399
Real Estate Commission, State					
Cash	687,281	683,574	688,734	673,109	727,771
Retirement Systems, Public Employees'					
Cash	2,646,130	2,547,342	2,640,741	2,577,835	2,706,180
Revenue, Department of					
General	23,096,379	20,895,069	19,936,840	18,902,048	19,390,750
Cash	5,884,073	6,039,212	6,200,826	5,913,768	5,596,187
	28,980,452	26,934,281	26,137,666	24,815,816	24,986,937
Roads, Department of					
General	-	60	-	-	-
Cash	142,014,723	135,278,864	133,537,599	129,891,649	134,893,565
	142,014,723	135,278,924	133,537,599	129,891,649	134,893,565
Secretary of State					
General	404,579	403,648	405,900	386,074	374,358
Cash	1,346,751	1,295,288	1,377,221	1,384,522	1,470,024
Revolving	470,632	470,582 2,169,518	432,926 2,216,047	<u>329,676</u> 2,100,272	<u>390,773</u> 2,235,155
		_,		_,	_,00,100
State Colleges		40.007.000	44.400.040	45.044.050	40.074.000
General	45,545,879	46,027,209	44,109,243	45,314,652	46,871,268
Cash	6,269,434	8,750,602	8,968,692	10,129,589	10,982,504
Federal	2,072,371 3,838,404	2,147,049 3,936,408	2,174,463	1,720,266	1,382,113
Revolving Trust	3,838,404 28,291	3,936,408 25,923	4,084,933 74,032	4,305,185 379,555	4,507,106 1,149,456
Huot					
	57,754,379	60,887,191	59,411,363	61,849,247	64,892,447

AGENCY	2010	2011	2012	2013	2014
State Patrol, Nebraska					
General	41,460,479	42,053,225	42,627,509	42,747,603	42,736,778
Cash	6,625,213	6,913,944	7,163,593	7,215,723	7,102,375
Federal	4,679,572	5,079,004	4,820,257	4,434,279	3,993,976
Revolving	597,426	454,865	529,945	819,152	803,197
J.	53,362,690	54,501,038	55,141,304	55,216,757	54,636,326
tate Treasurer					
General	816,892	736,020	704,226	696,068	723,226
Cash	1,018,559	950,083	972,812	1,010,445	1,061,516
Federal	994,676	906,828	854,087	873,355	904,160
	2,830,127	2,592,931	2,531,125	2,579,868	2,688,902
upreme Court					
General	65,376,537	65,132,295	67,410,310	67,875,475	78,212,429
Cash	3,855,562	3,981,499	1,605,214	1,525,975	1,744,255
Federal	483,532	478,839	500,562	452,102	228,459
	69,715,631	69,592,633	69,516,086	69,853,552	80,185,143
ax Equalization and Review Commission					
General	743,442	745,123	641,536	663,216	707,831
Cash			5,096	5,233	6,436
	743,442	745,123	646,632	668,449	714,267
ourism Commission, Nebraska (1)					
Cash				596,900	673,792
Iniversity of Nebraska					
General	460,950,753	460,042,422	456,089,773	468,899,262	498,037,199
Cash	122,623,898	137,294,398	166,335,871	175,510,120	175,212,541
Federal	84,192,252	91,936,669	89,229,324	80,124,163	77,089,731
Revolving	180,536,275	186,185,867	188,094,996	198,929,694	210,576,829
Trust	137,469,488	144,323,591	154,152,190	160,040,358	155,244,572
	985,772,666	1,019,782,947	1,053,902,154	1,083,503,597	1,116,160,872
eterans' Affairs, Department of					
General	814,854	863,494	962,028	913,688	970,417
/heat Development, Utilization, and Marketing Board, Nebraska					
Cash	167,529	146,310	141,105	161,257	194,216
Vorkers' Compensation Court, Nebraska					
Cash	3,759,446	3,846,333	3,806,172	3,668,334	3,846,017
Federal	42,728	41,297	39,723	45,072	37,497
	3,802,174	3,887,630	3,845,895	3,713,406	3,883,514
	5,002,174	0,007,000	0,040,000	3,713,400	3,003,314

For the years ended June 30, 2010 through June 30, 2014

AGENCY	2010	2011	2012	2013	2014
STATE TOTALS					
GENERAL	992,519,273	1,005,125,739	999,055,857	1,007,032,272	1,067,250,215
CASH	401,755,937	408,677,717	432,102,524	436,039,345	445,081,968
FEDERAL	313,248,030	286,239,941	275,346,663	263,457,803	268,245,056
REVOLVING	227,228,834	231,875,589	234,950,282	244,753,197	257,321,017
TRUST	138,869,946	145,594,717	155,593,688	161,745,219	157,791,849
\$	2,073,622,020 \$	2,077,513,703 \$	2,097,049,014 \$	2,113,027,836 \$	2,195,690,105

(1) Nebraska Tourism Commission was separated from Department of Economic Development on July 1, 2012.

AGENCY/PROGRAM	LIMITATION	ACTUAL	CERTIFIED PSL CARRYOVER	UNDER LIMITATION
Abstracters, Board of Examiners				
058 Enf of Stds - Abstracters	\$ 26,036 \$	22,394 \$	1,795 \$	1,847
Accountability & Disclosure Commission,				
Nebraska				
094 Administration	 454,387	367,572	15,541	71,274
Administrative Services				
049 Departmental Administration	1,533,249	1,171,757	49,746	311,746
101 Chief Information Officer	239,130	203,745	8,985	26,400
170 Intgovt Data Services	269,577	231,446	9,761	28,370
171 Materiel Division	2,936,908	2,659,936	113,148	163,824
172 Imservices Division	13,858,064	11,053,796	449,017	2,355,251
173 Communications Division	2,746,981	2,207,121	99,048	440,812
180 Transportation Services Bureau	490,673	469,559	19,922	1,192
245 Public Safety Comm System	321,121	274,028	11,603	35,490
509 Budget Division	785,336	700,176	30,226	54,934
535 Risk Management Division	181,693	134,910	6,964	39,819
560 State Building Division	3,444,472	2,868,089	119,604	456,779
567 Accounting Division	1,854,542	1,577,405	69,720	207,417
573 Building Renewal - Operations	337,546	302,266	5,628	29,652
605 Personnel Division	7,407,291	5,637,286	271,160	1,498,845
606 Benefits Administration	292,524	264,572	11,989	15,963
608 Employee Relations Division	271,043	259,576	10,992	475
685 Capitol Commission	 1,241,659	1,171,580	49,105	20,974
	 38,211,809	31,187,248	1,336,618	5,687,943
Aeronautics, Department of				
026 Development & Enforcement	1,216,213	1,111,193	49,133	55,887
596 State Owned Aircraft	 169,224	47,415	1,975	119,834
	 1,385,437	1,158,608	51,108	175,721
Agriculture, Department of				
027 Departmental Administration	2,092,069	1,920,777	87,963	83,329
057 Bureau of Dairies and Foods	1,916,764	1,801,294	75,297	40,173
063 Bureau of Animal Industry	3,224,385	3,028,799	114,256	81,330
078 Agriculture Department	287,598	-	-	287,598
564 Agriculture Development	 615,062	507,330	20,225	87,507
	 8,135,878	7,258,200	297,741	579,937
Arts Council, Nebraska				
326 Promotion of the Arts	494,845	465,726	19,471	9,648
329 NE Arts & Humanities	 23,650	21,890		1,760
	 518,495	487,616	19,471	11,408
Attorney General				
011 Salary - Attorney General	95,000	95,000	-	-
270 Administration	330,000	268,235	-	61,765
271 Civil Bureau	930,000	863,006	-	66,994
272 Criminal Bureau	2,610,000	2,536,817	-	73,183
273 Legal Services Bureau	700,000	658,914	-	41,086
274 Public Protection Bureau	1,312,102	1,242,972	-	69,130
290 State Settlement Funds	607,837	454,684	-	153,153

AGENCY/PROGRAM	LIMITATION	ACTUAL	CERTIFIED PSL CARRYOVER	UNDER LIMITATION
575 Byrne Grants	122,912	74,902	_	48,010
	6,707,851	6,194,530	<u> </u>	513,321
Auditor of Public Accounts				
010 Salary - State Auditor	85,000	85,000	-	-
506 State Ag & County Post Audits	1,544,124	1,530,752	-	13,372
525 Cooperative Audits	1,132,151	976,145	-	156,006
	2,761,275	2,591,897		169,378
Banking and Finance, Department of				
065 Enf of Stds - Financial Instit	3,511,318	3,171,983	128,941	210,394
066 Enf of Stds - Securities	954,499	828,420	32,989	93,090
	4,465,817	4,000,403	161,930	303,484
Barber Examiners, Board of				
080 Enf of Stds - Barbering	127,574	97,796	2,887	26,891
Blind and Visually Impaired, Commission for the				
357 Blind and Visually Impaired	2,239,279	2,015,028	81,581	142,670
Brand Committee, Nebraska				
075 Nebraska Brand Committee	2,752,329	2,508,235	20,744	223,350
Corn Development, Utilization and				
Marketing Board, Nebraska				
384 Corn Development Board	526,216	405,724	18,812	101,680
Correctional Services, Department of				
260 Secure Youth Facility	3,086,890	2,976,476	110,414	-
300 Tecumseh Correctional Center	15,997,426	15,409,451	587,975	-
368 CCC - Lincoln	2,235,771	2,153,661	82,110	-
369 CCC - Omaha	1,302,036	1,254,824	47,212	-
370 Central Office	20,599,365	20,126,498	472,867	-
372 State Penitentiary 373 Center for Women - York	19,169,452	18,449,335	720,117	-
375 Diag & Eval Center	5,284,519 5,709,465	5,093,881 5,481,067	190,638 224,895	- 3,503
376 Lincoln Correctional Center	9,278,956	8,922,054	356,902	3,303
377 Omaha Correctional Center	7,049,035	6,798,807	250,227	1
386 McCook Work Camp	2,681,685	2,588,221	93,464	_
389 Adult Parole	2,471,629	2,384,673	86,956	-
390 Federal Surplus Property	223,893	189,990	8,031	25,872
563 Correctional Industries	3,707,931	3,378,881	149,526	179,524
	98,798,053	95,207,819	3,381,334	208,900
Criminal Justice, Commission on				
Law Enforcement and				
150 Juvenile Services Act	65,368	61,207	2,423	1,738
155 County Juvenile Services Aid	131,844	107,102	5,331	19,411
198 Central Administration	628,346	601,569	22,688	4,089
199 Law Enforcement Training Center	887,206	802,116	34,795	50,295
201 Victim/Witness Assistance	56,333	51,790	2,186	2,357
203 Jail Standards Board	187,931	180,237	7,258	436
204 Office of Violence Prevention	54,109	51,903	1,986	220
215 Criminal Justice Info System	99,467	92,984	3,534	2,949

AGENCY/PROGRAM	LIMITATION	ACTUAL	CERTIFIED PSL CARRYOVER	UNDER LIMITATION
220 Comm Corrections Council	227,949	174,842	9,757	43,350
	2,338,553	2,123,750	89,958	124,845
Deaf/Hard of Hearing, Commission for the 578 Hearing Impaired	541,240	437,174	20,816	83,250
Dry Bean Commission				
137 Dry Bean Commission	40,270	32,386	1,371	6,513
Economic Development, Department of				
600 Administration	932,897	819,764	56,904	56,229
601 Community & Rural Development	1,119,358	783,357	33,575	302,426
603 Industrial Recruitment	1,799,038	1,540,436	63,883	194,719
655 Local Civic/Convention Finance	19,630	7,419	, -	12,211
	3,870,923	3,150,976	154,362	565,585
Education, State Department of				
025 Commissioner's Office	12,634,474	11,968,112	1,551	664,811
161 Education Innovation	70,821	60,946	-	9,875
351 Vocational Rehab	10,870,618	9,713,417	8,462	1,148,739
352 Disability Determinations	3,886,083	3,163,734	0,402	722,349
401 School for the Deaf		6,863	-	6,526
	13,389		-	
402 School for the Visually Handicapped	13,281	8,836	-	4,445
403 Assessment/Report Card	5,000	-	-	5,000
440 Human Resources	1,000	-	-	1,000
441 Curriculum/Instruction/Innovation	10,000	-	-	10,000
442 Diversity Population: Equity Instruction	40,000	-	-	40,000
444 Office of Early Childhood	2,000	450	41	1,509
445 Data Systems	56,760	4,160	1,386	51,214
446 Adult Program Services	10,000	-	-	10,000
447 School Improvement/Accredit	14,500	-	-	14,500
448 Diversity Population: Special Ed	15,000	11,473	41	3,486
449 Federal Programs	100,000	47,447	-	52,553
451 Finance & Organization Servs	10,000	-	-	10,000
614 Professional Practices Comm	104,714	70,225	-	34,489
	27,857,640	25,055,663	11,481	2,790,496
Educational Lands and Funds, Board of				
529 Land Surveys	216,301	211,051	-	5,250
582 School Land Trust	1,579,763	1,404,973	-	174,790
	1,796,064	1,616,024	<u> </u>	180,040
Educational Telecommunications				
Commission, Nebraska				
533 Network Operations	3,030,202	2,657,164	94,071	278,967
566 Public Radio	180,372	137,184	5,435	37,753
	3,210,574	2,794,348	99,506	316,720
Electrical Board, Nebraska				
197 Public Protection	913,183	845,901	35,964	31,318
Energy Agency				
106 Energy Office Administration	1,095,454	991,350	43,993	60,111
	1,095,454	991,350	43,993	60,111

AGENCY/PROGRAM	LIMITATION	ACTUAL	CERTIFIED PSL CARRYOVER	UNDER LIMITATION
Engineers and Architects, Board of				
Examiners for Professional				
082 Enf of Stds - Eng & Architects	379,204	298,866	15,034	65,304
Environmental Quality, Department of				
513 Administration	2,093,731	1,850,955	75,508	167,268
586 Water Quality	5,506,970	5,025,272	210,411	271,287
587 Waste Management	2,432,061	2,296,965	98,784	36,312
588 Air Quality	2,344,368	2,127,670	91,595	125,103
	12,377,130	11,300,862	476,298	599,970
Equal Opportunity Commission				
059 Enforcement of Standards	1,176,378	1,106,519	49,803	20,056
Ethanol Board, Nebraska				
586 Water Quality	310,769	248,278	9,547	52,944
Fire Marshal, State				
225 General Operations	2,538,829	2,163,114	92,289	283,426
226 Pipeline Safety	235,526	207,130	10,471	17,925
227 Underground Storage Tanks	372,115	343,720	11,513	16,882
229 Cigarette Ignition Testing	30,548	26,219	1,272	3,057
340 Training Division	<u> </u>	<u> </u>	<u> </u>	321,290
				021,200
Foster Care Review Board, State				
116 Foster Care Review Board	1,146,757	1,034,342	43,885	68,530
353 Children's Commission	131,463	72,423	3,893	55,147
	1,278,220	1,106,765	47,778	123,677
Game and Parks Commission				
162 Environmental Trust	260,595	235,636	9,974	14,985
330 Habitat Development	1,141,748	1,052,435	55,024	34,289
336 Wildlife Conservation	13,305,774	11,924,077	416,985	964,712
337 Administration	3,142,231	2,696,966	115,539	329,726
549 Parks - Admin & Operation	11,289,256	9,663,404	635,383	990,469
550 Planning & Trails Coordination 617 Engineering & Area Maintenance	166,843 1,596,172	114,516 1,438,718	4,314 67,870	48,013 89,584
	30,902,619	27,125,752	1,305,089	2,471,778
Covernor				
Governor 002 Salary - Governor	105,000	105,000	_	_
018 Policy Research Office	515,000	388,884	_	126,116
021 Office of the Governor	727,101	619,969	25,236	81,896
	1,347,101	1,113,853	25,236	208,012
Grain Sorghum Development, Utilization				
and Marketing Board				
406 Grain Sorghum Development	64,493	53,742	2,276	8,475
Health and Human Services, Department of				
032 Medicaid Rx Act Admin	356,024	104,411	4,421	247,192
033 Department Central Office	9,376,211	-	-	9,376,211

AGENCY/PROGRAM	LIMITATION	ACTUAL	CERTIFIED PSL CARRYOVER	UNDER LIMITATION
178 Professional Licensure	2,896,107	2,365,887	96,880	433,340
179 Public Health	6,371,161	5,813,573	251,290	306,298
250 Juvenile Services	709,843	-		709,843
261 General Operations	22,755,141	21,900,114	855,027	-
262 Public Health Administration	15,096,679	14,445,806	609,404	41,469
263 Medicaid and LTC Admin	18,803,924	17,859,606	607,979	336,339
264 Children and Family Svs Adm	495,648	413,257	11,396	70,995
265 Protection and Safety	32,018,006	30,658,030	659,170	700,806
266 Economic and Family Support	28,437,410	27,288,521	1,035,811	113,078
267 Dev Disabilities Service Coord	8,902,475	8,237,903	363,599	300,973
268 Behavioral Health Admin	1,417,949	1,301,050	61,979	54,920
269 Dev Disabilities Admin	1,937,018	1,849,932	77,606	9,480
315 Office of Juvenile Services	252,116	240,912	10,201	1,003
353 Children's Commission	1,585	1,585	-	-
359 Youth in Transition	579,072	26,457	4,004	548,611
361 Hastings Regional Center	4,151,000	3,718,844	148,824	283,332
363 Lincoln Regional Center	22,348,007	21,180,049	908,262	259,696
364 Juvenile Parole	4,257	4,257	-	-
365 Mental Health	779,281	-	-	779,281
371 YRTC - Geneva	4,246,819	4,053,790	174,387	18,642
374 YRTC - Kearney	6,918,442	6,257,941	292,721	367,780
379 CBRS - Eval and Screening	41,254	36,947	1,276	3,031
421 Beatrice State Develop Center	26,867,139	24,562,979	983,427	1,320,733
510 Vets Home System Admin	1,361,097	365,412	14,315	981,370
519 Grand Island Veterans Home	12,216,078	11,625,506	471,619	118,953
520 Norfolk Veterans Home	7,214,057	6,832,352	278,656	103,049
521 Scottsbluff Veterans Home	3,811,809	3,562,496	149,312	100,001
522 Eastern NE Veterans Home	6,062,064	5,720,086	227,639	114,339
621 Stem Cell Research	15,000	4,750	-	10,250
622 Cancer Research	92,173	64,921	2,571	24,681
870 Norfolk Sex Offender Treatment	8,874,926	8,339,149	340,580	195,197
	255,409,772	228,836,523	292,721 1,276 983,427 14,315 471,619 278,656 149,312 227,639 - 2,571	17,930,893
Historical Society, Nebraska State				
043 Departmental Administration	1,220,516	1,058,469	48,957	113,090
258 Library/Archives Division	637,440	613,172	24,268	-
541 Museum Operation	199,615	131,232	5,909	62,474
542 Branch Museums	343,745	330,028	13,717	-
543 Archeology Division	568,945	421,419	18,936	128,590
552 Historical Preservation	528,825	489,491	20,671	18,663
647 Skeletal Remains Protection	11,395	3,586	147	7,662
653 Ford Conservation Center	263,298	191,847	8,119	63,332
	3,773,779	3,239,244	140,724	393,811
Indian Affairs, Commission of				
584 Indian Affairs	188,100	122,116	4,773	61,211
Industrial Relations, Commission of				
490 Commissioner Expenses	88,252	29,483	2,983	55,786
531 Administration	139,959	134,606	5,353	-
	228,211	164,089	8,336	55,786

AGENCY/PROGRAM	LIMITATION	ACTUAL	CERTIFIED PSL CARRYOVER	UNDER LIMITATION
Insurance, Department of				
068 Medical Professional Liability	53,208	31,069	3,365	18,774
069 Enf of Stds - Insurance	7,471,947	5,701,343	232,076	1,538,528
	7,525,155	5,732,412	235,441	1,557,302
nvestment Council, Nebraska				
610 Investments Administration	963,918	861,040	37,643	65,235
abor, Department of				
031 Division of Employment	19,160,347	13,500,901	775,389	4,884,057
194 Public Protection	1,858,788	1,342,366	44,148	472,274
	21,019,135	14,843,267	819,537	5,356,331
egislative Council	599,000	596 720		1 270
001 Salaries - Legislature 122 Legislative Services	588,000 6,678,243	586,730 5,759,811	- 190,534	1,270 727,898
123 Clerk of Legislature	2,751,536	2,116,206	56,894	578,436
126 Legislative Research	560,593	371,278	13,413	175,902
127 Revisor of Statutes	1,046,366	909,135	14,519	122,712
129 Legislative Audit	376,612	339,669	12,608	24,335
504 Office of Public Counsel	963,291	819,016	35,060	109,215
638 Fiscal and Program	1,274,324	1,165,185	24,338	84,801
5	14,238,965	12,067,030	347,366	1,824,569
_ibrary Commission, Nebraska				
252 Library Operations	2,161,623	2,002,110	84,371	75,142
	2,161,623	2,002,110	84,371	75,142
_ieutenant Governor				
008 Salary - Lieutenant Governor	75,000	75,000	-	-
124 Office - Lieutenant Governor	24,199	8,452	364	15,383
	99,199	83,452	364	15,383
iquor Control Commission, Nebraska				
073 Licensing & Regulation	699,706	589,713	26,048	83,945
Mexican-Americans Commission on				
537 Mexican-American Commission	135,880	125,024	4,657	6,199
Military, Department of				
192 Governor's Emergency Program	507,007	167,907	43,443	295,657
544 National & State Guard	6,544,818	5,152,697	213,600	1,178,521
545 Emergency Management	1,843,908	1,527,847	99,515	216,546
	8,895,733	6,848,451	356,558	1,690,724
<i>I</i> otor Vehicle Industry Licensing Board, Nebraska				
076 Enf of Stds - Auto Industry	484,615	424,182	16,666	43,767
Notor Vehicles, Department of				
070 Enf of Stds - Motor Vehicles	7,842,381	7,234,787	309,000	298,594
	7,842,381	7,234,787	309,000	298,594

Netural Resources, Department of 334 Soil and Water Conservation 6.247.389 5.357.259 226.923 663.207 Oil and Gas Conservation 559.187 508.594 21.896 28.697 Pardons, Board of 320 Parote Board Staries 3907.78 396.783 - 3.995 320 Parote Board Staries 3907.778 396.783 - 3.995 400 Postscondary Education. Coordinating Commission for 227.040 - 7.711 5.1042 22.673 Power Review Board, Nebraska 51.042 51.042 . 51.042 . 51.042 State Board Of 104.074 177.674 7.524 6.876 . 6.876 Public Accountancy. Nebraska 194.074 177.674 7.524 6.876 <t< th=""><th>AGENCY/PROGRAM</th><th>LIMITATION</th><th>ACTUAL</th><th>CERTIFIED PSL CARRYOVER</th><th>UNDER LIMITATION</th></t<>	AGENCY/PROGRAM	LIMITATION	ACTUAL	CERTIFIED PSL CARRYOVER	UNDER LIMITATION
334 Soil and Water Conservation 6,247,389 5,357,259 228,923 663,207 Oil and Gas Conservation 559,187 508,554 21,896 28,697 Parche Board of 335 01 and Gas Conservation 559,187 508,554 21,896 28,697 Parche Board of 320 Parcle Board Salaries 390,778 386,783 - 3,995 326 Daratie Board Salaries 390,778 386,783 - 3,995 336 Daratie Board of Parole 225,695 198,615 8,402 22,673 Postsecondary Education, Coordinating Commission for 7,711 9,708 - 7,711 297 MatrixScience Grant Program 17,419 9,708 - 7,711 640 Postsecondary Education 838,707 787,665 - 10,426 650 College Access Challenge Grant 924,946 857,137 - 67,609 Power Review Board, Nebraska 194,074 177,674 7,524 8,876 Public Advocacy, Commissi	Natural Resources, Department of				
Nebraska 335 Oil and Gas Conservation 559,187 508,594 21,896 28,697 Pardons, Board of 320 Parole Board Salaries 390,778 386,783 - 3.995 358 Board of Parole 225,685 198,615 8.402 18,678 257 MatrixScience Grant Program 17,419 9,708 - 7,711 640 Postsecondary Education, Coordinating - 7,711 9,708 - 7,711 640 Postsecondary Education 838,707 787,665 - 51,042 650 College Access Challenge Grant 9838,200 59,764 - 9,056 900 Postsecondary Education 838,207 7,574 7,524 8,876 9016 Accountancy, Nebraska 194,074 177,674 7,524 8,876 90216 Actocacy, Commission on 422,341 170,895 6,809 4,637 90416 Service Commission - - 7,015 - 7,015		6,247,389	5,357,259	226,923	663,207
Pardons, Board of 320 Parole Board Salaries 336 390,778 386,783 . 3.995 358 Board of Parole 225,695 198,615 8,402 18,678 20 Parole 616,473 585,398 8,402 12,673 Postsecondary Education, Coordinating Commission for 27 MatriXScience Grant Program 17,419 9,708 7,711 640 Postsecondary Education 838,707 787,665 51,042 650 College Access Challenge Grant 68,820 59,764 9,066 072 Enforcement of Standards 194,074 177,674 7,524 8,876 Public Advocacy, Commission on 425 0perations 702,888 686,484 16,404 Public Advocacy, Commission on 425 0perations 702,888 686,484 16,404 Public Advocacy, Commission on 426 014 Staferes - Public Serv Comm 375,000 - - 014 Staferes - Public Serv Comm 375,000 - - 7,015 054 Erd of Stds - Common Carriers <td< td=""><td></td><td></td><td></td><td></td><td></td></td<>					
320 Parole Board Salaries 3907.78 396,783 . 3985 358 Board of Parole 225,695 198,615 8,402 18,678 Postsecondary Education, Coordinating Commission for . 787 484,73 585,398 8,402 22,673 Postsecondary Education 838,707 787,665 . 7,711 640 Postsecondary Education 838,707 787,665 . 51,042 650 College Access Challenge Grant 68,820 59,764 . 9,056 9,066 9,072 8,076 9,066 1,042 9,066 9,072 8,076 9,066 1,042 8,076 9,066 1,042 1,04,04 1,07,074 7,524 8,876 9,066 1,042 1,042 1,042 1,042 1,042 1,042 1,042	335 Oil and Gas Conservation	559,187	508,594	21,896	28,697
358 Board of Parole 225,695 198,615 8,402 18,678 Postsecondary Education, Coordinating Commission for - - 7,711 - 7,711 640 Postsecondary Education 838,707 787,665 - 51,042 650 College Access Challenge Grant 68,820 59,764 - 9,056 902 Forker Review Board, Nebraska 924,946 857,137 - 67,809 Power Review Board, Nebraska 194,074 177,674 7,524 8,876 Public Accountancy, Nebraska 194,074 177,674 7,524 8,876 Public Advocacy, Commission on 182,341 170,895 6,809 4,637 Public Service Commission 702,888 686,484 - 16,404 Public Service Commission 702,888 686,484 - 16,404 Public Service Common Carriers 1,204,528 1,30,911 - 73,617 019 Moduar Housing Units 420,247 202,909 - 217,338 <td< td=""><td>Pardons, Board of</td><td></td><td></td><td></td><td></td></td<>	Pardons, Board of				
616,473 585,386 8,402 22,673 Postsecondary Education, Coordinating Commission for 297 748,756 7,711 7,711 640 Postsecondary Education 838,707 787,665 51,042 650 College Access Challenge Grant 68,820 59,764 9,056 900er Review Board, Nebraska 924,946 857,137 67,809 Power Review Board, Nebraska 194,074 177,674 7,524 8,876 Public Accountancy, Nebraska 182,341 170,895 6,809 4,637 Public Advocacy, Commission on 425 182,341 170,895 6,809 4,637 Public Service Commission 014 Starte Sourd 375,000 - - - 018 Galdar Housing Units 420,247 202,909 217,338 - 17,913 064 Enf of Stds - Commo Carriers 1,204,528 1,130,911 - 7,615 064 Telephone Relay System 65,446 62,572 - 2,874 071 NE Internet Enhmt Fund 8,235	320 Parole Board Salaries	390,778	386,783	-	3,995
Postsecondary Education, Coordinating Commission for 7,711 297 Math/Science Grant Program 17,419 9,708 - 7,711 640 Postsecondary Education 838,707 787,665 - 51,042 650 College Access Challenge Grant 888,200 59,764 - 9,056 9072 Enforcement of Standards 194,074 177,674 7,524 8,876 Public Accountancy, Nebraska State Board of 024 666,484 - 16,404 Public Advocacy, Commission on 425 0 375,000 - - - 914 Salaries - Public Serv Comm 375,000 375,000 - - - 914 Salaries - Public Serv Comm 375,000 - - 7,015 - - 7,015 914 Salaries - Public Serv Comm 375,000 - - 7,015 - - 7,015 914 Salaries - Public Serv Comm 375,000 - - 7,015 - 7,015 - - 7,015 - 7,015 - 7,015	358 Board of Parole	225,695	198,615	8,402	18,678
Commission for 7.711 297 Math/Science Grant Program 17,419 9,708 - 7.711 650 College Access Challenge Grant 68,820 59,764 - 9,056 924,946 957,137 - 67,809 - 67,809 Power Review Board, Nebraska 072 Enforcement of Standards 194,074 177,674 7,524 8,876 Public Accountancy, Nebraska 194,074 177,674 7,524 8,876 Public Accountancy, Nebraska 182,341 170,895 6,809 4,637 Public Advocacy, Commission on 182,341 170,895 6,809 4,637 Public Serv Comm 375,000 - - - 014 Statries - Public Serv Comm 375,000 - - 014 Statries - Public Serv Comm 375,000 - - 7,015 054 Enfor 5tds - Commo Carriers 1,204,528 1,130,911 - 7,015 06 Grain Warehouse Survey 7,015 - <		616,473	585,398	8,402	22,673
297 Math/Science Grant Program 17,419 9,708 - 7,711 640 Postsecondary Education 838,707 787,665 - 9,066 924,946 857,137 - 67,809 Power Review Board, Nebraska 924,946 857,137 - 67,809 Public Accountancy, Nebraska 194,074 177,674 7,524 8,876 Public Accountancy, Nebraska 182,341 170,895 6,809 4,637 Public Advocacy, Commission on 425 0perations 702,888 686,484 - 16,404 Public Service Commission - - - - - - 014 Salaries - Public Serv Comm 375,000 - - - - - 014 Salaries - Public Serv Comm 375,000 - <t< td=""><td></td><td></td><td></td><td></td><td></td></t<>					
640 Postsecondary Education 838,707 787,665 - 51,042 650 College Access Challenge Grant 924,946 857,137 - 67,809 Power Review Board, Nebraska 072 Enforcement of Standards 194,074 177,674 7,524 8,876 Public Accountancy, Nebraska 194,074 177,674 7,524 8,876 Public Accountancy, Nebraska 182,341 170,895 6,809 4,637 Public Accountancy, Nebraska 182,341 170,895 6,809 4,637 Public Accountancy, Nebraska 182,341 170,895 6,809 4,637 Public Accountancy, Commission on 425 Operations - - 16,404 Public Service Commission 702,888 686,484 - 16,404 Public Service Commonsion - - - - - 014 Salaries - Public Service Common Carriers 1,204,528 1,130,911 - 73,617 066 Grain Warehouse Survey 7,015 - - 7,015 064 Telephone Relay System 65,464		17,419	9,708	-	7,711
924,946 857,137 - 67,809 Power Review Board, Nebraska 072 Enforcement of Standards 194,074 177,674 7,524 8,876 Public Accountancy, Nebraska State Board of 084 Enforcement of Standards 182,341 170,895 6,809 4,637 Public Advocacy, Commission on 425 Operations 702,888 686,484 - 16,404 Public Service Commission 014 Salaries - Public Serv Comm 375,000 - - - 019 Modular Housing Units 420,247 202,909 - 217,338 054 Enf of Stds - Common Carriers 1,204,528 1,130,911 - 73,617 060 Grain Warehouse Survey 7,015 - - 7,015 064 Telephone Relay System 65,446 62,572 - 2,874 071 NE Internet Enhmt Fund 8,235 8,056 - 179 983 Enhanced Wireless 911 Fund 270,883 - 60,504 686 Universal Service Fund 356,258 - 662,246 790 Natural Gas Regulation 375,416 223,446 - 151,970		838,707	787,665	-	51,042
Power Review Board, Nebraska 072 Enforcement of Standards 194,074 177,674 7,524 8,876 Public Accountancy, Nebraska State Board of 084 Enforcement of Standards 182,341 170,895 6,809 4,637 Public Advocacy, Commission on 425 Operations 702,888 686,484 - 16,404 Public Service Commission 014 Salaries - Public Serv Comm 375,000 375,000 - - 019 Modular Housing Units 420,247 202,909 - 217,338 054 Enf of Stds - Common Carriers 1,204,528 1,130,911 - 7,015 060 Grain Warehouse Survey 7,015 - - 7,015 071 NE Internet Enhmt Fund 8,235 8,056 - 179 983 Enhanced Wireless 911 Fund 270,887 210,383 - 60,504 686 Universal Service Fund 365,269 356,358 - 8,911 790 Natural Gas Regulation 375,416 223,446 - 151,970 792 Major Oil Pipline Siting 139,838 - - 139,838 - - <td< td=""><td>650 College Access Challenge Grant</td><td>68,820</td><td>59,764</td><td>-</td><td>9,056</td></td<>	650 College Access Challenge Grant	68,820	59,764	-	9,056
072 Enforcement of Standards 194,074 177,674 7,524 8,876 Public Accountancy, Nebraska State Board of 084 Enforcement of Standards 182,341 170,895 6,809 4,637 Public Advocacy, Commission on 425 0perations 702,888 686,484 - 16,404 Public Service Commission 014 Salaries - Public Serv Comm 375,000 - - 014 Salaries - Public Serv Comm 375,000 - - - 014 Salaries - Public Serv Comm 375,000 - - - 014 Salaries - Public Serv Comm 375,000 - - - 014 Salaries - Public Serv Comm 375,000 - - - 015 Modular Housing Units 420,247 202,909 - 217,333 054 Enf of Stds - Common Carriers 1,204,528 1,130,911 - 7,015 064 Telephone Relay System 65,446 62,572 - 2,874 071 NE Internet Enhmt Fund 8,		924,946	857,137		67,809
Public Accountancy, Nebraska State Board of 084 Enforcement of Standards 182,341 170,895 6,809 4,637 Public Advocacy, Commission on 425 Operations 702,888 686,484 - 16,404 Public Service Commission 014 Salaries - Public Serv Comm 375,000 375,000 - - 019 Modular Housing Units 420,247 202,909 217,338 - - 054 Ent of Stds - Common Carriers 1,204,528 1,130,911 - 73,617 - - 7,015 - - 7,015 - - 7,015 - - 7,015 - - 7,015 - 7,015 - 7,015 - 7,015 - 7,015 - 7,015 - 7,015 - 7,015 - 7,015 - 7,015 - 7,015 - 7,015 - 7,015 - 7,015 - 7,015 - 7,015 - 7,015 - 7,015 - 17,93 56,558 6,5,588 - 8,911 <td>Power Review Board, Nebraska</td> <td></td> <td></td> <td></td> <td></td>	Power Review Board, Nebraska				
State Board of 084 Enforcement of Standards 182,341 170,895 6,809 4,637 Public Advocacy, Commission on 425 Operations 702,888 686,484 - 16,404 Public Service Commission 014 Salaries - Public Serv Comm 375,000 375,000 - - 019 Modular Housing Units 420,247 202,909 - 217,338 054 Enf of Stds - Common Carriers 1,204,528 1,130,911 - 73,617 060 Grain Warehouse Survey 7,015 - - 7,015 064 Telephone Relay System 65,446 62,572 - 2,874 071 NE Internet Enhmt Fund 8,235 8,056 - 179 583 Enhanced Wireless 911 Fund 270,887 210,383 - 60,504 686 Universal Service Fund 365,269 356,358 - 8,911 790 Natural Gas Regulation 375,416 223,446 - 151,970 792 Major Oil Pipline Siting 139,838 - - 139,838 3,231,881 2,569,635 - 662,246 <td>072 Enforcement of Standards</td> <td>194,074</td> <td>177,674</td> <td>7,524</td> <td>8,876</td>	072 Enforcement of Standards	194,074	177,674	7,524	8,876
Public Advocacy, Commission on 425 Operations 702,888 686,484 - 16,404 Public Service Commission 019 Modular Housing Units 702,888 686,484 - 16,404 Public Service Commission 019 Modular Housing Units 420,247 202,909 - 217,338 054 Er fof Stds - Common Carriers 1,204,528 1,130,911 - 73,617 060 Grain Warehouse Survey 7,015 - - 7,015 064 Telephone Relay System 65,446 62,572 - 2,874 071 NE Internet Enhmt Fund 8,235 8,056 - 179 583 Enhanced Wireless 911 Fund 270,887 210,383 - 60,504 686 Universal Service Fund 365,269 356,358 - 8,911 790 Natural Gas Regulation 375,416 223,446 - 151,970 792 Major Oil Pipline Siting 139,838 - - 139,838 074 Enf of Stds - Horseracing 550,254 237,346 9,932 302,976 Real Estate Appraiser Board 079 Appraiser Licensing					
425 Operations 702,888 686,484 - 16,404 Public Service Commission 375,000 375,000 - - 014 Salaries - Public Serv Comm 375,000 375,000 - - 019 Modular Housing Units 420,247 202,909 217,338 054 Enf of Stds - Common Carriers 1,204,528 1,130,911 - 73,617 060 Grain Warehouse Survey 7,015 - - 7,015 - - 7,015 064 Telephone Relay System 65,446 62,572 - 2,874 071 NE Internet Enhmt Fund 8,235 8,056 - 179 583 Enhanced Wireless 911 Fund 270,887 210,383 - 60,504 68 01viersal Service Fund 365,269 356,358 - 8,911 790 Natural Gas Regulation 375,416 223,446 - 151,970 151,970 151,970 302,976 Racing Commission, State - - 139,838 - - 662,246 074 Enf of Stds - Horseracing 550,254 237,346 9,932 302,976 302,976	084 Enforcement of Standards	182,341	170,895	6,809	4,637
425 Operations 702,888 686,484 - 16,404 Public Service Commission 375,000 375,000 - - 014 Salaries - Public Serv Comm 375,000 375,000 - - 019 Modular Housing Units 420,247 202,909 - 217,338 054 Enf of Stds - Common Carriers 1,204,528 1,130,911 - 73,617 060 Grain Warehouse Survey 7,015 - - 7,015 064 Telephone Relay System 65,446 62,572 - 2,874 071 NE Internet Enhmt Fund 8,235 8,056 - 179 583 Enhanced Wireless 911 Fund 270,887 210,383 - 60,504 686 Universal Service Fund 365,269 356,358 - 8,911 790 Natural Gas Regulation 375,416 223,446 - 151,970 792 Major Oil Pipline Siting 139,838 - - 139,838 3,231,881 2,569,635 - 662,246 Real Estate Appraiser Board 079 Appraiser Licensing 150,745 116,711 6,780 27,254	Public Advocacy. Commission on				
014 Salaries - Public Serv Comm 375,000 375,000 - - 019 Modular Housing Units 420,247 202,909 - 217,338 054 Enf of Stds - Common Carriers 1,204,528 1,130,911 - 73,617 060 Grain Warehouse Survey 7,015 - - 7,015 064 Telephone Relay System 65,446 62,572 - 2,874 071 NE Internet Enhmt Fund 8,235 8,056 - 179 583 Enhanced Wireless 911 Fund 270,887 210,383 - 60,504 686 Universal Service Fund 365,269 356,358 - 8,911 790 Natural Gas Regulation 375,416 223,446 - 151,970 792 Major Oil Pipline Siting 139,838 - - 139,838 074 Enf of Stds - Horseracing 550,254 237,346 9,932 302,976 Real Estate Appraiser Board 079 Appraiser Licensing 150,745		702,888	686,484	<u> </u>	16,404
019 Modular Housing Units 420,247 202,909 - 217,338 054 Enf of Stds - Common Carriers 1,204,528 1,130,911 - 73,617 060 Grain Warehouse Survey 7,015 - - 7,015 064 Telephone Relay System 65,446 62,572 - 2,874 071 NE Internet Enhmt Fund 8,235 8,056 - 179 583 Enhanced Wireless 911 Fund 270,887 210,383 - 60,504 686 Universal Service Fund 365,269 356,358 - 8,911 790 Natural Gas Regulation 375,416 223,446 - 151,970 792 Major Oil Pipline Siting 139,838 - - 139,838 3,231,881 2,569,635 - 662,246 - 662,246 Real Estate Appraiser Board 074 Enf of Stds - Horseracing 550,254 237,346 9,932 302,976 Real Estate Appraiser Licensing 150,745 116,711	Public Service Commission				
054 Enf of Stds - Common Carriers 1,204,528 1,130,911 - 73,617 060 Grain Warehouse Survey 7,015 - - 7,015 064 Telephone Relay System 65,446 62,572 - 2,874 071 NE Internet Enhmt Fund 8,235 8,056 - 179 583 Enhanced Wireless 911 Fund 270,887 210,383 - 60,504 686 Universal Service Fund 366,269 356,358 - 8,911 790 Natural Gas Regulation 375,416 223,446 - 151,970 792 Major Oil Pipline Siting 139,838 - - 139,838 3,231,881 2,569,635 - 662,246 662,246 Racing Commission, State 550,254 237,346 9,932 302,976 Real Estate Appraiser Board 079 Appraiser Licensing 150,745 116,711 6,780 27,254 Real Estate Commission, State 150,745 116,711 6,780 27,254	014 Salaries - Public Serv Comm	375,000	375,000	-	-
060 Grain Warehouse Survey 7,015 - - 7,015 064 Telephone Relay System 65,446 62,572 - 2,874 071 NE Internet Enhmt Fund 8,235 8,056 - 179 583 Enhanced Wireless 911 Fund 270,887 210,383 - 60,504 686 Universal Service Fund 365,269 356,358 - 8,911 790 Natural Gas Regulation 375,416 223,446 - 151,970 792 Major Oil Pipline Siting 139,838 - - 139,838 3,231,881 2,569,635 - 662,246 Racing Commission, State - 550,254 237,346 9,932 302,976 Real Estate Appraiser Board - 150,745 116,711 6,780 27,254 Real Estate Commission, State - 150,745 116,711 6,780 27,254	019 Modular Housing Units	420,247	202,909	-	217,338
064 Telephone Relay System 65,446 62,572 - 2,874 071 NE Internet Enhmt Fund 8,235 8,056 - 179 583 Enhanced Wireless 911 Fund 270,887 210,383 - 60,504 686 Universal Service Fund 365,269 356,358 - 8,911 790 Natural Gas Regulation 375,416 223,446 - 151,970 792 Major Oil Pipline Siting 139,838 - - 139,838 3,231,881 2,569,635 - 662,246 62,246 Racing Commission, State - 139,838 - - 662,246 074 Enf of Stds - Horseracing 550,254 237,346 9,932 302,976 Real Estate Appraiser Board - 150,745 116,711 6,780 27,254 079 Appraiser Licensing 150,745 116,711 6,780 27,254	054 Enf of Stds - Common Carriers	1,204,528	1,130,911	-	73,617
071 NE Internet Enhmt Fund 8,235 8,056 - 179 583 Enhanced Wireless 911 Fund 270,887 210,383 - 60,504 686 Universal Service Fund 365,269 356,358 - 8,911 790 Natural Gas Regulation 375,416 223,446 - 151,970 792 Major Oil Pipline Siting 139,838 - - 139,838 3,231,881 2,569,635 - 662,246 662,246 Racing Commission, State 074 Enf of Stds - Horseracing 550,254 237,346 9,932 302,976 Real Estate Appraiser Board 079 Appraiser Licensing 150,745 116,711 6,780 27,254 Real Estate Commission, State 150,745 116,711 6,780 27,254	060 Grain Warehouse Survey	7,015	-	-	7,015
583 Enhanced Wireless 911 Fund 270,887 210,383 - 60,504 686 Universal Service Fund 365,269 356,358 - 8,911 790 Natural Gas Regulation 375,416 223,446 - 151,970 792 Major Oil Pipline Siting 139,838 - - 139,838 3,231,881 2,569,635 - 662,246 Racing Commission, State 550,254 237,346 9,932 302,976 Real Estate Appraiser Board 150,745 116,711 6,780 27,254 Real Estate Commission, State 150,745 116,711 6,780 27,254			62,572	-	-
686 Universal Service Fund 365,269 356,358 - 8,911 790 Natural Gas Regulation 375,416 223,446 - 151,970 792 Major Oil Pipline Siting 139,838 - - 139,838 3,231,881 2,569,635 - 662,246 Racing Commission, State 550,254 237,346 9,932 302,976 Real Estate Appraiser Board 150,745 116,711 6,780 27,254 Real Estate Commission, State 150,745 116,711 6,780 27,254				-	
790 Natural Gas Regulation 375,416 223,446 - 151,970 792 Major Oil Pipline Siting 139,838 - - 139,838 3,231,881 2,569,635 - 662,246 Racing Commission, State 074 Enf of Stds - Horseracing 550,254 237,346 9,932 302,976 Real Estate Appraiser Board 079 Appraiser Licensing 150,745 116,711 6,780 27,254 Real Estate Commission, State 150,745 116,711 6,780 27,254				-	
792 Major Oil Pipline Siting 139,838 - - 139,838 3,231,881 2,569,635 - 662,246 Racing Commission, State 074 Enf of Stds - Horseracing 550,254 237,346 9,932 302,976 Real Estate Appraiser Board 079 Appraiser Licensing 150,745 116,711 6,780 27,254 Real Estate Commission, State 150,745 116,711 6,780 27,254				-	
3,231,881 2,569,635 - 662,246 Racing Commission, State 074 Enf of Stds - Horseracing 550,254 237,346 9,932 302,976 Real Estate Appraiser Board 079 Appraiser Licensing 150,745 116,711 6,780 27,254 Real Estate Commission, State - - - - - 662,246	-		223,446	-	
Racing Commission, State 074 Enf of Stds - Horseracing550,254237,3469,932302,976Real Estate Appraiser Board 079 Appraiser Licensing150,745116,7116,78027,254Real Estate Commission, State	792 Major Oli Pipline Siting			<u> </u>	
074Enf of Stds - Horseracing550,254237,3469,932302,976Real Estate Appraiser Board 079Appraiser Licensing150,745116,7116,78027,254Real Estate Commission, State		3,231,881	2,569,635	<u> </u>	662,246
Real Estate Appraiser Board 079 Appraiser Licensing 150,745 116,711 6,780 27,254 Real Estate Commission, State	-				
079 Appraiser Licensing 150,745 116,711 6,780 27,254 Real Estate Commission, State <	074 Enf of Stds - Horseracing	550,254	237,346	9,932	302,976
Real Estate Commission, State	Real Estate Appraiser Board				
	079 Appraiser Licensing	150,745	116,711	6,780	27,254
	Real Estate Commission, State				
		585,333	552,957	22,781	9,595

AGENCY/PROGRAM	LIMITATION	ACTUAL	CERTIFIED PSL CARRYOVER	UNDER LIMITATION
Retirement Systems, Public Employees				
041 Retirement/Deferred Comp Adm	2,199,700	2,012,333	87,534	99,833
042 Board Member Expenses	7,350	4,900	275	2,175
·	2,207,050	2,017,233	87,809	102,008
Revenue, Department of				
013 Salary - State Tax Commissioner	172,577	166,773	5,712	92
102 Revenue Administration	16,455,392	14,388,830	594,344	1,472,218
111 Motor Fuel Tax	1,320,752	939,967	39,729	341,056
112 Property Tax Assessment	1,729,159	1,478,550	56,304	194,305
160 Lottery Administration	1,343,654	1,045,000	44,472	254,182
164 Gamblers Assistance	100,815	78,374	2,729	19,712
165 Charitable Gaming	1,431,842	944,761	40,292	446,789
	22,554,191	19,042,255	783,582	2,728,354
Roads, Department of				
568 Highway Administration	10,415,361	8,856,075	331,103	1,228,183
569 Construction	49,025,299	45,124,517	1,990,130	1,910,652
572 Service and Support	6,756,280	6,352,633	256,709	146,938
574 Highway Maintenance	44,203,020	39,428,250	1,715,717	3,059,053
	110,399,960	99,761,475	4,293,659	6,344,826
Secretary of State	05.000	05.000		
009 Salary - Secretary of State	85,000	85,000	-	-
022 Departmental Administration	214,900	144,946	-	69,954
045 Election Administration	354,839 347,476	256,645 321,963	-	98,194 25,513
051 Enf of Stds - Corporations 053 Enf of Stds - Collection Agencies	49,002	39,193	-	9,809
086 Enf of Stds - Records Mgmt	581,725	445,694	_	136,031
089 Comm Code Central Filing	481,310	405,449	-	75,861
	2,114,252	1,698,890	<u> </u>	415,362
State Patrol, Nebraska				
189 Command & Support	7,009,782	6,960,636	49,146	-
190 Criminal Investigations	14,252,533	11,083,399	388,623	2,780,511
195 Road Operations	17,320,711	16,797,726	138,271	384,714
205 Carrier Enforcement	8,991,566	5,987,715	105,557	2,898,294
575 Byrne Grants	437,433	247,876	2,900	186,657
630 State Capitol Security	576,631	571,634	4,997	-
850 Public Safety Comm System	87,306	79,515	3,229	4,562
	48,675,962	41,728,501	692,723	6,254,738
State Treasurer				
012 Salary - State Treasurer	85,000	85,000	-	-
024 State Disbursement Unit	1,184,864	1,129,720	-	55,144
503 Treasury Management	427,101	394,238	-	32,863
505 Educational Savings Plan	87,329	85,647	-	1,682
512 Unclaimed Property	363,955	318,021	-	45,934
659 Long-Term Care Savings Plan	12,633	10,285	<u> </u>	2,348
	2,160,882	2,022,911		137,971

AGENCY/PROGRAM	LIMITATION	ACTUAL	CERTIFIED PSL CARRYOVER	UNDER LIMITATION
Supreme Court				
003 Salaries - Supreme Court Judges	1,070,268	1,064,917	-	5,351
004 Salaries - Appellate Court Judges	871,505	848,385	-	23,120
005 Salaries - Retired Judges	307,672	237,039	-	70,633
006 Salaries - Dist & Juv Judges	9,475,698	9,279,935	-	195,763
007 Salaries - County Judges	7,796,144	7,715,243	-	80,901
034 Court Administrator	3,700,000	3,559,470	-	140,530
040 State Law Library	110,000	105,100	-	4,900
235 Prob Contractual Serv	491,273	240,099	-	251,174
396 County Court System	11,953,650	11,448,612	12,862	492,176
397 Statewide Probation	13,264,619	12,658,819	17,924	587,876
398 Intensive Probation	2,258,699	1,943,111	1,259	314,329
399 District Court Reporters	3,650,000	3,554,520	-	95,480
405 Court Of Appeals	840,000	818,890	-	21,110
420 Specialized Court Operations	1,216,602	926,914	-	289,688
435 Community Corrections	9,979,313	7,832,083	3,592	2,143,638
570 Computer Automation	571,122	527,844		43,278
-	67,556,565	62,760,981	35,637	4,759,947
ax Equalization and Review Commission				
115 Operations	578,406	541,732	22,972	13,702
Tourism Commission, Nebraska				
618 Tourism Promotion	861,939	540,128	34,106	287,705
Veterans' Affairs, Department of				
036 Department Administration	648,346	578,692	23,836	45,818
037 Veteran Cemetery System	145,694	134,394	4,415	6,885
	794,040	713,086	28,251	52,703
Wheat Development, Utilization, and				
Marketing Board, Nebraska				
381 Nebraska Wheat Board	161,452	150,534	6,265	4,653
Norkers' Compensation Court, Nebraska				
526 WC Judges' Salaries	990,005	985,009	-	4,996
530 WC Court Administration	2,192,018	2,092,312	-	99,706
635 Acting Judges' Salaries	51,339	-	-	51,339
-	3,233,362	3,077,321	<u> </u>	156,041
	850 222 544	765 226 119 \$	25 226 062 ¢	69 770 464
TOTAL STATE	859,232,544	765,226,118 \$	25,226,962 \$	68,779,464
		48,792,743		
		769,468,420		
	_	126,975,812		
TOTAL GROSS PAY TO EMPLOYEES	\$	1,710,463,093		

State of Nebraska ANALYSIS OF PERSONAL SERVICES

For the years ended June 30, 2010 through June 30, 2014

	 2010	 2011	 2012	 2013	 2014
TOTAL GROSS PAY TO					
EMPLOYEES	\$ 1,609,256,976	\$ 1,600,108,330	\$ 1,620,412,785	\$ 1,652,338,313	\$ 1,710,463,093
STATE CONTRIBUTIONS:					
Health Insurance	236,702,905	243,431,968	243,771,915	213,343,895	199,398,582
Social Security and Medicare	98,018,046	98,001,401	97,957,208	105,315,805	94,610,474
Retirement	110,257,009	111,457,117	110,294,041	112,360,579	96,758,166
Workers' Compensation Wage Loss	10,810,754	14,755,972	14,185,624	14,185,560	17,177,734
Life Insurance	1,196,300	1,579,367	1,577,783	1,615,494	1,224,139
Employee Benefits-University (1)	-	-	-	-	62,885,836
Unemployment Insurance	2,699,634	3,207,114	3,232,956	2,782,019	2,003,122
Tuition Assistance	4,384,585	4,672,772	5,307,696	10,747,739	10,898,704
Other State Contributions	 295,811	 299,662	 309,006	 338,432	 270,254
TOTAL STATE CONTRIBUTIONS	 464,365,044	 477,405,373	 476,636,229	 460,689,523	 485,227,012
TOTAL PERSONAL SERVICES	\$ 2,073,622,020	\$ 2,077,513,703	\$ 2,097,049,014	\$ 2,113,027,836	\$ 2,195,690,105

(1) The University of Nebraska grouped employee benefits starting in 2014.

State of Nebraska SCHEDULE OF FUND EQUITY BY FUND TYPE

AGENCY	2010	2011	2012	2013	2014
Abstracters, Board of Examiners					
Cash	\$ 116,515	\$ 76,988	\$ 114,742	\$ 73,509	\$ 115,584
Accountability and Disclosure					
Commission, Nebraska					
Cash	966,529	993,076	1,023,671	1,090,574	748,587
Administrative Services					
Cash	56,356,030	51,149,124	44,533,536	36,095,359	35,368,014
Federal	(835,838)	(23,596,825)			(7,093,657
Revolving	70,125,959	73,370,001	84,017,376	94,059,956	88,318,437
Trust	50,128,806	70,397,197	68,565,500	47,463,629	42,032,807
	175,774,957	171,319,497	187,721,456	168,785,263	158,625,601
Aeronautics, Department of					
Cash	6,106,281	6,369,369	6,991,218	7,412,756	7,627,543
Trust	6,606,533	6,625,566	7,006,523	6,724,247	6,654,269
	12,712,814	12,994,935	13,997,741	14,137,003	14,281,812
Agriculture, Department of					
Cash	2,737,157	3,154,510	3,271,168	3,905,196	3,797,426
Federal	3,231,317	3,111,617	3,527,863	3,283,547	3,266,965
Revolving	4,698	13,574	33,820	38,097	54,153
J	5,973,172	6,279,701	6,832,851	7,226,840	7,118,544
Aminulture Ctate Decard of					
Agriculture, State Board of Cash	072 402	905 000	1 009 670	1 111 0/6	000.261
Trust	972,492 7,995,979	895,000	1,008,670	1,111,846	900,261
Tust	8,968,471	895,000	1,008,670	1,111,846	900,261
Arts Council, Nebraska Cash	10,144	(1,075,141)	16,804	17,301	26,914
Federal	34,883	(1,073,141) 116,770	85,443	97,385	74,919
	45,027	(958,371)	102,247	114,686	101,833
	<u>.</u>		i	- <u> </u>	i
Attorney General	E E62 022	4 802 060	6 011 028	6 161 260	2 220 404
Cash Federal	5,563,932	4,892,060	6,011,928	6,161,360	3,328,494
Revolving	224,970 99,090	197,640 49,460	65,967 53,443	20,310 73,144	108,311 159,219
Trust	518,489	224,795	153,570	69,761	70,562
	6,406,481	5,363,955	6,284,908	6,324,575	3,666,586
Auditor of Public Accounts	400.074	070.000	405 400	007 400	50.040
Cash	196,374	373,396	485,402	207,133	52,913
Banking and Finance, Department of					
Cash	26,031,013	12,718,258	16,587,231	20,967,104	22,226,681
	26,031,013	12,718,258	16,587,231	20,967,104	22,226,681
Barber Examiners, Board of					
Cash	204,183	176,407	192,980	183,484	180,428
		-,			
Blind and Visually Impaired, Commission for					
Cash	53,427	32,906	149,933	137,136	120,252
Federal	258,532	335,655	34,712	-	108,423
Trust	197,580	173,958	60,626	62,073	63,974
	509,539	542,519	245,271	199,209	292,649

State of Nebraska SCHEDULE OF FUND EQUITY BY FUND TYPE

AGENCY	2010	2011	2012	2013	2014
Brand Committee, Nebraska					
Cash	710,877	704,991	808,907	1,156,069	1,057,617
Corn Development, Utilization and Marketing Board, Nebraska					
Cash Federal	934,574 28,494	1,324,770 -	1,188,922 -	1,906,991 -	2,223,131
-	963,068	1,324,770	1,188,922	1,906,991	2,223,131
Correctional Services, Department of					
Cash	1,072,314	1,223,891	1,474,537	1,187,229	1,315,616
Federal	1,301,175	1,117,530	1,210,807	1,043,347	888,590
Revolving	10,399,049	13,714,955	14,174,617	14,775,987	14,603,616
Trust	5,179,638	5,885,002	6,093,758	5,614,603	6,042,069
-	17,952,176	21,941,378	22,953,719	22,621,166	22,849,891
Criminal Justice, Commission on Law Enforcement and					
Cash	1,994,667	2,575,227	2,692,433	2,096,669	2,018,132
Federal	826,338	878,374	623,566	422,412	340,350
-	2,821,005	3,453,601	3,315,999	2,519,081	2,358,482
Dairy Industry Development Board, Nebraska					
Cash	89,216	176,020	87,234	87,530	103,737
Deaf/Hard of Hearing, Commission for the					
Cash	33,510	29,372	18,456	30,309	19,572
Dry Bean Commission					
Cash _	264,383	195,120	138,081	103,626	54,557
Economic Development, Department of (1)					
Cash	32,709,431	26,922,905	28,320,983	32,947,247	36,347,966
Federal	6,010,547	5,338,893	10,443,506	12,827,875	13,016,529
-	38,719,978	32,261,798	38,764,489	45,775,122	49,364,495
Education, State Department of					
Cash	11,995,884	14,718,942	14,926,382	13,941,472	12,760,273
Federal	10,507,537	11,454,303	11,430,052	12,280,700	11,246,515
Revolving	253,922	238,825	255,284	238,719	272,880
Trust _	<u>64,185,579</u> 86,942,922	<u>63,110,939</u> 89,523,009	62,534,513 89,146,231	70,601,704 97,062,595	76,838,341 101,118,009
-	00,942,922	09,525,009	09,140,201	97,002,090	101,110,009
Educational Lands and Funds, Board of					
Cash	4,251,236	3,547,732	3,683,364	3,263,165	5,094,147
Trust	<u>447,512,408</u> 451,763,644	529,703,095 533,250,827	533,039,989 536,723,353	<u>623,043,299</u> 626,306,464	<u>689,200,152</u> 694,294,299
- Educational Telecommunications					
Commission, Nebraska					
Cash	504,190	947,173	557,475	496,972	435,404
Federal	4,392	4,392	4,392	4,392	4,392
Trust _	25,458	38,330	22,000	22,000	22,000
_	534,040	989,895	583,867	523,364	461,796

State of Nebraska SCHEDULE OF FUND EQUITY BY FUND TYPE

AGENCY	2010	2011	2012	2013	2014
Electrical Board, Nebraska					
Cash	802,672	716,254	447,580	934,599	690,772
Energy Agency					
Cash	500,553	430,849	491,769	1,830,016	566,131
Federal	1,405,951	12,081,460	12,808,017	12,822,617	14,109,267
Trust	33,042,241	33,677,327	34,211,201	33,178,372	34,864,477
_	34,948,745	46,189,636	47,510,987	47,831,005	49,539,875
Engineers and Architects, Board of Examiners for Professional					
Cash _	739,761	770,136	895,175	952,746	1,015,186
Environmental Quality, Department of					
Cash	18,519,587	18,152,737	15,721,326	15,314,146	17,404,897
Federal	1,018,030	2,247,235	2,080,281	1,039,567	1,008,195
Trust	321,554,588	344,035,388	356,418,245	375,435,713	392,613,438
	341,092,205	364,435,360	374,219,852	391,789,426	411,026,530
Equal Opportunity Commission					
Federal	762,212	900,320	958,147	1,073,504	1,184,073
Ethanol Board, Nebraska					
Cash	9,376,086	3,147,534	1,506,106	269,905	261,988
Federal	2,561	2,649	2,719	2,764	2,764
	9,378,647	3,150,183	1,508,825	272,669	264,752
Fire Marshal, State					
Cash	2,052,423	2,218,034	2,360,654	2,416,918	2,571,743
Federal	66,032	80,028	32,132	6,915	52,857
	2,118,455	2,298,062	2,392,786	2,423,833	2,624,600
Foster Care Review Board, State					
Cash	14,646	16,927	16,265	19,193	23,711
Trust	17,888	18,102	18,029	17,670	18,013
	32,534	35,029	34,294	36,863	41,724
Game and Parks Commission					
Cash	77,988,312	82,868,606	92,963,606	90,053,015	86,051,010
Federal	582,832	1,493,399	959,816	(94,954)	154,655
	78,571,144	84,362,005	93,923,422	89,958,061	86,205,665
Geologists, Board of					
Cash _	57,456	56,520	58,463	65,610	72,489
Grain Sorghum Development,					
Utilization and Marketing Board Cash	144,996	101,466	120,157	72,140	45,930
-				<u>_</u>	·
Health and Human Services, Department of Cash	55,486,545	59,344,503	60,478,025	69,265,093	74,823,649
Federal	57,329,782	58,460,451	46,115,316	42,627,111	37,869,951
Trust	365,669,663	412,951,150	373,203,754	428,677,123	459,722,296
—	478,485,990	530,756,104	479,797,095	540,569,327	572,415,896

For the years ended June 30, 2010 through June 30, 2014

AGENCY	2010	2011	2012	2013	2014
Historical Society, Nebraska State					
Cash	344,851	232,469	237,986	442,987	294,080
Federal	288,053	253,056	320,448	330,728	317,569
Trust	205,405	212,723	218,547	241,288	220,729
	838,309	698,248	776,981	1,015,003	832,378
Indian Affairs, Commission on					
Cash	1,616	17,464	18,433	27,471	15,671
Federal		-	24,100	6,943	7,080
	1,616	17,464	42,533	34,414	22,751
Insurance, Department of					
Cash	17,675,452	12,519,470	13,324,757	13,801,565	14,692,724
Trust	7,872,868	8,000,485	8,772,333	9,651,652	19,907,443
	25,548,320	20,519,955	22,097,090	23,453,217	34,600,167
Investment Council, Nebraska					
Cash	1,039,060	670,813	785,484	1,093,187	1,356,087
Labor, Department of					
Cash	969,751	913,284	1,804,339	2,999,008	4,589,548
Federal	1,763,440	2,755,639	2,997,514	3,067,922	2,414,223
Trust	47,428,681	53,286,031	53,472,222	53,934,721	56,602,021
	50,161,872	56,954,954	58,274,075	60,001,651	63,605,792
Land Surveyors, State Board of Examiners for					
Cash	37,451	53,757	40,636	60,188	47,357
Landscape Architects, Board of					
Cash	22,909	22,266	25,087	25,859	28,333
Latino-American Commission					
Cash	100	100	4,065	100	100
Legislative Council					
Cash	411,920	231,084	233,714	336,660	395,531
Library Commission, Nebraska					
Cash	53,053	390,162	380,989	91,898	70,379
Federal	157,807	117,687	272,867	167,860	(80,802)
Trust	78,391	84,826	76,465	102,781	129,128
	289,251	592,675	730,321	362,539	118,705
Liquor Control Commission, Nebraska Cash	62,811	65,554	104,202	91,515	88,653
					· · · · · · · · · · · · · · · · · · ·
Military, Department of	4 500 000	0.040.470	0.040.055	4 074 047	
Cash	4,563,639	3,942,170	3,646,655	1,671,317	639,074
Construction Federal	18	-	-		-
rederal	2,206,357 6,770,014	<u>1,261,013</u> 5,203,183	<u>1,495,789</u> 5,142,444	<u>1,243,727</u> 2,915,044	1,324,572 1,963,646
Motor Vahiala Industry Licensis					
Motor Vehicle Industry Licensing					
Board, Nebraska Cash	202 002	389,480	449,234	515 709	612 245
Cash	323,283	309,400	448,204	545,708	613,345

For the years ended June 30, 2010 through June 30, 2014

AGENCY	2010	2011	2012	2013	2014
Motor Vehicles, Department of					
Cash	17,797,554	18,144,956	17,778,112	20,760,813	22,546,008
Federal	(140,449)	23,484	(10,715)	(16,468)	(33,528)
Trust	46,612	46,612	46,612	46,612	46,612
-	17,703,717	18,215,052	17,814,009	20,790,957	22,559,092
Natural Resources, Department of					
Cash	14,068,491	15,935,578	18,666,148	20,045,632	15,171,752
Federal	113,144	173,065	115,699	86,587	89,888
-	14,181,635	16,108,643	18,781,847	20,132,219	15,261,640
Oil and Gas Conservation Commission, Nebraska					
Cash	862,717	717,972	660,182	490,964	876,080
Federal	(10,156)	(10,327)	(6,821)	(24,559)	(6,911)
Trust	30,531	36,615	37,590	35,385	36,072
-	883,092	744,260	690,951	501,790	905,241
Postsecondary Education, Coordinating Commission for					
Cash	9,688,097	9,822,560	10,603,500	12,504,910	11,607,293
Federal	11,622	12,019	12,339	10,601	10,807
Trust	15,967	11,117	11,413	11,685	16,822
-	9,715,686	9,845,696	10,627,252	12,527,196	11,634,922
Power Review Board , Nebraska					
Cash	200,160	421,551	278,619	386,498	431,097
Public Accountancy, Nebraska State Board of	105 704	107 101	407 000	500.040	540 404
Cash	435,761	437,124	497,036	522,218	549,104
Public Advocacy, Commission on	4 7 40 000	4 000 055	4 5 40 000	4 007 007	
Cash	1,742,938	1,609,255	1,542,289	1,337,297	1,457,377
Public Service Commission	05 770 404	00 507 707	47 007 070		
Cash	35,773,164	38,567,737	47,037,976	49,320,761	54,247,164
Trust			47.027.076	40.000.761	3,128,017
-	35,773,164	38,567,737	47,037,976	49,320,761	57,375,181
Racing Commission, State Cash	211,011	146,227	119,227	241,442	204,074
	211,011	140,227	119,227	241,442	204,074
Real Property Appraiser Board	004 440	004 500	404.000	500.044	000.444
Cash	201,410	324,538	464,069	560,014	608,141
Real Estate Commission, State					
Cash	553,489	399,689	877,415	777,661	971,074
Retirement Systems, Public Employees'					
Cash	2,866,148	1,814,782	1,371,548	400,598	357,784
Trust	8,075,121,944	9,747,508,646	9,400,557,538	11,008,450,201	12,384,471,180
-	8,077,988,092	9,749,323,428	9,401,929,086	11,008,850,799	12,384,828,964
Revenue, Department of	04 474 000	40,000,007	47 100 050	00 4 40 000	04 500 010
Cash	21,174,029	18,298,927	17,432,859	22,148,630	21,539,312
Trust	5,838,345	4,473,642	4,446,979	5,708,716	4,716,279
_	27,012,374	22,772,569	21,879,838	27,857,346	26,255,591

For the years ended June 30, 2010 through June 30, 2014

AGENCY	2010	2011	2012	2013	2014
Roads, Department of					
Cash	96,691,494	158,953,305	185,670,424	186,674,872	238,096,330
Federal	407,489	405,624	-	-	-
Revolving	1,056,135	-	-	-	-
-	98,155,118	159,358,929	185,670,424	186,674,872	238,096,330
Secretary of State					
Cash	6,168,097	5,720,710	4,934,235	4,785,051	4,629,510
Revolving	316,784	222,654	146,300	191,520	131,369
-	6,484,881	5,943,364	5,080,535	4,976,571	4,760,879
State Colleges					
Cash	26,980,748	31,126,678	31,033,192	29,964,230	27,790,741
Federal	507,699	718,268	626,109	449,370	520,244
Revolving	7,510,067	9,703,756	10,453,341	17,647,207	15,265,985
Trust	(4,763,098)	(4,702,898)	(4,163,846)	(2,341,374)	(2,859,045)
-	30,235,416	36,845,804	37,948,796	45,719,433	40,717,925
State Patrol, Nebraska					
Cash	13,807,692	13,239,364	9,493,651	10,746,563	10,019,888
Federal	(470,490)	(389,827)	(366,445)	(144,259)	(304,590)
Revolving	433,213	729,678	837,453	769,911	893,236
-	13,770,415	13,579,215	9,964,659	11,372,215	10,608,534
State Treasurer					
General	295,132,241	500,285,289	495,562,229	811,229,706	672,874,669
Cash Reserve	467,201,627	313,201,677	428,878,372	384,121,402	719,065,306
Cash	776,889	(453,457)	940,529	1,006,429	1,504,766
Construction	28,648,435	20,930,344	32,700,428	104,665,261	92,551,287
Trust	102,781,377	117,528,396	112,195,238	113,807,472	114,733,459
-	894,540,569	951,492,249	1,070,276,796	1,414,830,270	1,600,729,487
Supreme Court					
Cash	14,977,896	14,285,558	15,419,018	14,121,644	11,800,993
Federal	351,774	368,695	402,334	223,438	243,084
-	15,329,670	14,654,253	15,821,352	14,345,082	12,044,077
Tax Equalization and Review Commission					
Cash	137,227	182,108	145,193	133,373	105,360
Technical Community Colleges, Nebraska					
Coordinating Commission for					
Cash	4,996	5,167	5,305	5,431	5,537
Tourism Commission, Nebraska (1)					
Cash				1,950,449	2,820,318
University of Nebraska					
Cash	208,846,976	243,116,140	270,699,143	309,092,024	334,929,843
Construction	224,240	231,906	238,081	243,763	248,497
Federal	6,125,791	9,604,011	4,705,754	(550,361)	(2,834,407)
Revolving	156,157,161	196,575,013	222,976,689	251,248,210	248,557,182
Trust	322,028,499	349,526,909	355,730,414	390,756,367	443,555,458
-	693,382,667	799,053,979	854,350,081	950,790,003	1,024,456,573

For the years ended June 30, 2010 through June 30, 2014

AGENCY	2010	2011	2012	2013	2014
Veterans' Affairs, Department of					
Cash	5,250	29,939	52,307	80,930	86,784
Construction	83,273	86,119	88,412	90,523	92,280
Trust	3,584,883	3,607,617	4,196,467	1,362,381	1,335,506
	3,673,406	3,723,675	4,337,186	1,533,834	1,514,570
Wheat Development, Utilization and Marketing Board, Nebraska					
Cash	588,896	522,045	339,971	173,590	592,142
Workers' Compensation Court, Nebraska Cash	8,765,913	6,761,707	5,964,293	5,782,614	5,889,109
Federal	95	95	95		
Trust	4,976,748	4,057,836	3,050,957	2,034,186	4,629,457
	13,742,756	10,819,638	9,015,345	7,816,800	10,518,566
STATE TOTALS					
GENERAL	295,132,241	500,285,289	495,562,229	811,229,706	672,874,669
CASH RESERVE	467,201,627	313,201,677	428,878,372	384,121,402	719,065,306
CASH	828,390,335	899,523,895	972,421,040	1,030,975,519	1,111,119,218
CONSTRUCTION	28,955,966	21,248,369	33,026,921	104,999,547	92,892,064
FEDERAL	94,071,923	89,516,393	91,576,847	83,475,340	78,010,328
REVOLVING	246,356,078	294,617,916	332,948,323	379,042,751	368,256,077
TRUST	9,867,882,003	11,750,519,406	11,379,976,637	13,174,712,267	14,738,811,536
	\$ 11,827,990,173	\$ 13,868,912,945	\$ 13,734,390,369	\$ 15,968,556,532	\$ 17,781,029,198

State Of Nebraska SCHEDULE OF MAJOR AID PAYMENTS

For the years ended June 30, 2010 through June 30, 2014

PROGRAM	2010	2011		2012		2013	-	2014
Medicaid \$	1,546,563,829 \$	1,539,046,677	\$	1,534,554,729	\$	1,682,578,349	- \$	1,727,311,238
Education Aid (1)	1,394,538,389	1,483,228,678	Ψ	1,384,041,759	Ψ	1,358,253,258	Ψ	1,389,823,192
Higher Education Aid Payments and Scholarships	364,190,952	436,597,104		447,718,951		446,345,825		458,979,436
Child Welfare Aid				-		166,458,370		190,347,070
Welfare Client Eligibility & Service Vendor						100,100,010		100,011,010
Payments	403,732,631	392,698,235		411,686,244		201,534,977		190,292,341
Property Tax Credit	114,346,175	113,689,195		113,843,519		113,888,038		114,429,015
Community Mental Retardation Programs	83,033,177	92,575,100		101,576,760		108,277,558		112,185,687
Public Transportation Systems	48,577,217	87,435,317		86,833,421		81,935,776		101,057,596
Aid to Community Colleges	86,966,256	86,758,025		86,758,025		87,870,147		91,384,953
Behavioral Health Aid	94,973,458	96,789,960		94,970,043		99,656,997		85,887,748
Children's Health Insurance	46,052,152	50,838,132		53,939,052		66,631,788		76,703,940
Community Health Programs	58,364,231	61,210,818		71,015,771		65,271,377		66,379,589
Aid to Local Government for Homestead								
Exemption	65,569,800	68,607,607		67,574,378		67,229,037		64,730,230
Universal Service Fund	49,377,036	53,641,715		46,141,326		48,641,444		46,079,429
Aid to Local Entities from Temporary School Fund	36,275,244	42,363,327		39,114,897		45,761,459		44,016,432
Wastewater Treatment and Related Construction	47,072,557	52,448,302		42,314,123		30,922,897		32,498,253
Governor's Emergency Program	14,365,460	26,047,637		32,774,792		32,238,453		30,358,167
Public Employee Retirement-def. benefit plans	25,589,490	27,420,010		28,344,698		29,991,325		24,290,810
Economic Development	29,850,671	46,126,173		34,164,144		29,145,251		22,242,864
Environmental Trust Act	11,541,663	13,575,597		15,714,901		18,376,586		20,749,808
Municipal Equalization	16,547,038	18,394,596		17,140,273		19,984,909		19,793,963
Water Conservation and Resource Development	10,873,127	9,557,680		8,372,500		9,739,027		19,237,913
Programs for the Aged	17,298,040	16,873,962		17,052,900		17,748,075		17,122,455
Airport Construction and Development	19,638,792	23,219,873		22,533,741		13,460,825		15,151,347
Biomedical Research	14,000,000	14,000,000		14,000,000		14,000,000		14,000,000
Energy Grants	19,929,285	40,972,320		42,804,565		25,633,134		13,106,573
Public Health Aid	12,289,394	12,401,339		11,295,563		12,566,086		13,024,925
State Fair Support	30,601,867	15,848,361		10,760,586		14,842,346		12,927,257
Industry Recruitment	2,720,960	3,088,005		4,053,122		8,174,885		10,130,105
Aid to Local Taxing Entities from Highway Tax								
Fund	10,481,933	8,330,121		8,854,941		9,219,707		9,242,219
School Assistance and Support Aid	3,335,004	3,047,593		5,898,004		7,812,044		9,079,486
Vocational Rehabilitation	9,075,044	7,446,654		7,465,116		7,998,386		8,264,337
Civil Defense	17,158,949	11,751,463		12,288,976		8,794,782		7,744,832
Enhanced Wireless 911 Fund	5,403,255	6,804,614		6,900,348		8,960,567		7,412,593
Division of Employment	9,649,364	7,937,712		10,229,391		8,554,983		6,374,712
State Fair Support	22,823,737	11,314,556		3,450,499		3,853,458		3,970,216
Gerneral Operations	1,207,818	1,842,399		1,744,087		4,148,207		3,056,388
OASDI Disability Determination	3,185,575	3,339,719		3,268,808		3,006,398		2,963,469
Law Enforcement & Criminal Justice	4,415,445	5,904,535		6,759,149		5,501,369		2,873,470
Cancer Research Aid	3,323,614	3,038,041		2,270,224		2,779,780		2,617,435
Convention Center Financing	3,041,303	2,396,299		1,036,037		3,715,608		2,580,939
Witness Protection Program	2,344,526	2,651,137		2,335,689		2,078,786		2,236,228
All Other	65,061,556	65,142,299		39,542,980		42,610,463		44,023,662
TOTAL AID PAYMENTS	4,821,238,955 \$	5,063,702,831	\$	4,957,186,277	\$	5,032,261,812	\$	5,136,682,322
FUND TYPE CLASSIFICATION:								
GENERAL \$	2,111,170,948 \$	2,096,144,328	\$	2,229,405,890	\$	2,354,432,341	\$	2,469,548,829
CASH	429,172,294	466,831,001	Ψ	469,016,313	Ψ	475,351,853	Ŷ	506,814,623
CONSTRUCTION	-	35,293		429,803		1,038,554		20,633
FEDERAL	2,030,485,440	2,317,315,330		2,079,648,206		2,022,068,987		1,966,034,999
REVOLVING	13,976,753	14,858,430		20,035,340		13,916,989		16,118,481
TRUST	236,433,520	168,518,449		158,650,725		165,453,088		178,144,757
TOTAL \$	4,821,238,955 \$	5,063,702,831	\$	4,957,186,277	\$	5,032,261,812	\$	5,136,682,322

Note (1) Special Education and State Aid to Schools have been consolidated into Education Aid

State of Nebraska SCHEDULE OF TOTAL EXPENDITURES BY AGENCY - ALL FUNDS

2014 Rank	AGENCY	2005	2006	2007	2008	2009	2010	2011	2012	2013	2014
	Health and Human Services System - Health and Human Services(2)	\$ 2,402,250,515 \$	2,464,527,781 \$	2,547,412,964 \$	2,619,232,450 \$	2,702,428,939 \$	2,832,664,454 \$	2,805,759,315 \$	2,818,798,433 \$	2,973,113,073 \$	3,031,851,93
	Education, State Department of	1,104,174,152	1,180,702,260	1,241,407,752	1,301,795,403	1,394,723,647	1,505,180,415	1,598,371,654	1,498,404,091	1,480,300,846	1,512,500,96
	Roads, Department of	617,528,066	643,812,397	558,418,758	633,520,869	708,961,210	665,066,124	603,597,635	689,559,380	755,030,171	762,316,05
	Retirement Systems, Public Employees'	257,161,585	313,584,651	392,798,634	436,957,347	451,618,210	479,011,583	540,259,107	585,219,284	637,755,650	678,885,10
	Administrative Services, Department of	324,969,160	326,614,897	353,883,150	362,259,362	368,479,236	383,461,063	393,670,282	414,631,273	380,738,164	399,521,79
	Revenue, Department of (2)	123,029,879 160,212,736	131,347,012 165,451,485	136,546,141 175,799,139	256,283,498 179,063,647	263,724,469 184,615,768	271,785,231 192,226,950	275,832,474 194,226,367	276,008,895 194,992,452	279,408,387 192,848,200	281,702,17 210,546,58
	Correctional Services, Department of Supreme Court	60,712,640	64,136,615	71,173,748	78,267,334	82,610,215	85,955,051	87,931,360	194,992,452 88,791,145	93,300,355	210,546,58
	Game and Parks Commission	63,394,255	67,559,034	69,792,490	70,839,882	77,229,236	81,792,944	83,891,987	83,907,426	93,321,474	99,704,43
)	Technical Community Colleges, Nebraska Coordinating Commission for	62,887,646	65,312,215	68,566,476	84,066,476	87,266,476	86,966,256	86,758,025	86,758,025	87,870,147	99,704,45
, I	Military, Department of	54,897,200	48,094,446	104,622,175	119,056,326	90,646,422	74,314,357	91,177,144	92,669,348	92,850,054	84,616,28
2	Environmental Quality, Department of	78,503,840	93,028,158	85,764,748	67,737,925	67,042,574	113,128,453	103,721,498	84,865,134	85,463,688	77,777,21
3	State Patrol, Nebraska	58,315,022	62,268,393	65,427,883	68,115,347	68,642,507	74,496,414	79,476,364	79,261,112	77,165,706	76,187,51
4	Public Service Commission	77,505,524	89,512,801	89,561,095	71,627,802	61,137,898	64,243,417	66,491,979	59,378,137	63,904,762	59,673,109
5	Economic Development, Department of	34,046,394	36,273,579	35,489,962	38,877,654	44,539,873	44,728,796	61,000,687	48,954,461	43,205,659	40,329,253
6	Labor, Department of	43,459,566	44,170,734	45,004,025	42,527,620	35,808,748	47,423,389	47,212,894	48,286,243	44,851,916	37,846,950
7	State Treasurer	42,376,393	191,403,892	46,853,202	53,234,993	51,873,862	50,308,260	45,021,758	25,084,065	28,018,170	32,404,619
8	Natural Resources, Department of	19,290,548	17,801,168	26,837,194	18,960,818	24,300,146	20,983,929	19,133,340	17,975,622	20,470,587	31,221,173
9	Postsecondary Education, Coordinating Commission for	10,007,949	11,746,953	12,329,787	14,445,597	14,460,809	16,354,359	17,603,609	18,059,163	17,708,965	21,238,160
0	Aeronautics, Department of	19,006,855	20,660,254	21,976,695	19,587,312	15,513,207	22,738,447	26,201,907	25,030,977	16,110,173	21,065,79
1	Motor Vehicles, Department of	25,452,819	22,167,960	21,236,038	22,485,487	23,361,370	20,398,510	26,185,014	22,011,208	18,704,068	19,336,37
2	Insurance, Department of	22,664,139	20,563,855	22,665,775	16,518,037	23,924,243	19,025,354	15,505,046	20,684,058	17,930,472	18,616,71
3	Legislative Council	14,467,428	15,158,180	16,668,318	16,604,769	18,246,128	18,146,496	17,527,638	17,174,617	17,241,662	17,966,46
ţ	Agriculture, Department of	13,953,346	14,346,118	19,256,395	17,077,584	17,549,393	16,740,149	15,674,306	16,426,548	15,809,965	16,994,25
	Energy Agency (3)	-	-	-	-	11,318,443	21,864,556	43,831,477	47,239,380	28,530,974	15,231,03
5	Criminal Justice, Commission on Law Enforcement and	14,888,477	15,289,469	15,523,436	16,989,075	20,534,053	19,822,413	22,490,290	18,551,507	16,022,809	14,058,06
7	Educational Lands and Funds, Board of	9,016,776	9,091,136	9,543,040	9,871,497	10,841,941	11,184,066	11,882,080	12,375,801	13,579,544	13,789,62
8	Educational Telecommunications Commission, Nebraska	22,857,610	20,264,021	18,858,858	18,502,006	20,889,618	16,905,315	10,524,888	11,369,292	10,109,098	10,253,708
9	Attorney General	8,547,937	9,472,381	11,315,008	11,378,987	9,673,611	9,595,872	9,591,984	9,881,249	10,201,226	9,952,940
D	Banking and Finance, Department of	4,680,244	4,841,624	5,279,549	5,907,665	5,904,119	6,023,326	6,053,429	6,008,983	6,401,568	6,863,57
1	Secretary of State	6,223,387	10,501,728	5,957,988	6,850,050	7,571,337	6,570,663	6,436,570	6,720,826	5,987,465	6,822,13
2	Corn Development, Utilization and Marketing Board, Nebraska	2,795,857	2,937,145	2,861,551	3,046,495	3,829,642	3,568,650	3,674,857	3,736,332	4,400,165	6,615,45
3	Historical Society, Nebraska State	5,378,068	5,587,785	5,932,677	6,188,885	7,149,812	9,797,192	7,465,828	5,830,116	6,161,256	6,574,33
4	Workers' Compensation Court, Nebraska	5,252,457	5,255,101	5,348,830	5,546,378	5,855,376	5,947,545	6,937,391	6,731,375	6,294,971	6,252,410
5	Fire Marshal, State	4,838,965	4,582,624	4,812,229	4,875,273	5,481,126	5,697,983	5,762,201	5,522,025	5,628,654	5,972,574
6	Library Commission, Nebraska	4,791,191	5,052,723	5,287,354	5,722,469	5,496,848	5,373,471	5,793,461	6,510,043	6,014,644	5,416,927
7	Blind and Visually Impaired, Commission for	4,119,261	3,687,998	3,954,513	4,310,348	4,745,132	4,778,073	4,827,513	4,549,427	4,804,101	5,211,196
8	Tourism Commission, Nebraska (4)	-	-	-	-	-	-	-	-	4,410,835	4,262,908
9	Brand Committee, Nebraska	3,392,893	3,551,943	3,889,856	3,851,158	4,066,287	3,987,303	4,032,677	4,020,691	4,040,810	4,058,637
0	Agriculture, State Board of	155,601	2,012,201	2,886,515	2,884,067	3,017,235	22,823,737	11,314,556	3,450,499	3,853,458	3,970,210
1	Public Advocacy, Commission on	2,565,565	2,788,795	3,067,688	3,337,213	3,473,096	3,735,769	3,608,044	3,535,313	3,330,708	3,602,028
2 3	Auditor of Public Accounts	2,577,307	2,980,051	3,190,731	3,324,398	3,577,223	3,438,717	3,312,498	3,436,868	3,513,626	3,519,008
3	Arts Council, Nebraska	2,114,395	2,488,409	2,774,525	2,423,827 1,534,671	2,270,992	2,754,577	3,584,462	2,491,456	3,086,660 2,261,802	2,675,910
1 5	Veterans' Affairs, Department of Investment Council, Nebraska	1,539,575 1,092,696	1,602,853 1,133,700	1,675,704	1,534,671 1,586,084	2,407,382 1,796,674	4,605,131 2,035,526	3,123,441 2,267,618	2,205,037	2,261,802 2,183,176	2,309,23
5	Investment Council, Nebraska Foster Care Review Board, State	1,092,696	1,133,700	1,187,080 1,648,527	1,586,084 1,651,871	1,796,674	2,035,526 1,687,785	2,267,618	2,348,663 1,734,515	2,183,176 1,662,400	2,264,06
7	Foster Care Review Board, State Equal Opportunity Commission	1,483,992	1,972,369	2,082,046	1,051,871	2,026,528	1,087,785	1,000,282	1,734,515	1,002,400	1,831,78
	Governor (3)	1,935,425	1,972,369	13,174,579	11,542,844	1,649,102	1,746,798	1,785,709	1,713,924	1,661,406	1,650,25
	Electrical Board, Nebraska	1,229,525	1,213,637	1,290,672	1,426,368	1,450,503	1,496,681	1,489,115	1,434,732	1,471,711	1,630,23
	Dairy Industry Development Board	1,040,061	1,076,039	1,105,600	1,036,396	1,147,833	1,180,184	1,163,030	1,454,752	1,168,787	1,149,77
	Real Estate Commission, State	909,755	930,654	999,385	993,217	1,015,123	1,073,676	1,146,613	1,056,789	1,119,927	1,121,43
	Wheat Development, Utilization and Marketing Board, Nebraska	859,120	963,715	995,615	953,089	1,121,631	1,170,965	1,143,454	1,007,505	1,052,008	1,088,54
	Liquor Control Commission, Nebraska	873.675	804.249	944.332	863,593	934.277	969.042	916.944	907,294	997,858	997,28
	Deaf/Hard of Hearing, Commission for the	698,989	754,087	785,782	901,147	801,724	827,475	786,479	836,461	746,309	859,97
	Tax Equalization and Review Commission	686,096	694,953	784,046	757,530	806.772	886,662	854,519	767,685	759.042	807.08
	Oil and Gas Conservation Commission, Nebraska	562,202	596,450	602,826	602,494	647,320	665,224	630,452	675,384	725,201	804,25
	Pardons, Board of	619,860	677,840	690,852	695,453	725,379	756,922	766,326	773,716	788,483	795,16
3	Motor Vehicle Industry Licensing Board, Nebraska	570,474	590,521	608,561	621,698	618,841	649,983	637,692	689,311	651,597	680,42
, ,	Racing Commission, State	806,521	801,336	842,536	906,223	821,668	843,861	825,024	726,831	591,942	642,70

State of Nebraska SCHEDULE OF TOTAL EXPENDITURES BY AGENCY - ALL FUNDS

For the years ended June 30, 2005 through June 30, 2014 Source: State of Nebraska Annual Budgetary Report prepared by State Accounting Division of Administrative Services

2014											
Rank	AGENCY	2005	2006	2007	2008	2009	2010	2011	2012	2013	2014
60	Engineers and Architects, Board of Examiners for Professional	566,092	653,637	608,407	680,985	639,326	645,911	585,617	578,488	608,960	594,568
61	Ethanol Board, Nebraska	576,959	465,050	580,818	482,860	435,835	537,344	547,142	465,213	545,644	542,265
62	Accountability and Disclosure Commission, Nebraska	443,211	564,987	614,773	513,400	591,811	535,907	533,161	529,556	539,673	535,078
63	Power Review Board, Nebraska	251,892	233,499	264,796	291,002	285,074	305,901	346,938	466,264	451,081	513,299
64	Public Accountancy, Nebraska State Board of	319,695	346,830	390,671	380,849	404,309	439,245	381,320	366,664	384,288	370,087
65	Real Estate Appraiser Board	198,480	212,327	249,452	294,521	261,052	283,872	180,567	281,476	281,731	342,791
66	Dry Bean Commission	265,529	256,976	233,193	300,786	275,913	283,794	346,848	309,427	298,118	339,126
67	Industrial Relations, Commission of	212,363	238,759	242,901	241,511	314,358	265,865	276,478	287,662	249,831	257,509
68	Indian Affairs, Commission on	175,494	183,467	191,420	190,304	189,018	200,274	211,014	201,525	224,050	202,864
69	Latino-American Commission	204,476	173,017	190,535	212,991	202,506	171,237	198,121	192,100	185,367	200,419
70	Barber Examiners, Board of	108,738	112,187	114,816	113,547	130,534	125,870	129,562	123,911	127,821	151,692
71	Grain Sorghum Development, Utilization and Marketing Board	149,102	133,764	137,043	128,215	140,540	126,096	134,083	144,883	134,539	121,034
72	Lieutenant Governor	113,252	120,141	134,629	145,154	145,191	135,499	138,581	130,421	118,621	109,998
73	Abstracters, Board of Examiners	33,786	31,544	40,165	39,001	40,495	41,538	46,991	46,288	51,238	43,456
74	Geologists, Board of	17,005	22,763	28,148	32,045	29,063	24,801	29,684	31,119	23,597	25,866
75	Landscape Architects, State Board of	8,933	10,482	12,435	18,555	17,379	18,625	19,825	21,359	22,059	20,316
76	Land Surveyors, State Board of Examiners for	24,758	20,598	24,417	23,037	19,175	18,557	17,202	17,369	16,966	15,807
-	Status of Women, Nebraska Commission on the	72,808	120,677	147,799	12,476	1,593		-	-	-	-
-	Railway Council, Nebraska	410	-	-	-	-	-	-	-	-	-
	Sub-Total:	\$ 5,823,779,021 \$	6,251,436,388 \$	6,373,608,813 \$	6,756,283,606 \$	7,038,030,707 \$	7,377,694,766 \$	7,498,262,364 \$	7,498,906,587 \$	7,703,300,293 \$	7,905,483,707
	State Colleges	93,797,330	94,004,868	102,779,150	121,260,614	117,515,060	133,870,449	135,302,483	138,563,858	147,399,579	162,607,464
	University of Nebraska	1,578,137,761	1,630,084,994	1,687,628,266	1,834,450,448	1,981,371,909	2,078,742,458	2,168,454,330	2,239,698,619	2,311,930,298	2,381,355,171
	Total:	\$ 7,495,714,112 \$	7,975,526,250 \$	8,164,016,229 \$	8,711,994,668 \$	9,136,917,676 \$	9,590,307,673 \$	9,802,019,177 \$	9,877,169,064 \$	10,162,630,170 \$	10,449,446,342
	% Change from Previous Year	6%	6%	2%	7%	5%	5%	2%	1%	3%	3%

(1) Includes the activity of Health and Human Service Agencies of Finance and Support, Health and Human Services,

and Regulation and Licensure were combined to form the Department of Health and Human Services on July 1, 2007.

(2) Includes the Department of Property Tax Assessment which was combined with the Department of Revenue on July 1, 2007.

(3) Energy Agency was separated from the Governor on July 1, 2008.

State of Nebraska SCHEDULE OF PERSONAL SERVICE EXPENDITURES BY AGENCY - ALL FUNDS

2014 Rank	AGENCY	2005	2006	2007	2008	2009	2010	2011	2012	2013	2014
1	Health and Human Services System - Health and Human Services (1)	\$ 265,069,784 \$	276,529,878 \$	288,285,882 \$	287,055,222 \$	291,240,395 \$	313,426,654 \$	299,985,730 \$	294,459,417 \$	291,224,336 \$	307,017,839
2	Roads, Department of	111,070,305	114,931,629	119,519,208	123,903,871	131,893,978	142,014,723	135,278,924	133,537,599	129,891,649 -	134,893,565
3	Correctional Services, Department of	96,144,514	99,606,423	105,518,713	110,758,540	116,062,038	124,055,199	121,829,156	121,522,086	120,171,688 -	128,346,655
4	Supreme Court	54,441,653	57,220,589	61,061,996	65,229,476	67,629,317	69,715,631	69,592,633	69,516,086	69,853,552 -	80,185,143
5	State Patrol, Nebraska	41,695,346	44,384,438	47,615,543	50,115,447	51,269,818	53,362,690	54,501,038	55,141,304	55,216,757 -	54,636,326
6	Administrative Services, Department of	35,071,921	36,753,396	38,434,983	36,281,535	37,623,720	41,223,606	39,970,655	40,488,747	39,101,963 -	39,795,075
7	Game and Parks Commission	29,770,219	30,536,703	31,848,626	33,140,552	33,577,017	36,967,152	34,920,921	34,007,819	34,074,310 -	35,407,640
8	Education, State Department of	26,701,466 23,389,195	28,344,826 24,717,961	29,695,708 26,332,038	30,672,415 26,881,552	32,181,755 27,180,428	33,799,205 28,980,452	33,625,547 26,934,281	32,990,806 26,137,666	31,290,973 - 24,815,816 -	32,897,596 24,986,937
9 10	Revenue, Department of (2) Labor, Department of	21,374,499	21,727,052	23,424,747	24,157,380	22,760,279	26,959,598	25,759,869	20,137,000	21,701,846 -	20,377,253
10	Legislative Council	12,109,698	12,793,216	13,674,375	14,254,172	15,059,927	15,967,337	15,254,859	14,898,288	14,789,875 -	15,358,640
12	Environmental Quality, Department of	11,899,632	12,660,719	12,936,385	13,385,107	13,058,195	14,887,387	14,347,390	14,238,966	13,846,302 -	14,565,410
13	Motor Vehicles, Department of	7,939,316	8,385,427	8,705,754	9,006,599	8,978,934	10,016,020	9,820,499	9,674,977	9,340,903 -	9,786,856
14	Agriculture, Department of	8,036,467	8,445,935	8,826,866	9,015,666	9,314,383	10,176,204	9,647,849	9,549,731	9,167,659 -	9,657,008
15	Military, Department of	6,840,626	7,299,002	7,932,393	7,813,592	8,230,245	9,203,818	8,940,415	9,543,392	8,853,445 -	8,965,192
16	Attorney General	5,628,129	5,835,160	6,260,070	6,436,382	7,070,881	7,175,747	6,948,338	7,249,408	7,288,092 -	7,891,495
17	Insurance, Department of	5,393,024	5,925,327	6,158,324	6,458,913	7,000,428	7,769,928	7,530,084	7,193,248	7,302,961 -	7,349,742
18	Natural Resources, Department of	5,430,824	5,641,863	5,816,586	6,111,459	6,291,789	6,878,070	6,909,662	6,958,538	6,822,926 -	6,985,249
19	Banking and Finance, Department of	3,695,062	3,906,530	4,095,616	4,276,805	4,622,330	4,989,480	4,862,316	4,668,295	4,725,438 -	5,081,619
20	Fire Marshal, State	3,401,866	3,391,547	3,610,523	3,746,984	4,066,997	4,426,694	4,361,034	4,271,798	4,276,762 -	4,307,322
21	Historical Society, Nebraska State	3,726,895	3,920,622	4,079,892	3,963,439	4,222,831	4,400,949	4,224,970	3,964,197	3,921,910 -	4,214,499
22	Economic Development, Department of	4,243,889	4,377,210	4,591,007	4,736,769	4,587,032	5,163,450	4,832,104	4,698,499	3,992,439 -	4,124,489
23	Educational Telecommunications Commission, Nebraska	4,048,438	4,124,785	4,290,474	4,386,938	4,696,527	4,980,943	4,281,721	4,350,209	4,188,340 -	4,025,304
24 25	Workers' Compensation Court, Nebraska Brand Committee, Nebraska	2,912,180 2,838,050	3,084,730 2,974,805	3,236,421 3,219,751	3,458,918 3,186,498	3,639,365 3,308,951	3,802,174 3,343,993	3,887,630 3,298,846	3,845,895 3,362,214	3,713,406 - 3,308,604 -	3,883,514 3,410,701
25	Public Service Commission	2,838,030	3,130,333	3,246,893	3,432,304	3,489,915	3,419,288	3,365,349	3,305,618	3,243,666 -	3,389,038
20	Auditor of Public Accounts	1,778,337	2,450,428	2,487,054	2,873,555	3,280,153	3,242,536	3,088,566	3,205,533	3,269,026 -	3,274,674
28	Criminal Justice, Commission on Law Enforcement and	2,052,531	2,186,566	2,346,635	2,361,855	2,459,918	2,809,169	2,646,592	2,578,441	2,544,164 -	2,752,506
29	Retirement Systems, Public Employees'	2,052,551	2,124,050	2,199,041	2,247,616	2,363,443	2,646,130	2,547,342	2,640,741	2,577,835 -	2,706,180
30	State Treasurer	2,301,566	2,622,065	2,879,735	2,946,524	2,974,952	2,830,127	2,592,931	2,531,125	2,579,868 -	2,688,902
31	Blind and Visually Impaired, Commission for	2,450,292	2,345,830	2,440,511	2,496,696	2,693,558	2,881,021	2,786,998	2,682,957	2,597,086 -	2,685,182
32	Library Commission, Nebraska	1,962,567	2,140,215	2,223,920	2,336,863	2,293,641	2,618,009	2,633,167	2,548,051	2,467,166 -	2,595,991
33	Secretary of State	1,918,331	1,939,904	2,071,196	2,102,451	2,191,670	2,221,962	2,169,518	2,216,047	2,100,272 -	2,235,155
34	Educational Lands and Funds, Board of	1,841,677	1,781,610	1,891,989	1,999,867	2,135,613	2,128,816	2,163,880	2,184,909	2,044,038 -	2,090,483
35	Aeronautics, Department of	1,362,646	1,453,508	1,501,004	1,549,731	1,608,095	1,838,283	1,675,147	1,630,796	1,493,816 -	1,525,480
36	Equal Opportunity Commission	1,566,479	1,588,616	1,708,816	1,586,563	1,660,854	1,668,170	1,507,070	1,447,924	1,439,103 -	1,489,733
37	Foster Care Review Board, State	1,213,463	1,252,276	1,357,776	1,350,931	1,256,670	1,384,438	1,348,344	1,443,625	1,317,863 -	1,445,737
38	Governor (3)	2,234,448	2,340,165	2,435,707	2,431,518	1,409,897	1,470,743	1,433,400	1,469,601	1,468,111 -	1,444,259
39 40	Energy Agency (3) Electrical Board, Nebraska	- 963,010	- 929.082	989.221	- 1,092,560	1,147,939 1,159,601	1,444,328 1,184,363	1,651,405 1,159,624	1,642,388 1,148,439	1,490,345 - 1,117,784 -	1,296,230 1,165,112
40 41	Postsecondary Education, Coordinating Commission for	963,010 947,922	929,082 988,963	1,130,675	1,144,951	1,159,601	1,184,363	1,115,268	1,029,539	1,117,784 -	1,087,080
42	Investment Council, Nebraska	493,728	530,804	577,020	588,318	544,640	650,710	822,507	912,225	1,018,620 -	1,065,624
43	Veterans' Affairs, Department of	595,142	611,009	624,806	604,963	693,388	814,854	863,494	962,028	913,688 -	970,417
44	Public Advocacy, Commission on	698,656	742,098	774,469	813,012	842,072	875,688	875,714	858,359	857,913 -	865,265
45	Liquor Control Commission, Nebraska	570,446	604,092	652,315	647,544	674,906	733,767	682,386	689,964	678,882 -	770,071
46	Pardons, Board of	582,220	626,290	640,098	649,534	684,216	708,674	708,974	724,278	724,220 -	750,808
47	Real Estate Commission, State	542,362	558,584	580,610	607,348	627,370	687,281	683,574	688,734	673,109 -	727,771
48	Tax Equalization and Review Commission	599,641	613,401	668,327	659,010	686,381	743,442	745,123	646,632	668,449 -	714,267
49	Tourism Commission, Nebraska (4)	-	-	-	-	-	-	-	-	596,900 -	673,792
50	Oil and Gas Conservation Commission, Nebraska	415,491	434,957	454,964	475,026	481,485	545,826	528,846	539,692	592,771 -	631,591
51	Arts Council, Nebraska	432,144	492,417	526,342	523,932	556,174	607,046	604,672	597,967	590,997 -	598,626
52	Motor Vehicle Industry Licensing Board, Nebraska	449,252	472,916	492,073	508,280	498,001	536,758	515,345	570,749	545,720 -	563,033
53	Deaf/Hard of Hearing, Commission for the	506,483	539,841	594,241	654,956	600,229	674,063	553,982	571,379	522,986 -	554,981
54 55	Corn Development, Utilization and Marketing Board, Nebraska Accountability and Disclosure Commission, Nebraska	339,597 379,273	363,467 392,231	375,083 413,084	386,990 460,977	425,141 472,852	503,101 500,406	467,265 497,579	492,594 478,411	504,631 - 490,990 -	523,991 488,564
55 56	Engineers and Architects, Board of Examiners for Professional	259.892	376.602	333.371	341.789	393.932	420.869	357.088	366.216	490,990 - 391.748 -	392.478
57	Ethanol Board, Nebraska	272,728	286,133	301,759	310,372	320,763	345,990	334,724	335,997	319,327 -	318,652
58	Racing Commission, State	490,553	453,318	459,819	510.018	434,601	511,546	494,199	428,537	358,481 -	289,831
59	Power Review Board, Nebraska	178,209	173,767	194,366	202,959	216,606	241,220	238,082	250,389	225,394 -	245,086
						-,					

State of Nebraska SCHEDULE OF PERSONAL SERVICE EXPENDITURES BY AGENCY - ALL FUNDS

For the years ended June 30, 2005 through June 30, 2014 Source: State of Nebraska Annual Budgetary Report prepared by State Accounting Division of Administrative Services

2014			0005					0010	0014	0010	0010	
ank	AGENCY		2005	2006	2007	2008	2009	2010	2011	2012	2013	2014
0	Public Accountancy, Nebraska State Board of		190,794	204,584	212,715	219,677	220,593	238,321	233,463	233,009	216,444 -	221,711
1	Industrial Relations, Commission of		176,456	187,819	195,439	199,763	252,511	222,172	230,324	237,508	202,792 -	214,739
2	Wheat Development, Utilization and Marketing Board, Nebraska		114,716	119,252	130,617	146,326	125,190	167,529	146,310	141,105	161,257 -	194,216
	Latino-American Commision		124,049	116,622	126,778	160,046	169,223	122,881	163,881	151,477	158,524 -	167,737
Ļ	Indian Affairs, Commission on		128,513	154,345	141,454	159,460	155,979	180,194	177,325	141,266	135,067 -	157,853
	Real Estate Appraiser Board		117,710	100,237	119,571	124,841	125,911	131,206	131,570	167,735	138,961 -	154,399
i	Barber Examiners, Board of		93,792	98,370	96,831	96,988	113,004	110,440	107,537	106,566	107,400 -	129,271
	Lieutenant Governor		98,446	99,370	110,841	125,306	125,686	120,026	120,628	115,470	103,884 -	100,398
	Grain Sorghum Development, Utilization and Marketing Board		54,035	56,278	58,711	60,212	62,807	64,823	62,884	61,855	60,774 -	62,230
	Dry Bean Commission		28,499	31,552	33,027	34,460	36,449	40,256	40,400	38,871	40,351 -	40,736
	Abstracters, Board of Examiners		17,921	19,406	19,687	20,585	20,976	24,017	24,617	24,637	26,026 -	25,837
	Status of Women, Nebraska Commission on the		53,508	65,313	50,263	-	4	-	-	-		-
	Agriculture, State Board of		-	-	-	-	-	-	-	-		-
	Geologists, Board of		-	-	-	-	-	-	-	-		-
	Dairy Industry Development Board		-	-	-	-	-	-	-	-		-
	Land Surveyors, State Board of Examiners for		-	-	-	-	-	-	-	-		-
	Landscape Architects, State Board of		-	-	-	-	-	-	-	-		-
	Technical Community Colleges, Nebraska Coordinating Commission for		-	-	-	-	-	-	-	-		-
	Railway Council, Nebraska		-	-	-	-	-	-	-	-		-
	Rural Development Commission		3,810	590	-	-	-		-	-		-
	Sub-Total:	\$	829,341,362 \$	866,319,049 \$	910,040,735 \$	930,680,908 \$	959,378,989 \$	1,030,094,975 \$	996,843,565 \$	983,735,497 \$	967,674,992 \$	1,014,636,786
	State Colleges		45,080,031	48,446,188	51,789,369	54,868,190	57,453,915	57,754,379	60,887,191	59,411,363	61,849,247 -	64,892,447
	University of Nebraska		761,620,624	808,969,538	847,588,333	899,997,633	945,151,040	985,772,666	1,019,782,947	1,053,902,154	1,083,503,597 -	1,116,160,872
	Total:	s	1,636,042,017 \$	1,723,734,775 \$	1,809,418,437 \$	1,885,546,731 \$	1,961,983,944 \$	2,073,622,020 \$	2,077,513,703 \$	2,097,049,014 \$	2,113,027,836 \$	2,195,690,105
		Ψ										
	% Change from Previous Year		4%	5%	5%	4%	4%	6%	0%	1%	1%	4%

(1) Includes the activity of Health and Human Service Agencies of Finance and Support, Health and Human Services,

and Regulation and Licensure were combined to form the Department of Health and Human Services on July 1, 2007.

(2) Includes the Department of Property Tax Assessment which was combined with the Department of Revenue on July 1, 2007.

(3) Energy Agency was separated from the Governor on July 1, 2008.

State of Nebraska SCHEDULE OF TOTAL OPERATING EXPENDITURES BY AGENCY - ALL FUNDS

2014		0005	0000	0007	0000		0010	0014	0040	0040	0044
Rank	AGENCY	2005	2006	2007	2008	2009	2010	2011	2012	2013	2014
1	Retirement Systems, Public Employees'	\$ 235,365,304 \$	291,094,337 \$	355,763,802 \$	410,975,985 \$	423,927,272 \$	448,685,760 \$	508,983,554 \$	554,208,755 \$	605,150,008 \$	651,861,663
2	Administrative Services, Department of	273,556,749	273,956,774	300,803,412	306,292,032	309,560,739	312,923,969	326,096,646	343,805,726	324,238,146	341,983,869
3	Health and Human Services System - Health and Human Services (1)	228,426,510	221,732,853	213,918,458	218,470,224	215,825,420	231,386,420	214,001,587	197,077,719	227,725,369	214,619,257
4	Roads, Department of	87,705,995	89,952,877	90,846,383	108,472,451	124,018,919	109,119,614	98,062,499	114,585,208	116,627,036	152,638,574
5	Correctional Services, Department of	54,559,930	58,456,207	60,964,377	61,808,114	62,554,366	61,797,905	66,034,380	70,659,587	71,264,540	80,213,231
6	Revenue, Department of (2)	33,916,366	37,246,460	37,446,686	44,083,081	43,252,324	44,098,133	45,028,431	49,893,677	52,952,303	56,110,236
7	Supreme Court	5,003,914	5,297,639	7,979,513	10,584,343	12,679,775	14,155,107	16,542,212	17,094,462	21,029,309	38,702,618
8	Game and Parks Commission	17,324,313	19,058,671	21,939,776	23,752,791	21,363,487	22,996,225	26,067,178	24,393,669	29,557,874	28,091,994
9	Military, Department of	10,466,253	13,712,848	9,589,117	13,686,948	13,369,640	27,982,041	28,782,119	32,094,958	30,102,921	27,085,401
10	Education, State Department of	18,707,520	16,986,260	18,311,808	20,945,634	21,526,624	22,773,302	23,322,886	23,602,968	24,193,639	23,513,982
11	Environmental Quality, Department of	17,405,246	16,946,059	17,530,467	15,850,713	15,902,838	20,003,650	18,298,319	16,628,788	24,905,454	17,157,492
12	State Patrol, Nebraska	11,205,622	10,447,103	11,367,765	12,288,602	11,710,098	14,139,805	17,163,403	15,280,736	14,513,725	15,640,241
13	State Treasurer	9,243,024	158,715,824	11,773,861	16,307,452	13,682,897	10,767,022	10,842,713	9,247,673	8,982,711	12,430,218
14	Educational Lands and Funds, Board of	6,792,103	7,222,069	7,612,752	7,738,834	8,533,827	8,955,212	9,624,527	10,128,779	11,383,151	11,639,560
15	Insurance, Department of	16,920,106	14,316,057	16,162,304	9,772,819	16,551,614	10,983,586	7,667,790	13,158,367	10,185,475	10,986,466
16	Labor, Department of	10,148,412	13,003,136	12,655,339	10,190,502	6,322,610	8,714,782	12,527,652	15,029,305	13,713,895	10,498,000
17	Motor Vehicles, Department of	13,783,810	10,232,428	8,113,492	8,867,300	8,804,378	9,695,240	15,503,370	11,947,698	9,051,410	9,093,227
18	Corn Development, Utilization and Marketing Board, Nebraska	2,298,734	2,346,664	2,295,886	2,468,696	3,204,398	2,938,178	3,054,329	3,060,165	3,759,890	5,915,292
19	Agriculture, Department of	4,335,108	4,437,395	5,499,518	4,678,219	4,484,373	4,340,660	4,739,300	5,418,096	5,181,481	5,761,651
20	Educational Telecommunications Commission, Nebraska	17,288,963	14,863,951	13,405,378	12,766,073	12,889,959	9,711,767	4,999,734	5,148,890	4,906,830	5,105,661
21	Secretary of State	3,770,963	4,512,168	3,803,667	4,549,582	5,285,802	4,269,862	4,191,479	4,352,789	3,790,050	4,556,396
22	Natural Resources, Department of	2,517,100	3,499,723	2,633,859	1,940,537	4,457,255	2,841,978	2,308,723	2,234,555	3,369,852	4,397,339
23	Tourism Commission, Nebraska (4)	-	-	-	-	-	-	-	-	3,471,583	3,222,175
24	Criminal Justice, Commission on Law Enforcement and	1,982,751	3,524,004	4,063,398	6,058,264	9,833,636	7,755,381	8,813,822	4,399,660	3,112,201	2,768,695
25	Public Service Commission	2,616,389	3,289,317	1,716,782	2,114,500	2,038,305	5,475,656	2,265,505	2,603,689	2,636,752	2,514,302
26	Historical Society, Nebraska State	1,421,541	1,493,649	1,520,676	1,750,478	1,819,191	1,897,121	2,206,356	1,629,294	1,907,602	1,908,811
27	Legislative Council	1,526,127	1,455,989	1,990,966	1,560,434	2,048,880	1,459,328	1,512,218	1,282,591	1,550,666	1,761,570
28	Attorney General	2,638,405	3,349,382	4,723,295	4,613,793	2,256,769	2,105,240	2,246,452	2,225,973	2,344,120	1,661,616
29	Economic Development, Department of	3,389,938	4,078,253	3,799,767	4,526,690	5,103,232	5,315,314	4,970,143	4,836,013	1,412,444	1,551,030
30	Banking and Finance, Department of	754,660	653,019	881,532	1,324,546	900,024	802,978	947,795	943,202	1,332,126	1,474,518
31	Workers' Compensation Court, Nebraska	818,253	707,905	643,511	717,685	926,870	908,308	1,896,883	1,636,508	1,438,818	1,377,375
32	Investment Council, Nebraska	581,303	592,421	587,161	967,295	1,227,338	1,372,087	1,408,075	1,414,492	1,137,387	1,169,284
33	Dairy Industry Development Board	1,037,606	1,073,582	1,102,926	1,034,901	1,146,917	1,178,658	1,161,236	1,258,171	1,168,394	1,149,187
34	Blind and Visually Impaired, Commission for	545,559	543,886	630,100	814,445	839,990	741,984	841,172	842,640	966,177	1,149,091
35	Library Commission, Nebraska	690,225	653,467	713,009	709,782	676,349	672,462	666,037	900,942	954,765	860,808
36	Wheat Development, Utilization and Marketing Board, Nebraska	699.836	771.925	796.877	753.030	933,143	940.573	927.079	792,860	816.438	821.964
37	Energy Agency (3)	-	-	-	-	236,096	433,349	1,085,521	2,737,478	1,377,702	777,337
38	Aeronautics, Department of	904.259	946.635	2,185,537	1,189,573	1,136,323	1,115,466	1,198,272	757,555	980,197	749,512
39	Fire Marshal, State	492,282	530,738	541,546	462,974	583,842	560,825	576,377	532,160	589,934	664,158
40	Real Estate Commission, State	310,089	320,110	359,514	316,917	313,240	325,375	406,370	313,685	385,687	343,336
41	Foster Care Review Board, State	224.094	261.317	213,166	246,556	228.651	208,545	215.578	231.491	238,315	317.348
42	Dry Bean Commission	223.315	208,555	186,768	246,315	224,389	222.745	275,675	248,788	234,721	275,834
43	Postsecondary Education, Coordinating Commission for	244,909	257,269	312,073	355,511	284,055	203,825	220,843	228,831	290,394	256,311
44	Power Review Board, Nebraska	60.964	51,477	58,117	75,445	56,788	49.829	95.875	206.396	214.650	250,965
45	Deaf/Hard of Hearing, Commission for the	167,255	187,413	161,306	210,067	181,744	137,011	209,467	229,420	184,887	250,308
46	Liquor Control Commission, Nebraska	234,426	177,418	246,878	199,985	234,909	218,244	221,731	194,887	300,715	207,771
47	Equal Opportunity Commission	327,437	338,101	313,936	310,652	302,760	238,034	233,070	239,058	235,818	202,378
48	Ethanol Board, Nebraska	276,732	148,960	246,636	142,291	84,379	165,184	193,657	101,494	203,694	200,034
49	Auditor of Public Accounts	728,208	457,809	631,682	384.881	212,800	154,534	171.114	160.741	176.852	187,514
50	Engineers and Architects, Board of Examiners for Professional	277,215	242,581	235,888	307,983	215,908	202,396	199,514	186,800	192,280	180,766
51	Electrical Board, Nebraska	139,529	130,144	153,395	142,532	135,183	144,358	171,875	143,806	195,117	179,312
52	Real Estate Appraiser Board	59,648	95,238	115,293	153,557	125,576	137,328	38,116	99,620	129,546	167,656
53	Brand Committee, Nebraska	149,891	156,019	208,419	164,688	173,085	126,561	197,517	138,044	166,061	149,779
55	Governor (3)	413,242	395,346	393,272	442,475	207,357	206,924	152,010	159,282	154,691	147,867
55	Public Advocacy, Commission on	127,711	155,943	122,769	99,689	147,410	155,033	149,464	167,870	160,319	140,416
56	Veterans' Affairs, Department of	87,147	86,637	189,527	144,098	241,736	292,656	283,967	154,002	132,490	136,635
57	Arts Council. Nebraska	150.890	186.011	159,599	150,295	166.357	154.444	174.001	126.487	112,490	132,727
58	Public Accountancy, Nebraska State Board of	109,145	107,133	160,015	133,164	153,690	184,788	127,585	116,690	136,270	124,635
59	Racing Commission, State	79.449	134,156	149,579	173,746	177.368	131,528	143,765	107,747	96,752	108,122
	rating commission, oute	(),++)	154,150	1-1,010	175,740	177,500	101,020	145,705	107,747	20,752	100,122

State of Nebraska SCHEDULE OF TOTAL OPERATING EXPENDITURES BY AGENCY - ALL FUNDS

For the years ended June 30, 2005 through June 30, 2014 Source: State of Nebraska Annual Budgetary Report prepared by State Accounting Division of Administrative Services

2014 Rank		0005	0000	0007	0000		0040	0044	0040	004.0	004.4
апк	AGENCY	2005	2006	2007	2008	2009	2010	2011	2012	2013	2014
)	Oil and Gas Conservation Commission, Nebraska	97,054	121,458	135,312	106,532	102,304	90,998	83,799	94,117	114,037	97,145
	Tax Equalization and Review Commission	67,181	65,941	91,565	84,401	101,439	123,490	98,275	106,198	81,550	87,068
	Motor Vehicle Industry Licensing Board, Nebraska	61,372	62,753	69,555	67,098	69,255	73,865	75,718	71,978	67,316	64,392
	Grain Sorghum Development, Utilization and Marketing Board	79,064	65,592	65,709	54,534	59,972	44,547	57,849	64,719	58,840	49,029
	Indian Affairs, Commission on	33,159	17,708	27,868	19,493	21,631	14,301	18,089	53,021	84,747	42,549
	Accountability and Disclosure Commission, Nebraska	55,901	44,724	39,839	44,402	43,270	31,315	31,051	43,598	43,765	40,693
	Industrial Relations, Commission of	28,995	36,214	39,597	32,558	49,780	35,016	40,942	46,249	44,194	39,634
	Pardons, Board of	31,116	39,690	40,018	36,327	31,255	42,585	53,415	43,898	57,271	37,793
	Geologists, Board of	15,803	20,167	26,086	29,612	26,154	23,089	28,188	27,484	21,479	21,690
	Landscape Architects, State Board of	8,356	10,023	12,423	17,298	16,355	17,377	19,811	21,359	20,346	18,807
	Latino-American Commission	43,738	38,567	47,192	38,076	21,865	34,323	25,813	27,275	18,014	17,681
	Barber Examiners, Board of	10,671	7,036	13,639	11,821	13,202	11,558	16,151	12,163	15,824	17,045
	Land Surveyors, State Board of Examiners for	19,412	17,133	17,291	19,192	16,030	15,138	15,033	14,376	14,811	13,199
	Abstracters, Board of Examiners	12,045	9,144	12,959	11,371	14,832	10,144	13,889	14,123	15,152	11,101
	Lieutenant Governor	6,000	4,961	7,543	5,808	6,475	5,548	6,332	5,136	3,886	4,406
	Status of Women, Nebraska Commission on the	19,075	45,510	89,815	3,822	1,413	-	-	-	-	-
	Agriculture, State Board of	-	-	-	-	-	-	-	-	-	-
	Technical Community Colleges, Nebraska Coordinating Commission for	-	-	-	-	-	-	-	-	-	-
	Railway Council, Nebraska	410	-	-	-	-	-	-	-	-	-
	Rural Development Commission	25,738	11,496	7,360	-	-	-	-	-	-	-
	Sub-Total:	\$ 1,105,847,565 \$	1,316,417,429 \$	1,261,676,306 \$	1,360,072,514 \$	1,396,078,137 \$	1,440,247,584 \$	1,501,031,323 \$	1,572,046,631 \$	1,648,385,551 \$	1,758,105,747
	State Colleges	19,697,207	20,077,795	24,009,466	37,253,351	25,229,424	19,203,194	21,555,131	24,608,477	26,304,749	34,467,165
	University of Nebraska	437,609,942	448,741,344	475,296,521	497,640,380	528,830,969	532,047,165	585,735,522	604,266,602	596,622,165	617,606,713
	Total:	\$ 1,563,154,714 \$	1,785,236,568 \$	1,760,982,293 \$	1,894,966,245 \$	1,950,138,530 \$	1,991,497,943 \$	2,108,321,976 \$	2,200,921,710 \$	2,271,312,465 \$	2,410,179,625
	% Change from Previous Year	12%	14%	-1%	8%	3%	2%	6%	4%	3%	6%

(1) Includes the activity of Health and Human Service Agencies of Finance and Support, Health and Human Services,

and Regulation and Licensure were combined to form the Department of Health and Human Services on July 1, 2007.

(2) Includes the Department of Property Tax Assessment which was combined with the Department of Revenue on July 1, 2007.

(3) Energy Agency was separated from the Governor on July 1, 2008.

State of Nebraska SCHEDULE OF TOTAL TRAVEL EXPENDITURES BY AGENCY - ALL FUNDS

2014	AGENCY	0005	0000	0007	0000	0000	0040	0044	0040	0040	0044
Rank	AGENC	2005	2006	2007	2008	2009	2010	2011	2012	2013	2014
1	Health and Human Services System - Health and Human Services (1)	\$ 4,398,611 \$	4,888,858 \$	4,352,784 \$	3,822,991 \$	4,235,232 \$	3,999,977 \$	3,475,154 \$	4,971,371 \$	4,053,700 \$	4,856,739
2	Supreme Court	932,629	1,190,337	1,497,465	1,632,526	1,387,941	1,016,558	947,572	1,184,507	1,287,403	1,950,469
3	Education, State Department of	1,322,267	1,420,014	1,401,038	1,920,350	2,206,015	1,941,981	1,675,014	1,750,236	1,724,657	1,733,716
4	Roads, Department of	981,265	972,496	989,961	1,090,600	925,130	813,794	783,279	868,217	908,811	918,593
5	Correctional Services, Department of	738,103	804,557	798,152	1,009,782	917,640	814,934	728,593	696,302	750,648	869,643
6	Agriculture, Department of	949,677	919,725	850,073	946,533	819,452	836,395	649,846	719,995	702,669	814,425
7	Legislative Council	580,520	569,611	691,338	629,933	761,444	611,580	636,757	643,703	735,421	623,544
8	Fire Marshal, State	414,626	510,946	509,266	587,917	588,818	579,818	489,721	422,396	432,131	538,556
9	Game and Parks Commission	470,164	515,807	482,372	453,369	456,776	405,345	360,708	421,989	539,508	494,943
10	Labor, Department of	526,770	641,362	621,713	538,978	451,232	453,170	414,652	481,999	539,381	471,970
11	Brand Committee, Nebraska	362,777	413,311	440,379	477,675	561,374	516,749	493,277	520,433	519,456	468,093
12	Environmental Quality, Department of	447,146	465,149	484,255	509,313	514,472	417,783	404,924	404,857	387,028	441,233
13	Economic Development, Department of	414,502	487,559	564,552	558,322	565,557	454,313	383,422	448,578	349,894	395,837
14	Natural Resources, Department of	366,693	354,286	333,309	376,935	358,470	273,996	264,975	330,821	304,679	393,163
15	State Patrol, Nebraska	366,102	269,114	327,779	311,642	290,910	339,359	289,358	362,111	334,853	355,209
16	Motor Vehicles, Department of	252,406	288,446	313,492	354,620	314,346	311,630	255,475	245,042	242,486	341,232
17	Revenue, Department of (2)	472,573	526,578	475,700	567,644	502,155	413,976	369,075	353,288	337,008	320,923
18	Attorney General	165,307	223,351	276,345	267,659	301,090	290,692	302,157	254,775	393,096	318,563
19	Banking and Finance, Department of	185,685	223,272	232,011	272,280	291,263	229,193	241,318	247,550	275,431	290,250
20	Insurance, Department of	325,906	320,677	300,455	269,457	370,230	271,840	307,172	332,443	440,076	278,546
21	Administrative Services, Department of	176,733	245,888	268,006	187,033	270,901	155,781	199,133	270,092	234,296	273,105
22	Blind and Visually Impaired, Commission for	217,479	132,821	171,584	233,430	248,664	172,158	201,624	205,890	138,265	233,946
23	Educational Telecommunications Commission, Nebraska	154,636	155,157	141,987	187,686	180,161	155,675	174,295	167,870	186,092	210,408
24	Military, Department of	391,089	344,886	387,904	401,929	408,245	362,876	311,743	531,261	306,453	207,356
25	Electrical Board, Nebraska	128,238	129,456	124,631	174,053	153,568	164,378	152,327	141,912	142,698	184,047
26	Corn Development, Utilization and Marketing Board, Nebraska	155,399	225,173	190,582	190,809	193,438	125,273	153,263	176,764	135,644	176,170
27	Tourism Commission, Nebraska (4)	-	-	-	-	-	-	-	-	214,736	159,366
28	Public Service Commission	115,965	143,466	137,543	120,508	115,128	119,616	125,729	113,105	113,081	114,668
29	Historical Society, Nebraska State	74,724	70,004	83,057	88,039	87,566	80,673	72,868	71,673	98,807	101,632
30	Criminal Justice, Commission on Law Enforcement and	109,619	121,756	120,549	115,328	90,729	110,584	90,118	83,334	81,601	91,224
31	Wheat Development, Utilization and Marketing Board, Nebraska	41,154	72,538	59,298	53,733	63,298	62,863	70,065	73,540	74,313	72,360
32	Aeronautics, Department of	89,991	82,414	98,487	102,467	105,527	97,712	83,609	85,506	75,425	69,912
33	Foster Care Review Board, State	38,066	44,797	62,361	54,384	50,037	53,240	40,652	41,371	59,858	69,687
34	Library Commission, Nebraska	88,510	85,811	71,075	132,426	69,521	42,628	44,313	89,663	96,990	67,683
35	Governor (3)	38,149	98,654	75,985	82,869	28,913	69,131	55,526	54,388	38,604	58,128
36	Public Advocacy, Commission on	26,607	33,871	23,479	25,721	31,775	35,736	35,366	53,415	53,547	54,816
37	Motor Vehicle Industry Licensing Board, Nebraska	58,398	54,852	46,933	46,320	49,589	39,360	46,629	46,584	38,561	53,003
38	Real Estate Commission, State	50,233	51,960	54,410	63,237	62,142	56,313	53,288	50,069	50,033	50,292
39	Auditor of Public Accounts	36,353	49,821	51,321	61,917	60,470	41,647	41,814	56,657	51,096	47,922
40	Racing Commission, State	77,876	56,725	70,564	69,871	64,522	65,931	58,048	65,341	53,757	42,379
41	Workers' Compensation Court, Nebraska	69,736	58,524	44,041	60,233	50,909	40,700	33,557	45,636	31,622	35,547
42	Energy Agency (3)	-	-	-	-	28,836	33,170	38,164	41,770	29,792	33,070
43	Educational Lands and Funds, Board of	33,794	37,593	36,667	31,470	36,749	34,281	30,575	28,175	26,140	30,493
44	Deaf/Hard of Hearing, Commission for the	21,984	20,064	26,469	34,173	19,751	16,401	21,489	35,662	32,751	30,439
45	Postsecondary Education, Coordinating Commission for	25,380	28,397	41,243	36,515	32,441	15,890 37,794	15,969	21,447 17,249	29,920	26,820 26,586
46	State Treasurer	43,649	53,534	53,766	69,477	79,089		20,407		24,058	
47	Veterans' Affairs, Department of	17,933	23,449	27,631	21,450	35,598	21,612	15,009	30,384	29,582	25,108
48 49	Retirement Systems, Public Employees' Ethanol Board, Nebraska	35,268 27,499	33,062 29,957	27,534 32,423	33,466 30,197	28,674 30,693	20,478 24,596	16,346 18,761	25,222 27,722	25,144 22.623	24,578 23,579
49 50		27,499		32,423 13,398		30,693	24,596 20,793	30,773	21,722	22,623	23,579 22,556
50 51	Dry Bean Commission Investment Council, Nebraska	13,715	16,869 9,527	20,336	20,011 30,471	24,696	20,793	30,773	21,768 21,946	23,046 24,864	22,556
52	Equal Opportunity Commission	38,301	9,527 41,804	20,336 48,560	50,471	24,696 34,716	22,682	18,855	21,946	24,864 16,087	22,356
52 53	Equal Opportunity Commission Engineers and Architects, Board of Examiners for Professional	23,490	24,251	48,560	26,672	21,839	22,682	21,377	24,654 23,864	21,935	22,003
53 54	-	23,490	16,852	33,279 14,568	16,123	9,565	20,805	10,881	23,864 12,791	13,224	21,324 20,736
54 55	Real Estate Appraiser Board Liquor Control Commission, Nebraska	19,349	15,900	14,568	16,125	9,565 24,462	15,538	12,827	12,791 18,104	13,224 18,261	20,736
	Liquor Control Commission, Nebraska Public Accountancy, Nebraska State Board of	13,990 17,945	35,113	18,743	22,575	24,462 27,352	17,031	20,043	18,104 15,810	27,004	19,441 19,247
56 57	Secretary of State	46.745	46.809	41.489	39,392	27,352 30,573	34,975	20,043	19,033	18.872	19,247
57	Secretary of State Oil and Gas Conservation Commission, Nebraska	46,745	46,809	41,489	39,392 14,116	30,573 15,440	34,975 10,400	18,055	12,887	18,872	17,759
58 59	Power Review Board, Nebraska	12,449	8,255	10,421	14,116	15,440	12,943	17,807	9,479	10,008	17,334
37	TOWEL NEVIEW DUALU, IVEULASKA	12,/19	0,233	12,313	12,390	11,000	12,943	12,901	7,4/9	11,057	17,240

State of Nebraska SCHEDULE OF TOTAL TRAVEL EXPENDITURES BY AGENCY - ALL FUNDS

For the years ended June 30, 2005 through June 30, 2014 Source: State of Nebraska Annual Budgetary Report prepared by State Accounting Division of Administrative Services

2014											
Rank	AGENCY	2005	2006	2007	2008	2009	2010	2011	2012	2013	2014
50	Latino-American Commission	21,773	14,923	16,565	14,869	11,418	12,582	8,427	13,348	8,829	15,001
1	Arts Council, Nebraska	23,263	19,362	32,720	21,751	31,440	14,977	15,722	13,269	14,191	14,054
2	Grain Sorghum Development, Utilization and Marketing Board	16,003	11,894	12,623	11,081	17,761	16,726	13,350	18,309	14,925	9,775
3	Pardons, Board of	6,524	7,898	5,920	9,592	9,908	5,663	3,937	5,540	6,992	6,561
	Abstracters, Board of Examiners	1,912	2,994	7,519	7,045	4,687	7,347	8,261	7,100	6,139	5,934
;	Accountability and Disclosure Commission, Nebraska	8,037	6,968	8,828	8,021	7,759	4,186	4,531	7,547	4,918	5,821
6	Tax Equalization and Review Commission	16,940	15,072	20,323	12,123	11,270	14,491	11,121	14,855	9,043	5,747
7	Lieutenant Governor	8,806	15,810	16,245	14,040	13,030	9,925	11,621	9,815	10,851	5,194
8	Barber Examiners, Board of	4,275	4,682	4,346	4,738	4,328	3,872	5,874	5,182	4,597	4,314
9	Geologists, Board of	1,202	2,596	2,062	2,433	2,909	1,712	1,496	3,635	2,118	4,176
)	Industrial Relations, Commission of	6,912	11,081	7,865	7,366	10,576	6,053	5,212	3,905	2,845	2,787
	Land Surveyors, State Board of Examiners for	5,346	3,465	7,126	3,845	3,145	3,419	2,169	2,993	2,155	2,608
2	Indian Affairs, Commission on	13,790	8,690	18,932	11,351	8,813	5,779	1,011	4,351	3,936	2,462
;	Landscape Architects, State Board of	577	459	12	1,257	1,024	1,248	14		1,713	1,509
ļ.	Dairy Industry Development Board	2,455	2,457	2,674	1,495	916	1,526	1,794	400	393	587
	Status of Women, Nebraska Commission on the	225	9,054	7,721	3,396	176	-	-		-	-
	Agriculture, State Board of	-	-	-	-	-	-	-		-	-
	Technical Community Colleges, Nebraska Coordinating Commission for	-	-	-	-	-	-	-		-	-
	Railway Council, Nebraska	-	-	-	-	-	-	-		-	-
	Rural Development Commission	16,690	7,840	-	-	-	-	-	-	-	-
	Sub-Total:	\$ 17,389,289 \$	18,863,048 \$	18,873,087 \$	19,688,257 \$	19,851,039 \$	17,542,848 \$	15,970,519 \$	18,602,900 \$	18,038,408 \$	19,756,505
	State Colleges	912,441	981,297	948,467	1,102,450	1,146,497	1,711,207	1,710,298	1,751,243	2,267,094	2,736,202
	University of Nebraska	24,133,013	26,805,552	27,557,054	28,948,485	29,730,957	28,951,388	30,958,632	33,840,971	35,819,453	35,272,983
	Total:	\$ 42,434,743 \$	46,649,897 \$	47,378,608 \$	49,739,192 \$	50,728,493 \$	48,205,443 \$	48,639,449 \$	54,195,114 \$	56,124,955 \$	57,765,690
	% Change from Previous Year	11%	10%	2%	5%	2%	-5%	1%	11%	4%	3%

(1) Includes the activity of Health and Human Service Agencies of Finance and Support, Health and Human Services,

and Regulation and Licensure were combined to form the Department of Health and Human Services on July 1, 2007.

(2) Includes the Department of Property Tax Assessment which was combined with the Department of Revenue on July 1, 2007.

(3) Energy Agency was separated from the Governor on July 1, 2008.

State of Nebraska SCHEDULE OF TOTAL CAPITAL EXPENDITURES BY AGENCY - ALL FUNDS

2014 Rank	AGENCY	2005	2006	2007	2008	2009	2010	2011	2012	2013	2014
	Roads, Department of	\$ 412,567,183 \$	411,367,207 \$	298,188,015 \$	344,979,545 \$	394,281,612 \$	360,038,656 \$	280,967,800 \$	353,734,935 \$	425,666,899 \$	372,807,725
	Administrative Services, Department of	13,648,306	13,150,460	11,838,500	16,986,006	18,293,994	26,425,125	21,756,101	25,069,180	13,481,033	14,618,146
	Military, Department of	8,008,449	(377,365)	1,948,290	17,258,616	16,442,259	4,769,414	14,515,465	867,786	10,227,597	9,580,215
	State Patrol, Nebraska	3,737,545	6,146,455	5,216,061	4,513,656	4,409,811	5,799,206	6,698,463	7,781,629	6,206,542	4,629,357
	Game and Parks Commission	4,261,595	3,157,497	2,521,989	1,548,551	1,950,879	3,168,186	1,712,229	1,808,025	3,912,300	4,312,126
	Aeronautics, Department of	29,451	179,850	123,054	62,339	19,234	15,311	-	4,500	71,143	3,540,026
	Health and Human Services System - Health and Human Services (1)	6,666,893	10,927,191	11,913,336	4,524,425	1,444,471	1,775,085	3,080,670	1,330,407	2,656,315	1,486,394
	Correctional Services, Department of	5,268,784	3,082,893	4,607,897	1,577,211	1,171,724	1,746,662	1,994,028	2,114,477	661,324	1,117,060
	Educational Telecommunications Commission, Nebraska	1,134,994	902,256	803,252	950,637	2,912,299	1,846,258	858,466	1,491,651	617,164	701,663
	Agriculture, Department of Fire Marshal, State	335,094 499,111	340,174 119,378	244,340 122.484	337,343 49,528	289,025 213,479	417,817 103.061	251,308 209,656	313,722 144,595	418,222 246,208	480,702 313,116
	Hire Marshal, State Historical Society, Nebraska State	75,248	40,519	122,484 113,447	49,528 87,806	213,479 943,955	3,412,380	209,656 894,012	67,822	45,234	239,539
	Legislative Council	251,083	339,364	311,639	160,230	375,877	5,412,580 108,251	123,804	350,035	45,234	239,539 222,710
	Natural Resources, Department of	256,579	119,174	232,681	97,346	115,569	116,758	92,300	79,208	234,103	207,510
	Environmental Quality, Department of	215,884	275,360	72,607	29,943	67,242	145,209	2,374,202	517,814	559,661	187,572
	Labor, Department of	2,212,218	853,681	523,731	1,196,099	228,988	1,646,475	573,009	318,619	341,811	125,020
	State Treasurer	83,522	182,803	243,645	52,892	163,511	185,460	26,019	39,965	115,510	101,878
	Motor Vehicles, Department of	240,240	164,126	181,230	48,959	190,499	115,741	387,015	36,794	36,667	82,921
	Supreme Court	63,977	158,050	289,774	288,489	233,182	234,505	54,946	6,837	59,440	73,063
	Library Commission, Nebraska	134,188	130,996	111,896	100,123	107,823	73,178	59,878	49,023	79,173	68,493
	Blind and Visually Impaired, Commission for	49,146	67,657	52,189	62,610	51,696	43,750	101,662	29,277	172,334	62,840
	Criminal Justice, Commission on Law Enforcement and	150,141	125,087	103,887	49,480	104,391	72,534	46,177	61,181	8,722	61,108
	Revenue, Department of (2)	313,068	374,181	236,145	136,707	169,448	169,782	1,291,667	968,791	201,276	59,692
	Oil and Gas Conservation Commission, Nebraska	37,208	27,698	2,129	6,820	48,091	18,000	-	28,688	1,785	58,189
	Education, State Department of	387,390	276,108	328,774	166,531	154,206	160,685	150,970	181,690	91,868	53,279
	Attorney General	116,096	64,488	55,298	61,153	44,871	24,193	48,037	51,093	40,868	32,772
	Brand Committee, Nebraska	42,175	7,808	21,307	22,297	22,877	-	43,037	-	46,689	30,064
	Educational Lands and Funds, Board of	283,741	49,864	1,632	101,326	135,752	65,757	63,098	33,938	126,215	29,087
	Veterans' Affairs, Department of	3,549	-	-	-	616,275	2,754,807	1,122,641	308,115	65,951	18,531
	Energy Agency (3)	-			-	13,336	24,424	84,067	13,180	-	17,825
	Banking and Finance, Department of	44,837	58,803	70,390	34,034	71,608	1,675	2,000	149,936	68,573	17,184
	Secretary of State Public Service Commission	480,987 47,984	3,920,662 31,916	24,682 64,013	23,036 62,585	42,714 62,768	9,165 90,352	- 53,227	86,294 77,441	30,923 62,378	11,845 10,267
	Electrical Board, Nebraska	(1,252)	24,955	23,425	17,223	2,151	3,582	5,289	575	16,112	9,391
	Auditor of Public Accounts	(1,252) 34,409	24,933	20,674	4.045	23.800	5,582	11.004	13.937	16,652	9,391 8,898
	Public Advocacy, Commission on	2,689	4,966	1,707	3,619	6,888	6,275	3,934	1,750	2,643	8,858
	Investment Council, Nebraska	2,007	948	2,563	5,017	-	0,275	18,183	1,750	2,305	6,802
	Public Accountancy, Nebraska State Board of	1,811	-	1,411	5,433	2,674	70	229	1,155	4,570	4,494
	Workers' Compensation Court, Nebraska	19,987		67,800	38,786	11,253	-	45,506	100,655	32,818	3,699
	Tourism Commission, Nebraska (4)	-	-	-	-	-	-	-	-	10,056	3,249
	Deaf/Hard of Hearing, Commission for the	3,267	6,769	3,766	1,951	-	-	1,541	-	5,685	2,567
	Racing Commission, State	2,549	-	-	2,879	2,300	2,086	-	-	-	2,487
	Postsecondary Education, Coordinating Commission for	8,765	1,164	21,166	7,204	7,075	1,096	-	9,884	8,496	2,484
	Insurance, Department of	25,103	1,794	44,692	16,848	1,971	-	-	-	1,960	1,960
	Retirement Systems, Public Employees'	2,603,700	2,536,737	2,605,384	4,565,592	5,830,606	2,069,725	1,291,855	(132)	11,338	1,871
	Barber Examiners, Board of	-	2,099	-	-	-	-		-	-	1,062
	Equal Opportunity Commission	21,206	3,848	10,734	9,020	28,198	-	26,323	2,288	9,166	992
	Abstracters, Board of Examiners	1,908	-	-	-	-	30	224	428	3,921	584
	Industrial Relations, Commission of	-	3,645	-	1,824	1,491	2,624	-	-	-	349
	Real Estate Commission, State	7,071	-	4,851	5,715	12,371	4,707	3,381	4,301	11,098	38
	Governor (3)	6,672	4,252	6,882	53,148	2,935	-	-	893	-	-
	Lieutenant Governor	-	3,962	-	-	-	-	-	-	-	-
	Pardons, Board of	-		4,816	1.550	-	-	-	-	-	-
	Liquor Control Commission, Nebraska	54,813	6,839	26,396	1,559 5,258	-	-	-	4,339	-	-
	Status of Women, Nebraska Commission on the Motor Vahiela Industry Licensing Roard, Nebraska	- 1,452	-	-	5,258	- 1,996	-	-	-	-	-
	Motor Vehicle Industry Licensing Board, Nebraska Agriculture, State Board of	1,432		-	-	1,990	-	-	-	-	-
	Real Estate Appraiser Board	1,773		20	-	-	-	-	- 1,330	-	-
	Wheat Development, Utilization and Marketing Board, Nebraska	3,414	-	8,823	-	-	-	-	1,550	-	-

State of Nebraska SCHEDULE OF TOTAL CAPITAL EXPENDITURES BY AGENCY - ALL FUNDS

For the years ended June 30, 2005 through June 30, 2014 Source: State of Nebraska Annual Budgetary Report prepared by State Accounting Division of Administrative Services

2014											
ank	AGENCY	2005	2006	2007	2008	2009	2010	2011	2012	2013	2014
	Engineers and Architects, Board of Examiners for Professional	5,495	10,203	5,869	4,541	7,647	1,841	7,638	1,608	2,997	-
	Geologists, Board of	-	-	-	-	-	-	-	-	-	-
	Ethanol Board, Nebraska	-	-	-	-	-	1,574	-	-	-	-
	Dairy Industry Development Board	-	-	-	-	-	-	-	-	-	-
	Land Surveyors, State Board of Examiners for	-	-	-	-	-	-	-	-	-	-
	Latino-American Commission	14,916	2,905	-	-	-	1,451	-	-	-	-
	Arts Council, Nebraska	54,424	8,964	10,094	-	5,650	1,459	6,932	278	234	-
	Economic Development, Department of	85,641	21,888	88,871	3,004	26,523	-	-	-	15,747	-
	Landscape Architects, State Board of	-	-	-		-	-	-	-	-	
	Power Review Board, Nebraska	-	-	-		-	1,909	-	-	-	
	Indian Affairs, Commission on	32	2,724	3,166		2,595	-	-	-	-	
	Technical Community Colleges, Nebraska Coordinating Commission for	-	-	-		-	-	-	-	-	
	Dry Bean Commission	-	-	-		-	-	-	-	-	
	Accountability and Disclosure Commission, Nebraska	-	587	8,069		-	-	-	-	-	
	Corn Development, Utilization and Marketing Board, Nebraska	2,553	1,841	-		6,665	2,098	-	6,809	-	
	Railway Council, Nebraska	-	-	-		-	-	-	-	-	
	Grain Sorghum Development, Utilization and Marketing Board	-	-	-	2,388	-	-	-	-	-	
	Tax Equalization and Review Commission	2,334	539	3,831	1,996	7,682	5,239	-	-	-	-
	Rural Development Commission	2,387	-	-		-	-	-	-	-	
	Foster Care Review Board, State	8,369	7,229	15,224	-	943	41,562	1,708	18,028	46,364	(985
	Sub-Total:	\$ 464,622,154 \$	458,945,192 \$	343,558,548 \$	400,328,356 \$	451,386,880 \$	417,725,190 \$	341,059,701 \$	398,284,774 \$	466,921,790 \$	415,416,313
	State Colleges	2,434,480	2,611,074	3,005,990	2,833,843	4,517,925	11,687,515	3,929,454	5,112,375	8,308,054	12,140,326
	University of Nebraska	149,190,485	128,331,183	107,856,768	164,087,598	209,427,735	226,330,607	158,852,063	164,419,800	214,673,258	221,571,961
	Total:	\$ 616,247,119 \$	589,887,449 \$	454,421,306 \$	567,249,797 \$	665,332,540 \$	655,743,312 \$	503,841,218 \$	567,816,949 \$	689,903,102 \$	649,128,600
	% Change from Previous Year	4%	-4%	-23%	25%	17%	-1%	-23%	13%	22%	-6%

(1) Includes the activity of Health and Human Service Agencies of Finance and Support, Health and Human Services,

and Regulation and Licensure were combined to form the Department of Health and Human Services on July 1, 2007.

(2) Includes the Department of Property Tax Assessment which was combined with the Department of Revenue on July 1, 2007.

(3) Energy Agency was separated from the Governor on July 1, 2008.

State of Nebraska SCHEDULE OF TOTAL GOVERNMENT AID EXPENDITURES BY AGENCY - ALL FUNDS

2014 Rank	AGENCY	2005	2006	2007	2008	2009	2010	2011	2012	2013	2014
		 						-	-		
1	Health and Human Services System - Health and Human Services (1)	\$ 1,897,688,717 \$	1,950,449,001 \$	2,028,942,504 \$	2,105,359,588 \$	2,189,683,421 \$	2,282,076,318 \$	2,285,216,174 \$	2,320,959,519 \$	2,447,453,353 \$	2,503,871,703
2	Education, State Department of	1,057,055,509	1,133,675,052	1,191,670,424	1,248,090,473	1,338,655,047	1,446,505,242	1,539,597,237	1,439,878,391	1,422,999,709	1,454,302,393
3	Revenue, Department of (2)	64,938,677	68,481,832	72,055,572	184,614,514	192,620,114	198,122,888	202,209,020	198,655,473	201,101,984	200,224,389
4	Roads, Department of Technical Community Colleges, Nebraska Coordinating Commission for	5,203,318 62,887,646	26,588,188 65,312,215	48,875,191 68,566,476	55,074,402 84,066,476	57,841,571 87,266,476	53,079,337 86,966,256	88,505,133 86,758,025	86,833,421 86,758,025	81,935,776 87,870,147	101,057,597 91,384,953
5	Public Service Commission	62,887,646 71,917,351	65,312,215 82,917,769	68,306,476 84,395,864	65,897,905	55,431,782	55,138,505	60,682,169	53,278,284	57,848,885	53,644,834
7	Environmental Quality, Department of	48,535,932	62,680,871	54,741,034	37,962,849	37,499,827	77,674,424	68,296,663	53,074,709	45,765,243	45,425,510
8	Military, Department of	29,190,783	27,115,075	84,764,471	79,895,241	52,196,033	31,996,208	38,627,402	49,631,951	43,359,638	38,778,121
9	Economic Development, Department of	25,912,424	27,308,669	26,445,765	29,052,869	34,257,529	33,795,719	50,815,018	38,971,371	37,435,135	34,257,897
10	Game and Parks Commission	11,567,964	14,290,356	12,999,727	11,944,619	19,881,077	18,256,036	20,830,951	23,275,924	25,237,482	31,397,731
11	Retirement Systems, Public Employees'	17,098,119	17,796,465	32,202,873	19,134,688	19,468,215	25,589,490	27,420,010	28,344,698	29,991,325	24,290,810
12	Postsecondary Education, Coordinating Commission for	8,780,973	10,471,160	10,824,630	12,901,416	13,012,818	15,036,166	16,251,529	16,769,462	16,363,564	19,865,471
13	Natural Resources, Department of	10,719,352	8,186,122	17,820,759	10,434,541	13,077,063	10,873,127	9,557,680	8,372,500	9,739,027	19,237,912
14	State Treasurer	30,704,632	29,829,666	31,902,195	33,858,648	34,973,413	36,487,857	31,539,688	13,248,053	16,316,023	17,157,035
15	Aeronautics, Department of	16,620,508	17,997,847	18,068,613	16,683,202	12,644,028	19,671,675	23,244,879	22,552,620	13,489,592	15,180,860
16	Energy Agency (3)	-	-	-	-	9,892,236	19,929,285	40,972,320	42,804,564	25,633,135	13,106,573
17	Criminal Justice, Commission on Law Enforcement and	10,593,435	9,332,056	8,888,967	8,404,148	8,045,379	9,074,745	10,893,581	11,428,891	10,276,121	8,384,532
18	Labor, Department of	9,197,667	7,945,503	7,778,495	6,444,661	6,045,639	9,649,364	7,937,712	10,229,392	8,554,983	6,374,713
19	Agriculture, State Board of	155,601	2,012,201	2,886,515	2,884,067	3,017,235	22,823,737	11,314,556	3,450,499	3,853,458	3,970,216
20	Administrative Services, Department of	2,515,451	2,508,379	2,538,249	2,512,756	2,729,882	2,732,582	5,647,747	4,997,528	3,682,726	2,851,600
21	Public Advocacy, Commission on	1,709,902	1,851,917	2,145,264	2,395,172	2,444,951	2,663,037	2,543,566	2,453,919	2,256,286	2,533,079
22	Arts Council, Nebraska	1,453,674	1,781,655	2,045,770	1,727,849	1,511,371	1,976,651	2,783,135	1,753,455	2,368,553	1,930,503
23	Library Commission, Nebraska	1,915,701	2,042,234	2,167,454	2,443,275	2,349,514	1,967,194	2,390,066	2,922,364	2,416,550	1,823,952
24	Veterans' Affairs, Department of	835,804	881,758	833,740	764,160	820,385	721,202	838,330	750,508	1,120,091	1,158,542
25	Supreme Court	270,467	270,000	345,000	532,500	680,000	833,250	793,997	989,253	1,070,651	1,140,708
26	Blind and Visually Impaired, Commission for	856,785	597,804	660,129	703,167	911,224	939,160	896,057	788,663	930,239	1,080,137
27 28	Workers' Compensation Court, Nebraska	1,432,301	1,403,942 1,021,283	1,357,057 900,735	1,270,756	1,226,979	1,196,363 855,354	1,073,815	1,102,681 695,332	1,078,307	952,275 926,377
28 29	State Patrol, Nebraska Agriculture, Department of	1,310,407 297,000	202,889	3,835,598	886,000 2,099,823	961,870 2,642,160	855,354 969,073	824,102 386,003	695,332 425,004	893,829 339,934	926,377 280,473
29 30	Agriculture, Department or Educational Telecommunications Commission, Nebraska	230,579	202,889 217,872	3,835,598	2,099,823	2,642,160 210,672	210,672	210,672	425,004 210,672	210,672	280,473 210,672
30	Tourism Commission, Nebraska (4)	230,379	217,872	217,707	210,072	210,072	210,072	210,072	210,072	117,560	204,326
32	Racing Commission, State	156.094	157,137	162.574	149,709	142.877	132,770	129,012	125.206	82,952	199,888
33	Fire Marshal, State	31,080	30,015	28,410	27,870	27,990	27,585	125,413	151,076	83,619	149,422
34	Historical Society, Nebraska State	79.660	62,991	135,605	299,123	76,269	6,069	67.622	97.130	187.703	109.855
35	Attorney General	-				-	-	47,000	100,000	135,050	48,500
36	Motor Vehicles, Department of	3,237,047	3,097,533	3,922,070	4,208,009	5,073,213	259,879	218,655	106,697	32,602	32,135
37	Deaf/Hard of Hearing, Commission for the	-	-		-	-	-	-	-	-	21,682
38	Secretary of State	6,361	82,185	16,954	135,589	20,578	34,699	57,518	46,663	47,348	980
-	Legislative Council	-	-	-	-	-	-	-	-	-	-
-	Governor (3)	7,905,290	8,669,346	10,262,733	8,532,834	-	-		-		-
-	Lieutenant Governor	-	-	-	-	-	-		-		-
-	Auditor of Public Accounts	-	-	-	-	-	-	-	-	-	-
-	Pardons, Board of	-	-	-	-	-	-	-	-		-
-	Banking and Finance, Department of	-	-	-	-	18,894	-	-	-	-	-
-	Insurance, Department of	-	-	-	-	-	-	-	-	-	-
-	Electrical Board, Nebraska	-	-	-	-	-	-	-	-	-	-
-	Educational Lands and Funds, Board of	65,461	-	-	-	-	-	-	-	-	-
-	Liquor Control Commission, Nebraska	-	-	-	-	-	-	-	-	-	-
-	Status of Women, Nebraska Commission on the	-	-	-	-	-	-	-	-	-	-
-	Brand Committee, Nebraska Mater Vehicle Industry Licensing Brand Nebraska	-	-	-	-	-	-	-	-	-	-
-	Motor Vehicle Industry Licensing Board, Nebraska Real Estate Commission, State	-	-	-	-	-	-	-	-	-	-
-	Real Estate Commission, State Barber Examiners, Board of	-	-	-	-	-	-	-	-	-	-
-	Correctional Services, Department of	3,501,405	3,501,405	3,910,000	3,910,000	3,910,000	3,812,250	3,640,210	-	-	-
-	Real Estate Appraiser Board	5,501,405	5,501,405	3,910,000	5,910,000	3,910,000	3,012,230	5,040,210	-	-	
	Wheat Development, Utilization and Marketing Board, Nebraska	-	-	-	-	-	-	-	-	-	-
	Oil and Gas Conservation Commission, Nebraska	-	-	-	-	-	-	-	-	-	
	Engineers and Architects, Board of Examiners for Professional	-	-	-	-	-	-	-	-	-	-
	Geologists, Board of	-			-	-		-			-

State of Nebraska SCHEDULE OF TOTAL GOVERNMENT AID EXPENDITURES BY AGENCY - ALL FUNDS

For the years ended June 30, 2005 through June 30, 2014 Source: State of Nebraska Annual Budgetary Report prepared by State Accounting Division of Administrative Services

2014												
Rank	AGENCY	2005	2006	2007	2008	2009	2010	2011	2012	2013	2014	
												_
-	Ethanol Board, Nebraska	-	-	-	-	-	-	-	-	-	-	
-	Dairy Industry Development Board	-	-	-	-	-	-	-	-	-	-	
-	Land Surveyors, State Board of Examiners for	-	-	-	-	-	-	-	-	-	-	
-	Public Accountancy, Nebraska State Board of	-	-	-	-	-	-	-	-	-	-	
-	Abstracters, Board of Examiners	-	-	-	-	-	-	-	-	-	-	
-	Equal Opportunity Commission	-	-	-	-	-	-	-	-	-	-	
-	Latino-American Commission	-	-	-	-	-	-	-	-	-	-	
-	Foster Care Review Board, State	-	-	-	-	-	-	-	-	-	-	
-	Landscape Architects, State Board of	-	-	-	-	-	-	-	-	-	-	
-	Power Review Board, Nebraska	-	-	-	-	-	-	-	-	-	-	
-	Investment Council, Nebraska	-	-	-	-	-	-	-	-	-	-	
-	Indian Affairs, Commission on	-	-	-	-	-	-	14,589	2,887	300	-	
-	Industrial Relations, Commission of	-	-	-	-	-	-	-	-	-	-	
-	Dry Bean Commission	-	-	-	-	-	-	-	-	-	-	
-	Accountability and Disclosure Commission, Nebraska	-	120,477	144,953	-	67,930	-	-	-	-	-	
-	Corn Development, Utilization and Marketing Board, Nebraska	(426)	-	-	-	-	-	-	-	-	-	
-	Railway Council, Nebraska	-	-	-	-	-	-	-	-	-	-	
-	Grain Sorghum Development, Utilization and Marketing Board	-	-	-	-	-	-	-	-	-	-	
-	Tax Equalization and Review Commission	-	-	-	-	-	-	-	-	-		
-	Rural Development Commission	-	-	-	-	-	-	-	-	-	-	
	Sub-Total:	\$ 3,406,578,651 \$	3,590,890,870 \$	3,839,460,137 <u>\$</u>	4,045,513,571 \$	4,211,335,662 \$	4,472,084,169 \$	4,643,357,256 \$	4,526,236,785 \$	4,602,279,552 \$	4,697,568,356	
	State Colleges	25,673,171	21,888,514	23,025,858	25,202,780	29,167,299	43,514,154	47,220,409	47,680,400	48,670,435	48,371,324	
	University of Nebraska	205,583,697	217,237,377	229,329,590	243,776,352	268,231,208	305,640,632	373,125,166	383,269,092	381,311,825	390,742,642	
	Total:	\$ 3,637,835,519 \$	3,830,016,761 \$	4,091,815,585 \$	4,314,492,703 \$	4,508,734,169 \$	4,821,238,955 \$	5,063,702,831 \$	4,957,186,277 \$	5,032,261,812 \$	5,136,682,322	
	% Change from Previous Year	4%	5%	7%	5%	5%	7%	5%	-2%	2%	2%	

(1) Includes the activity of Health and Human Service Agencies of Finance and Support, Health and Human Services,

and Regulation and Licensure were combined to form the Department of Health and Human Services on July 1, 2007.

(2) Includes the Department of Property Tax Assessment which was combined with the Department of Revenue on July 1, 2007.

(3) Energy Agency was separated from the Governor on July 1, 2008.

State of Nebraska SCHEDULE OF TAXES RECEIVED BY REVENUE SOURCE (NET OF REFUNDS)

For the years ended June 30, 2010 through June 30, 2014

SOURCE/FUND TYPE	2010	2011	2012	2013	2014	
INCOME						
General Fund						
Individual	\$ 1,504,598,895	\$ 1,721,603,044	\$ 1,808,244,570	\$ 2,073,587,349 \$	2,037,893,299	
Corporate	154,332,137	154,944,966	234,266,238	275,562,990	306,591,027	
Other	10,231,219	13,605,557	14,639,683	28,324,691	22,865,597	
	 1,669,162,251	 1,890,153,567	 2,057,150,491	 2,377,475,030	2,367,349,923	
Cash Funds - Corporate	1,054,955	6,977,637	1,197,351	3,299,168	3,538,427	
	 1,670,217,206	 1,897,131,204	 2,058,347,842	 2,380,774,198	2,370,888,350	
SALES AND USE	 , , ,	 , , ,	 	 		
General Fund	1,289,796,876	1,372,784,033	1,436,909,372	1,474,942,641	1,524,793,763	
Cash Funds	3,601,835	3,866,995	4,051,029	4,407,438	55,423,451	
Trust Funds	150,855,779	167,387,422	179,980,201	188,746,721	198,423,305	
	 1,444,254,490	 1,544,038,450	 1,620,940,602	 1,668,096,800	1,778,640,519	
PETROLEUM	 , , ,	 , , ,	 	 		
Cash Funds	13,229,252	13,291,785	13,069,034	13,222,854	13,207,173	
Trust Funds	294,317,303	313,461,384		318,241,535	335,463,792	
	 307.546.555	 326,753,169	 13.069.034	 331,464,389	348.670.965	
EXCISE	 ,,	 	 ,	 	,,	
General Fund	73,091,665	72,864,676	73,477,570	70,358,119	68,412,740	
Cash Funds	70,768,344	73,185,430	73,481,269	71,033,632	70,306,268	
Trust Funds	-	-	309,373,754	-		
	 143,860,009	 146,050,106	 456,332,593	 141,391,751	138,719,008	
BUSINESS AND FRANCHISE	 	 0,000,.00	 	 ,		
General Fund	37,720,630	30,834,236	37,692,811	37,524,433	56,684,081	
Cash Funds	6,655,257	6,471,502	6,871,738	6,869,640	6,839,850	
Trust Funds	11,974,680	11,991,165	12,892,722	13,916,880	24,548,029	
	 56,350,567	 49,296,903	 57,457,271	 58,310,953	88,071,960	
ESTATE	 00,000,001	 .0,200,000	 01,101,211	 	00,011,000	
General Fund	 (17,814)	 1,677,662	 1,017,871	 (29,767)	-	
PROPERTY (1)						
General Fund	116,853	119,311	80,699	148,820	142,313	
Cash Funds	11,702,327	9,036,031	8,670,743	7,708,858	7,730,864	
	 11,819,180	 9,155,342	 8,751,442	 7,857,678	7,873,177	
TOTAL TAXES	 ,510,100	 0,100,012	 5,7 5 1, 1 TL	 .,	.,010,111	
GENERAL FUND	3,069,870,461	3,368,433,485	3,606,328,814	3,960,419,276	4,017,382,820	
CASH FUNDS	107,011,970	112,829,380	107,341,164	106,541,590	157,046,033	
TRUST FUNDS	457,147,762	492,839,971	502,246,677	520,905,136	558,435,126	
	\$ 3,634,030,193	\$ 3,974,102,836	\$ 4,215,916,655	\$ 4,587,866,002 \$	4,732,863,979	

(1) Property tax represents airline and railcar line tax collected by the state for distribution to the counties.

State of Nebraska RATIOS OF OUTSTANDING DEBT

2005 - 2014

(Dollars in thousands)											
		2005	2006	2007	2008	2009	2010	2011	2012	2013	2014
Governmental Activities											
Lease rental bonds											
(blended component units)	\$	23,430 \$	19,435 \$	15,240 \$	10,835 \$	4,850 \$	- \$	- \$ -	- \$·	- \$	-
Capital leases under											
certificates of participation		24,927	22,965	22,072	19,509	22,182	23,181	27,308	25,358	22,716	18,175
Obligations under other											
financing arrangements	-	11,430	16,185	13,805	14,785	15,660	14,405	16,220	14,860	6,315	5,565
Total Primary Government	\$	59,787 \$	58,585 \$	51,117 \$	45,129 \$	42,692 \$	37,586 \$	43,528 \$	40.218 \$	29,031 \$	23,740
Debt as a Demonstrate of		· -	· · ·								,
Debt as a Percentage of Personal Income		0.10%	0.10%	0.08%	0.07%	0.06%	0.05%	0.06%	0.05%	0.03%	0.03%
Amount of Debt per Capita	\$	34 \$	33 \$	29 \$	25 \$	24 \$	21 \$	24 \$	22 \$	16 \$	13

NOTE: Details regarding Lease Commitments, Obligations Under Other Financing Arrangements, and Bonds Payable can be found in CAFR Notes 8, 9 & 13 of the financial statements. Population figures from the Population, Personal and Per Capita Income schedule.