ANNUAL BUDGETARY REPORT

For the year ended June 30, 2012

TABLE OF CONTENTS	
	Page
State Accounting Administrator's Transmittal Letter and Executive Summary	3 - 5
Charts of Revenues, Expenditures and General Fund Cash Balances	6 - 9
Schedule of Assets, Liabilities and Fund Equity	10 - 11
Schedule of Revenues, Expenditures, and Changes in Fund Balances	12 - 13
Schedule of Budgeted and Actual Expenditures Paid by Program	14 - 41
Schedule of Expenditures by Major Account Category - All Funds	42 - 52
Schedule of Expenditures by Fund Type - All Funds	53 - 61
Schedule of Personal Service Expenditures by Fund Type - All Funds	62 - 68
Schedule of Personal Service Limitation by Program	69 - 78
Analysis of Personal Services	79
Schedule of Fund Equity by Fund Type	80 - 86
Schedule of Major Aid Payments	87
Schedule of Total Expenditures by Agency - All Funds	88 - 89
Schedule of Total Personal Service Expenditures by Agency - All Funds	90 - 91
Schedule of Total Operating Expenditures by Agency - All Funds	92 - 93
Schedule of Total Travel Expenditures by Agency - All Funds	94 - 95
Schedule of Total Capital Expenditures by Agency - All Funds	96 - 97
Schedule of Total Government Aid Expenditures by Agency - All Funds	98 - 99
Schedule of Taxes Received by Revenue Source	100

NOTE: Information reported in all charts and schedules included in the Annual Budgetary Report reflect a modified accrual basis of reporting.

This Page Intentionally Left Blank

Dave Heineman, Governor

December 20, 2012

The Honorable David Heineman, Governor Members of the Legislature Citizens of the State of Nebraska

I am pleased to submit the State of Nebraska Annual Budgetary Report for the year ended June 30, 2012.

The Budgetary Report contains detailed budget and accounting information based on the modified accrual basis of accounting. This report does not provide financial information in accordance with Generally Accepted Accounting Principles (GAAP) since the reporting basis used for this report differs significantly from GAAP. A Comprehensive Annual Financial Report (CAFR) will be prepared and issued later in a format prescribed by the Governmental Accounting Standards Board (GASB), GAAP, and other authoritative sources.

The purpose of the Annual Budgetary Report is to show compliance with the Legislature's appropriation mandates at the program level and to provide additional information on revenues and expenditures that are not generally presented in the State's CAFR. We have included many schedules, most of them detailing how the State spent its financial resources. Such schedules are listed in the table of contents.

Basis of Accounting and Budgetary Control

The centralized state accounting system utilizes the EnterpriseOne System. Accounting records in the accounting system are maintained on a modified accrual basis. As such, our system accounts not only for cash transactions but also creates an expense when payables are recorded, not when cash is paid out. Small amounts of revenue are recorded as receivables before the cash is collected; however, for the most part, revenues are recognized when received rather than when earned. Certain other expenditures are recognized when paid rather than when incurred.

The State's budgetary control is maintained at the program level. A program is an activity or goal to be accomplished with the resources provided. Resources for a program will frequently be derived from more than one fund type as indicated in the Schedule of Budgeted and Actual Expenditures Paid by Program on pages 14 to 41 of this report.

Executive Summary of 2012 Financial Operations

The State utilizes eight fund types that define the general nature of the accounting activity being conducted. The eight fund types are:

GENERAL FUND – Used to account for activities funded by general tax dollars, primarily sales and income taxes, and related expenditures and transfers. During fiscal year 2012, the State's General Fund balance decreased by \$4,723,110 (analysis below) resulting in a fund balance of \$495,562,229 and a cash balance of \$518,167,891 at June 30, 2012 (see page 10).

Fiscal Year 2012 General Fund Activity:

Revenues	\$3,655,832,459
Expenditures	(3,445,708,172)
Transfer to Cash Reserve Fund	(145,155,092)
Transfer from Cash Reserve Fund	37,000,000
Other Net Transfers/Proceeds	(106,692,305)
FY12 Decrease (per page 12)	(\$4,723,110)

Summarized comparison of General Fund revenues (net of refunds):

			Increase (Decrease)		
Category	2012	2011	Amount	Percentage	
Taxes:					
Income	\$2,057,150,491	\$1,890,153,567	\$166,996,924	8.8 %	
Sales and Use	1,436,909,372	1,372,784,033	64,125,339	4.7	
Excise	73,477,570	72,864,676	612,894	0.8	
Business and Franchise	37,692,811	30,834,236	6,858,575	22.2	
Estate	1,017,871	1,677,662	(659,791)	(39.3)	
Property	80,699	119,311	(38,612)	(32.4)	
Total Taxes	\$3,606,328,814	\$3,368,433,485	\$237,895,329	7.1 %	
Other	27,192,855	32,052,919	(4,860,064)	(15.2)	
Services, Goods, and Licenses	21,460,571	23,850,732	(2,390,161)	(10.0)	
Intergovernmental	850,219	118,262	731,957	618.9	
Total Revenues	\$3,655,832,459	\$3,424,455,398	\$231,377,061	6.8 %	

The Individual Income Tax Rates range from 2.56% to 6.84% of Nebraska income. The Corporate Income Tax Rate is 5.58% of the first \$100,000 of taxable income and 7.81% of the excess. The Individual and Corporate Rates did not change during fiscal year 2011. The Nebraska Sales Tax Rate of 5.5% has not changed since October 1, 2002.

Summarized comparison of General Fund expenditures:

			Increase (De	ecrease)
Category	2012	2011	Amount	Percentage
Aid to Individuals & Governments	\$2,229,405,890	\$2,096,144,328	\$133,261,562	6.4 %
Personal Services	999,055,857	1,005,125,739	(6,069,882)	(0.6)
Operating Expenses	192,316,576	203,693,711	(11,377,135)	(5.6)
Capital Outlay	14,600,790	8,662,709	5,938,081	68.5
Travel	10,329,059	8,072,579	2,256,480	28.0
Total Expenditures	\$3,445,708,172	\$3,321,699,066	\$124,009,106	3.7 %

CASH RESERVE FUND – Used to account for cash held as a reserve ("rainy day" fund) for the General Fund, should the General Fund balance become insufficient to meet current obligations.

Beginning Balance July 1, 2011	\$313,201,627
Transfer to General Fund	(37,000,000)
Transfer from General Fund	145,155,092
Other transfers	(900,875)
Revenue	8,422,528
Ending Balance June 30, 2012	\$428,878,372

CASH FUNDS – Used to account for revenues and expenditures that are directly related to specific activities with sources outside of state government. This excludes activities with the federal government, which are accounted for in federal funds. There was \$1,230,959,968 receipted in the Cash Funds during fiscal year 2012. Expenditures in the Cash Funds of \$1,738,428,000 were partially offset by net transfers in of \$579,828,776.

CONSTRUCTION FUNDS – Used to account for the financial activities related to the acquisition or construction of major capital facilities. Spending on construction projects totaled \$13,652,326 for fiscal year 2012. The fund balance as of June 30, 2012, was \$33,026,921.

FEDERAL FUNDS – Used to account for the financial activities related to the receipt and disbursement of funds generated from the federal government as a result of grants or contracts. Federal Funds totaling \$2,686,222,707 were received in fiscal year 2012 from various federal agencies and spent on Medicaid, aid to education, and other projects and programs.

REVOLVING FUNDS – Used to account for the financing of goods or services provided by one state agency to another state agency on a cost-reimbursement basis. In fiscal year 2012, \$730,566,406 was transferred between state agencies for goods and services (such as data processing, accounting, communication, and purchasing) and for building and equipment (including motor pool) rentals.

TRUST FUNDS – Used to account for assets held in a trustee capacity. The Trust Funds had fund balances totaling \$11,379,976,637 on June 30, 2012, which largely consists of retirement funds for state employees, county employees, school employees, judges, and the Nebraska State Patrol.

DISTRIBUTIVE FUNDS – Used to account for assets held as an agent for individuals, private organizations, and other governments and/or other funds. Since by definition Distributive Fund receipts and disbursements are reported directly into asset or liability accounts, the Distributive Fund type is shown only on the Schedule of Assets, Liabilities, and Fund Equity. As of June 30, 2012, the State held \$118,169,193 in Distributive Funds.

Respectfully Submitted,

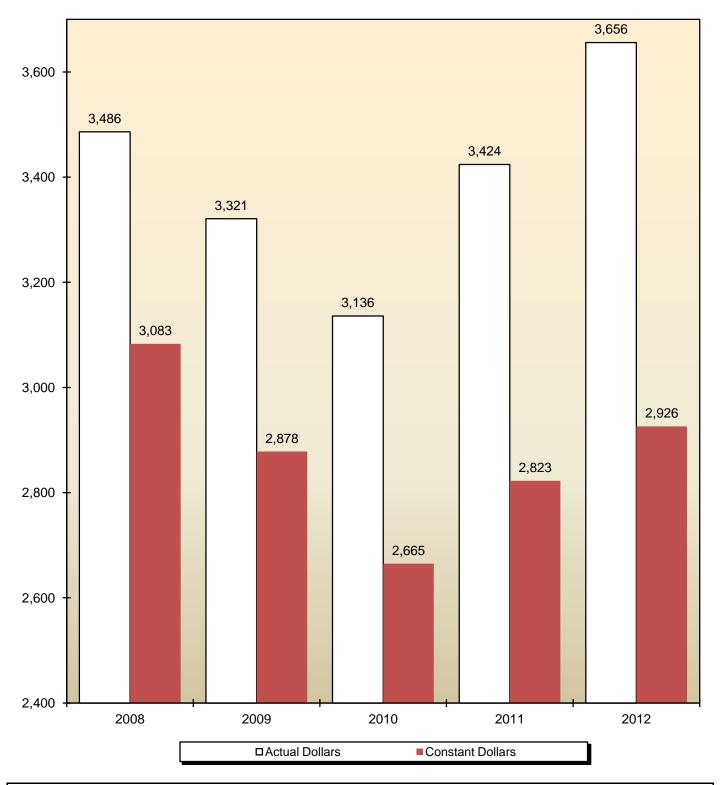
Hari Kadavath

State Accounting Administrator

GENERAL FUND REVENUES

For the years ended June 30, 2008 through June 30, 2012

Dollars in Millions



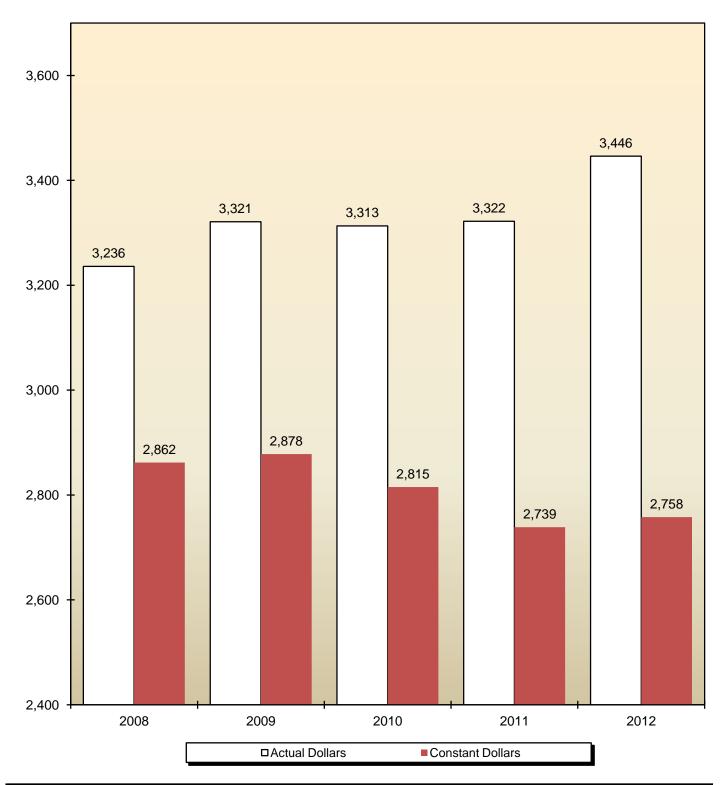
NOTE: Constant Dollar Base Year = calendar year 2005

Department of Commerce, Bureau of Economic Analysis data was used to compute constant dollar figures.

GENERAL FUND EXPENDITURES

For the years ended June 30, 2008 through June 30, 2012

Dollars in Millions



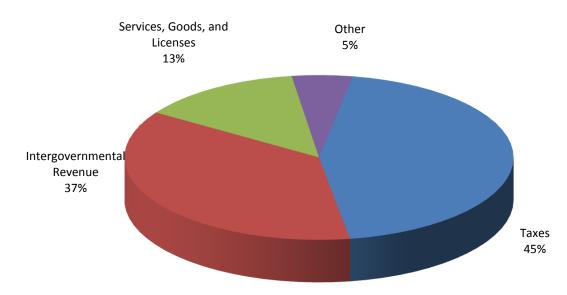
NOTE: Constant Dollar Base Year = calendar year 2005

Department of Commerce, Bureau of Economic Analysis data was used to compute constant dollar figures.

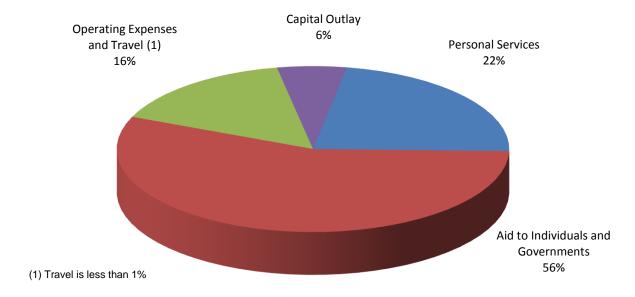
COMBINED REVENUES AND EXPENDITURES ALL BUDGETED FUND TYPES

For the year ended June 30, 2012

REVENUES



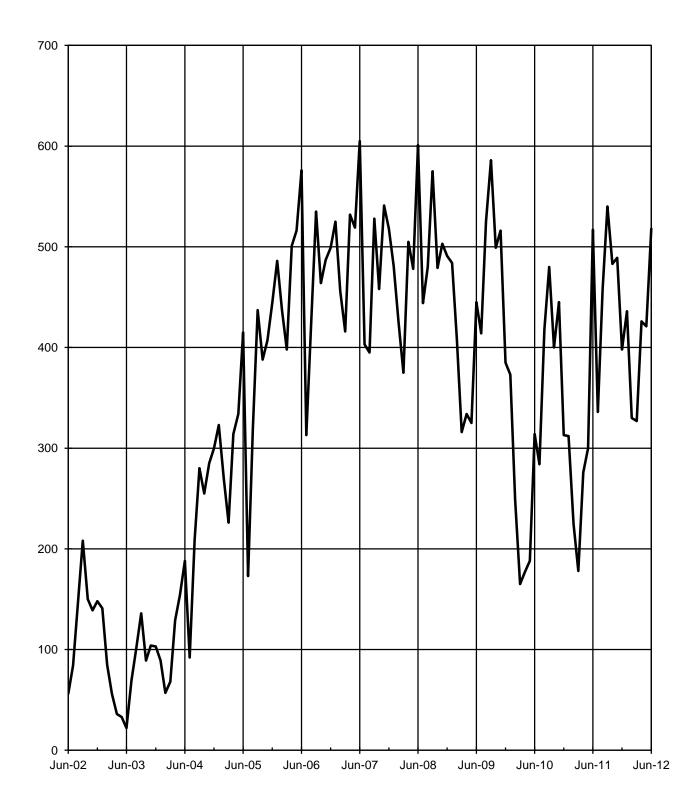
EXPENDITURES



GENERAL FUND CASH BALANCES

For the Period June 30, 2002 through June 30, 2012

Dollars in Millions



SCHEDULE OF ASSETS, LIABILITIES AND FUND EQUITY

As of June 30, 2012

	GENERAL FUND	CASH RESERVE FUND	CASH FUNDS	CONSTRUCTION FUNDS
ASSETS:				
Cash in Bank (1) Petty Cash Investments	\$ 518,167,891 22,250	\$ 428,878,372 -	\$ 980,149,585 998,085 1,550,752	\$ 33,032,411 -
Loans Receivable Accounts Receivable	199 90,328	-	6,998,833 2,257,043	-
Due from Other Funds Other Assets	1,563,354	-	9,691,131 618,111	-
	\$ 519,844,022	\$ 428,878,372	\$ 1,002,263,540	\$ 33,032,411
LIABILITIES AND FUND EQUITY: LIABILITIES:				
Due to Other Governments Accounts Payable	\$ 1,134,970 20,684,036	\$ - -	\$ 7,386,534 10,519,413	\$ - 5,490
Customer Deposits Due to Other Funds Other Liabilities	912 2,461,542 333	-	1,229,899 9,761,354 945,300	- -
Other Liabilities	24,281,793		29,842,500	5,490
FUND EQUITY: (2) Reserved for:				
Loans Long Term Investments	199 -	-	6,998,833 1,550,752	-
Public Employees Retirement Funds Unreserved/Undesignated	495,562,030	428,878,372	963,871,455	33,026,921
	495,562,229	428,878,372	972,421,040	33,026,921
TOTAL LIABILITIES AND FUND EQUITY	\$ 519,844,022	\$ 428,878,372	\$ 1,002,263,540	\$ 33,032,411

⁽¹⁾ Cash is invested on a daily basis by the Investment Council.

⁽²⁾ For detail by Agency, see Schedule of Fund Equity by Fund Type.

	FEDERAL FUNDS	TOTAL REVOLVING BUDGETED FUNDS FUNDS		OGETED TRUST DISTRIBUTIVE		TOTAL (Memo Only)
\$	89,853,014 3,004,439 11,556,435 2,494,739 361,343 117,562	\$ 322,129,696 200 76,959 7,362,423 8,755,494 7,762,974 \$ 346,087,746	\$ 2,372,210,969 1,020,535 4,555,191 18,632,426 12,204,533 18,807,968 10,062,001 \$ 2,437,493,623	\$ 460,441,912 1,930,000 10,674,426,258 259,854,844 4,139,029 500,000 2,220 \$ 11,401,294,263	\$ 100,251,283 475,747 17,442,163 \$ 118,169,193	\$ 2,932,904,164 2,950,535 10,678,981,449 278,487,270 16,819,309 19,307,968 27,506,384 \$ 13,956,957,079
	6,151,354 5,975,784 3,683,547	\$ (118) 6,392,423 678,809 6,068,309	\$ 8,521,386 43,752,716 7,885,404 21,974,752 945,633	12,039,088 2,652,818 5,453,050 1,172,670	\$ 66,944,318 21,140,390 4,462,082 4,571,532 21,050,871	\$ 75,465,704 76,932,194 15,000,304 31,999,334 23,169,174
	15,810,685	13,139,423	83,079,891	21,317,626	118,169,193	222,566,710
_	11,556,435 3,004,439 - 77,015,973	76,959 - - 332,871,364	18,632,426 4,555,191 - 2,331,226,115	259,854,844 926,917,612 9,747,508,646 445,695,535	- - -	278,487,270 931,472,803 9,747,508,646 2,776,921,650
\$	91,576,847	332,948,323 \$ 346,087,746	2,354,413,732 \$ 2,437,493,623	11,379,976,637 \$ 11,401,294,263	\$ 118,169,193	13,734,390,369 \$ 13,956,957,079

State of Nebraska

SCHEDULE OF REVENUES, EXPENDITURES, AND CHANGES IN FUND BALANCES

For the year ended June 30, 2012

	GENERAL FUND	CASH RESERVE FUND	CASH FUNDS
DEVENUES not of refunder			
REVENUES, net of refunds: Taxes (See page 100)	\$ 3,606,328,814	\$ -	\$ 107,341,164
Intergovernmental Revenue	850,219	· -	390,920,408
Services, Goods and Licenses/Permits	21,460,571	=	533,297,490
Other	27,192,855	8,422,528	199,400,906
	3,655,832,459	8,422,528	1,230,959,968
EXPENDITURES:			
Personal Services	999,055,857	-	432,102,524
Operating Expenses	192,316,576	-	420,153,313
Travel	10,329,059	=	12,787,438
Capital Outlay	14,600,790	-	404,368,412
Aid to Individuals and Governments (See page 87)	2,229,405,890	=	469,016,313
	3,445,708,172	<u> </u>	1,738,428,000
Excess of Revenues			
Over (Under) Expenditures	210,124,287	8,422,528	(507,468,032)
OTHER FINANCING SOURCES (USES):			
Proceeds From Sale of Assets	188,504	_	3,397,871
Proceeds from Bonds	100,304	_	5,557,671
Operating Transfers In	76,867,830	154,715,893	1,153,958,235
Operating Transfers Out	(291,903,731)	(47,461,676)	(577,530,330)
	(24.4.2.47.2.22)		
Total Other Financing Sources (Uses)	(214,847,397)	107,254,217	579,825,776
Excess of Revenues and Other Sources			
Over (Under) Expenditures and Other Uses	(4,723,110)	115,676,745	72,357,744
Other Adjustments to Fund Balances	-	-	539,401
,			
CHANGES IN FUND BALANCES	(4,723,110)	115,676,745	72,897,145
FUND BALANCES, JULY 1, 2011	500,285,339	313,201,627	899,523,895
UND BALANCES, JUNE 30, 2012	\$ 495,562,229	\$ 428,878,372	\$ 972,421,040

CONSTRUCT FUNDS	ION	FEDERAL FUNDS	REVOLVING FUNDS	TOTAL BUDGETED FUNDS	TRUST FUNDS	TOTAL (Memo Only)
\$ 430,8 430,8		\$ - 2,658,852,635 18,709,447 8,660,625 2,686,222,707	\$ - 1,999,471 554,554,013 174,012,922 730,566,406	\$ 3,713,669,978 3,052,622,733 1,128,021,521 418,120,714 8,312,434,946	\$ 502,246,677 5,695,420 238,419,609 827,891,345 1,574,253,051	\$ 4,215,916,655 3,058,318,153 1,366,441,130 1,246,012,059 9,886,687,997
1,967,6 11,254,9 429,8 13,652,3	- 02 - 121	275,346,663 306,323,403 9,420,152 15,461,282 2,079,648,206 2,686,199,706	234,950,282 380,813,529 13,764,913 45,539,853 20,035,340 695,103,917	1,941,455,326 1,301,574,423 46,301,562 491,225,258 4,798,535,552 8,579,092,121	155,593,688 899,347,287 7,893,552 76,591,691 158,650,725 1,298,076,943	2,097,049,014 2,200,921,710 54,195,114 567,816,949 4,957,186,277 9,877,169,064
(13,221,4	48)	23,001	35,462,489	(266,657,175)	276,176,108	9,518,933
25,000,0	- - 000	4,927 - 33,165,682 (33,376,378)	2,156,881 - 50,950,871 (50,807,570)	5,748,183 - 1,494,658,511 	465,001 26,021,669 283,295,836 (991,921,670)	6,213,184 26,021,669 1,777,954,347 (1,993,001,355)
25,000,0	00	(205,769)	2,300,182	499,327,009	(682,139,164)	(182,812,155)
11,778,5	52	(182,768) 2,243,222	37,762,671 567,736	232,669,834 3,350,359	(405,963,056) 35,420,287	(173,293,222) 38,770,646
11,778,5	52	2,060,454	38,330,407	236,020,193	(370,542,769)	(134,522,576)
21,248,3	69_	89,516,393	294,617,916	2,118,393,539	11,750,519,406	13,868,912,945
\$ 33,026,9	21	\$ 91,576,847	\$ 332,948,323	\$ 2,354,413,732	\$ 11,379,976,637	\$ 13,734,390,369

State of Nebraska SCHEDULE OF BUDGETED AND ACTUAL EXPENDITURES PAID BY PROGRAM

For the year ended June 30, 2012

	GENE	GENERAL		ASH	CONSTRUCTION		
AGENCY/PROGRAM	BUDGET	ACTUAL	BUDGET	ACTUAL	BUDGET	ACTUAL	
Abstracters, Board of Examiners							
058 Enforce Standards - Abstracters	\$ -	\$ -	\$ 48,688	\$ 46,288	\$ -	\$	
Accountability & Disclosure Commission,							
Nebraska							
094 Administration	482,426	385,146	166,275	144,410			
095 Campaign Finance			832,132				
	482,426	385,146	998,407	144,410			
dministrative Services							
049 Departmental Administration							
101 Chief Information Officer	505,849	265,475					
169 Federal Liaison	11,902	6,839					
170 Intergovernmental Communication							
171 Supporting Services - Materiel			64,835	19,687			
172 IMServices Division							
173 Communications Division							
180 Transportation Service Bureau							
245 Public Safety Comm System	398,404	254,410					
509 Budget Administration	2,238,116	970,779					
535 Risk Management							
536 Misc Claims	2,774,343	2,755,924	400 400	0.47.044			
560 State Building Division	399,418	262,360	499,438	347,841			
567 Accounting Division			474 OFF	404.764			
573 Building Renewal -Operations591 Tort Claims	494.002	483,713	471,255	421,764			
592 Indemnification Claims	484,002 368,682	109,444	315,074	12,298			
593 Workers Comp Claims	300,002	109,444					
594 State Insurance							
605 Personnel Division	1,832,285	1,496,300					
606 Benefits Administration	-,,	,,,,,,,,,,,,,,,,,,,,,,,,,,,,,,,,,,,,,,,	979,551	910,241			
608 Employee Relations	487,442	323,286	,	,			
672 Primary Class Dev			1,250,000	1,000,000			
673 Metropolitan Class Dev			1,875,000	1,500,000			
685 Capitol Commission	4,126,876	3,664,614	35,387	19,198			
901 State Capitol Improvements	150,000	150,000			1,065,182	360,30	
924 Capitol Parking Study					17,597		
933 Capitol Environs Prop Acquis.					13,065,916	11,170,79	
935 Public Safety Comm. Towers	3,427,538	1,133,350					
939 State Capitol Complex					193,719	138,10	
940 Building Renewal Projects - LB309			18,406,156				
941 DAS-Allocation			2,896,724	1,578,201			
942 Corrections - Allocation			6,217,892	2,281,525			
945 Game and Parks - LB309			848,142 164,439	644,375			
946 Historical Society - LB309 947 DPI / HHSS - LB309			17,407,138	139,177 3,592,412			
948 Military - LB309			922,264	428,781			
949 State Colleges - LB309			7,169,100	3,540,644			
950 UNK - LB309			616,175	304,160			
951 UNL - LB309			6,596,651	3,548,727			
952 UNO - LB309			1,702,322	211,101			
953 UNMC - LB309			5,568,869	4,259,191			
954 Capitol Commission-Allocation			1,450,000	944,931			
955 Preventative Maint./Training			451,857	169,101			

FEDER BUDGET	ACTUAL	REVOL BUDGET	ACTUAL	TOTAL BUDGET	ACTUAL	UNDER (OV BUDGET
BODGET	ACTUAL	BODGET	ACTUAL	BODGLI	ACTUAL	BODGE
- \$; - \$	- 9	-	48,688	46,288	2,
				648,701	529,556	119
				832,132 1,480,833	<u>0</u> 529,556	<u>832</u> 951
	<u> </u>	<u> </u>	<u> </u>	1,460,633	529,556	951
		2,889,014	1,965,960	2,889,014	1,965,960	923
2,661,916	2,565,824			3,167,765	2,831,299	336
		3,116,122	2,470,091	11,902 3,116,122	6,839 2,470,091	5 646
		22,493,019	17,474,528	22,557,854	17,494,215	5,063
		53,198,609	43,749,013	53,198,609	43,749,013	9,449
247,397	247,397	39,501,982	34,978,801	39,749,379	35,226,198	4,523
		11,528,079	7,838,085	11,528,079	7,838,085	3,689
		2,048,495	1,212,588	2,446,899	1,466,998	979
				2,238,116	970,779	1,267
		473,157	373,441	473,157	373,441	99
		00 070 407	00.055.550	2,774,343	2,755,924	18
		39,876,107 4,840,748	33,055,556 4,338,820	40,774,963 4,840,748	33,665,757 4,338,820	7,109 501
		4,040,740	4,330,620	471,255	421,764	49
				799,076	496,011	303
				368,682	109,444	259
		16,899,089	14,318,866	16,899,089	14,318,866	2,580
		7,491,079	3,967,979	7,491,079	3,967,979	3,523
		12,979,536	6,806,360	14,811,821	8,302,660	6,509
				979,551	910,241	69
				487,442	323,286	164
				1,250,000	1,000,000	250
		4,750		1,875,000 4,167,013	1,500,000 3,683,812	375 483
		4,730		1,215,182	510,368	704
				17,597	0	17
				13,065,916	11,170,794	1,895
				3,427,538	1,133,350	2,294
				193,719	138,103	55
				18,406,156	0	18,406
				2,896,724	1,578,201	1,318
				6,217,892	2,281,525	3,936
				848,142	644,375	203
				164,439 17,407,138	139,177 3,592,412	25 13,814
				922,264	428,781	493
				7,169,100	3,540,644	3,628
				616,175	304,160	312
				6,596,651	3,548,727	3,047
				1,702,322	211,101	1,491
				5,568,869	4,259,191	1,309,
				1,450,000	944,931	505,
				451,857	169,101	282,

	GENE	RAL	CAS	Н	CONSTRU	ICTION
AGENCY/PROGRAM	BUDGET	ACTUAL	BUDGET	ACTUAL	BUDGET	ACTUAL
Administrative Services - continued						
962 Education Facility - LB309			39,108	3,712		
969 ETV-Allocation			42,630	25,704		
972 State Patrol - LB309			158,400	50,693		
973 Crime Commission - LB 309			3,750,188	2,193,921		
980 HHS Utility Improvements-st wide						
981 NRC-Central Heating Plant 982 State Capitol Elevators					1,892,479	131,637
302 State Capitor Elevators	17,204,857	11,876,494	79,898,595	28,147,385	16,234,893	11,800,902
•		, ,				
Aeronautics, Department of			0.440.077	0.400.500		
026 Development and Enforcement 301 Public Airports			3,118,277 25,615,991	2,162,598 22,533,742		
596 State Owned Aircraft			701,261	333,736		
			29,435,529	25,030,076		_
•						
Agriculture, Department of	2 404 620	2,033,324	246.006	305,624		
027 Departmental Administration056 Weights and Measures	2,104,620 711,891	2,033,324 689,934	316,996 959,075	832,891		
057 Bureau of Dairies and Foods	717,476	688,300	1,003,780	927,662		
061 Agricultural Laboratories	558,437	541,869	1,003,895	962,511		
063 Bureau of Animal Industry	2,118,028	2,042,541	1,027,104	996,630		
333 Bureau of Plant Industry	110,245	105,925	2,671,597	2,600,170		
382 Potato Development	•	,	87,715	85,011		
387 Poultry Development			225,485	148,588		
564 Agricultural Development						
	6,320,697	6,101,893	7,295,647	6,859,087		-
Agriculture, State Board of						
694 Fair Support & Improvement	<u></u>		3,450,499	3,450,499	<u>-</u> _	-
Arta Ossara'i Naharada		_		_		
Arts Council, Nebraska 326 Promotion/Development of Arts	543,908	514,626	10,000			
327 Aid to the Arts	838,069	775,704	10,000			
329 NE Arts and Humanities			1,425,000	325,500		
	1,381,977	1,290,330	1,435,000	325,500		-
Attornov Conoral						
Attorney General 011 Salary - Attorney General	129,913	123,375				
270 Administration	526,493	509,848				
271 Civil Bureau	1,118,128	854,319				
272 Criminal Bureau	2,872,273	2,124,161	301,883	165,576		
273 Legal Services Bureau	1,073,450	832,001				
274 Public Protection Bureau	1,553,696	1,044,569	773,387	396,151		
290 State Settlement Funds			350,297	334,935		
496 Interstate Water Litigation	2,046,239	969,909	400.004			
575 Byrne Grants	0.220.400	6 450 400	106,064	900 000	·	
	9,320,192	6,458,182	1,531,631	896,662		-

FEDER	RAL	REVOL	VING	TOTAL		UNDER (OVER)
BUDGET	ACTUAL	BUDGET	ACTUAL	BUDGET	ACTUAL	BUDGET
				39,108	3,712	35,396
				42,630	25,704	16,926
				158,400	50,693	107,707
				3,750,188	2,193,921	1,556,267
		1,241,522	136,300	1,241,522	136,300	1,105,222
		201,051	112,106	201,051	112,106	88,945
				1,892,479	131,637	1,760,842
2,909,313	2,813,221	218,782,359	172,798,494	335,030,017	227,436,496	107,593,521
				3,118,277	2,162,598	955,679
				25,615,991	22,533,742	3,082,249
				701,261	333,736	367,525
-	-	-	-	29,435,529	25,030,076	4,405,453
1,070,529	796,800	554,693	496,466	4,046,838	3,632,214	414,624
				1,670,966	1,522,825	148,141
72,947	66,428			1,794,203	1,682,390	111,813
696,956	534,698			2,259,288	2,039,078	220,210
736,086 2,454,254	568,632 838,940			3,881,218 5,236,096	3,607,803 3,545,035	273,415 1,691,061
2,404,204	030,940			5,236,096 87,715	85,011	2,704
				225,485	148,588	76,897
219,557	163,604			219,557	163,604	55,953
5,250,329	2,969,102	554,693	496,466	19,421,366	16,426,548	2,994,818
	-	-	- -	3,450,499	3,450,499	
260,241	223,375			814,149	738,001	76,148
700,829	652,251			1,538,898	1,427,955	110,943
				1,425,000	325,500	1,099,500
961,070	875,626	-	-	3,778,047	2,491,456	1,286,591
				129,913	123,375	6,538
		422.000	202.040	526,493	509,848	16,645
1,579,045	1,153,579	433,000	393,049	1,551,128 4,753,201	1,247,368 3,443,316	303,760 1,309,885
1,079,040	1,100,079	82,907	54,281	1,156,357	886,282	270,075
		685,124	600,901	3,012,207	2,041,621	970,586
		,	,	350,297	334,935	15,362
				2,046,239	969,909	1,076,330
257,407	224,273			363,471	224,273	139,198
1,836,452	1,377,852	1,201,031	1,048,231	13,889,306	9,780,927	4,108,379

	GENERAL		CASH		CONSTRUCTION	
AGENCY/PROGRAM	BUDGET	ACTUAL	BUDGET	ACTUAL	BUDGET	ACTUAL
Audion of Dublic Assessed						
Auditor of Public Accounts 010 Salary - Auditor	117,694	111,862				
506 State Agcy & County Post Audits	2,124,813	2,098,053				
525 Cooperative Audits	, ,	,,	1,318,082	1,226,953		
	2,242,507	2,209,915	1,318,082	1,226,953		
Banking and Finance, Department of 065 Enforce Stndrds - Financial Instit			5,573,151	4,578,448		
066 Enforce Standards - Securities			1,691,583	1,430,535		
			7,264,734	6,008,983	-	
•						
Barber Examiners, Board of			450 745	400.044		
080 Enforce Standards - Barbering	- -		153,715	123,911		
Blind and Visually Impaired, Commission						
for the						
357 Operations	1,014,214	1,005,067	109,707	80,900		
Brand Committee, Nebraska						
075 Nebraska Brand Committee	-		4,344,520	4,020,691		
Dans Davidson and Hilliantian and						
Corn Development, Utilization and Marketing Board, Nebraska						
384 Corn Development Board	-	-	4,990,163	3,736,332		
•		,		-		
Correctional Services, Department of	4.050.400	4 450 400				
260 Secure Youth Facility300 Tecumseh Correctional Ctr	4,652,102 24,637,368	4,453,406 23,755,995	509	509		
367 Community Based Services	24,037,300	23,733,993	312,873	262,994		
368 CCC - Lincoln	3,665,189	3,490,330	312,073	202,334		
369 CCC - Omaha	2,037,361	1,954,332				
370 Central Office	53,010,615	50,492,788	2,031,589	1,359,725		
372 State Penitentiary	29,165,089	28,147,601				
373 Center for Women - York	8,001,673	7,673,423				
375 Diagnostic and Eval. Center	8,490,896	8,175,596				
376 Lincoln Correctional Center	14,841,071	14,249,545				
377 Omaha Correctional Center	11,075,310	10,639,384				
386 McCook Work Camp	4,583,225	4,381,176				
389 Adult Parole	3,620,530	3,461,713				
390 Federal Surplus Property						
495 Central Warehouse563 Correctional Industries						
575 Byrne Grants			10,417	7,417		
725 Building Depreciation	102,047	73,148	10,717	7,717		
913 Security System Upgrade	1,507,450	612,280				
916 NCW-York Facilities	20,279	4,577				
920 CSI Building Additions	· 	<u> </u>				

FEDER	AL	REVOL\	/ING	TOTAL		UNDER (OVER)
BUDGET	ACTUAL	BUDGET	ACTUAL	BUDGET	ACTUAL	BUDGET
				117,694	111,862	5,832
				2,124,813 1,318,082	2,098,053 1,226,953	26,760 91,129
-	-	-	-	3,560,589	3,436,868	123,721
				5,573,151 1,691,583	4,578,448 1,430,535	994,703 261,048
-	-	-	-	7,264,734	6,008,983	1,255,751
				152 715	122 011	20.904
	<u> </u>	<u> </u>	<u> </u>	153,715	123,911	29,804
4,169,819	3,463,460	<u>-</u> _	<u>-</u>	5,293,740	4,549,427	744,313
-	<u>-</u>	-	<u>-</u> _	4,344,520	4,020,691	323,829
260,581		<u>-</u> _	-	5,250,744	3,736,332	1,514,412
79,053	42,082			4,731,155	4,495,488	235,667
7 3,000	42,002			24,637,877	23,756,504	881,373
				312,873 3,665,189 2,037,361	262,994 3,490,330 1,954,332	49,879 174,859 83,029
838,533	639,345			55,880,737 29,165,089	52,491,858 28,147,601	3,388,879 1,017,488
762,000	637,935			8,001,673 9,252,896	7,673,423 8,813,531	328,250 439,365
81,000	63,833			14,841,071 11,156,310 4,583,225	14,249,545 10,703,217 4,381,176	591,526 453,093 202,049
		867,920	730,433	3,620,530 867,920	3,461,713 730,433	158,817 137,487
		3,000,000 14,751,713	2,259,143 11,645,619	3,000,000 14,751,713	2,259,143 11,645,619	740,857 3,106,094
31,239	22,252			41,656 102,047 1,507,450	29,669 73,148 612,280	11,987 28,899 895,170
		1,673,156	545,543	20,279 1,673,156	4,577 545,543	15,702 1,127,613
1,791,825	1,405,447	20,292,789	15,180,738	193,850,207	179,782,124	14,068,083

	GENE	RAL	CAS	Н	CONSTRUCTION	
AGENCY/PROGRAM	BUDGET	ACTUAL	BUDGET	ACTUAL	BUDGET	ACTUAL
Criminal Justice, Commission on						
Law Enforcement and						
150 Juvenile Services Act	755,407	659,669				
155 County Juvenile Services Aid	1,620,515	1,420,773				
198 Central Administration	612,166	473,544	39,175	34,791		
199 Law Enforcement Training Center	2,179,276	2,017,737	831,440	593,825		
201 Victim/Witness Assistance	61,932	56,380	404.000	00.005		
202 Crime Reparations	32,818	25,713	194,000	68,885		
203 Jail Standards Board204 Office of Violence Prevention	322,297 291,613	291,401 91,571	649,601	197,378		
210 State Agency Byrne Funds	291,013	91,371	70,971	197,370		
215 Criminal Justice Info System	164,194	108,683	70,371			
220 Comm Corrections Council	1,529,634	1,089,081	468,600	334,808		
575 Byrne Grants	,,	,,	55,511	19,100		
· -	7,569,852	6,234,552	2,309,298	1,248,787	-	
- -						
Dairy Industry Development Board, Nebrasi 114 Dairy Industry Board	ка -	_	1,400,969	1,258,571	_	
- Baily madding Board			1,400,303	1,200,071		
Deaf/Hard of Hearing, Commission for the						
578 Hearing Impaired	1,061,106	810,889	33,622	25,572		
Dry Bean Commission						
137 Dry Bean Commission	-	-	388,067	309,427	-	
•	·					
Economic Development, Department of						
134 Rural Development Commission	1,011,314	782,986		.=		
600 Administration	1,185,614	1,092,404	276,423	173,028		
601 Community & Rural Development603 Industry Recruitment	362,365 10,300,115	344,553 3,764,517	17,755,941 14,468,995	6,223,342		
618 Tourism Promotion	375,000	125,000	4,526,523	2,576,463 4,068,963		
655 Local Civic/Convention Finance	375,000	125,000	4,526,523 691,761	4,066,963 14,094		
- Local Giving Convention 1 marice	13,234,408	6,109,460	37,719,643	13,055,890		
-	10,201,100	0,100,100	07,710,010	10,000,000		
Education, State Department of						
025 Commissioner's Office	6,772,044	6,539,947	774,336	384,490		
158 Education Aid	1,022,406,792	1,005,910,727	4,318,802	1,923,136		
161 Education Innovation	4 407 0 47	4 0 4 0 0 4 7	10,545,784	6,926,136		
351 Vocational Rehabilitation	4,497,347	4,316,217	482,671	209,130		
352 Disability Determinations401 School for the Deaf	2,545,653	1,866,417	2,965	852		
402 School for Visually Handicapped	1,880,402	1,868,106	2,903	032		
403 Assessment/Report Card	4,213,486	2,717,560				
440 Human Resources	.,,	_,,000				
441 Curriculum/Instruction	259,606	227,495	55,140	13,036		
442 Diversity Pop:equity-Instrc	71,529	40,401	53,797	23,247		
444 Early Childhood Care & Educ.	68,571	52,243	389,888	184,203		
445 Planning / Eval / Data Systems	192,064	105,975	15,702	14,096		
446 Adult Program Services	118,954	71,211	212,835	162,296		
447 School Improvement/Accreditation	58,878	40,937	10,000	40.000		
448 Diversity Pop. Special Education	33,692	30,465	16,000	13,880		
449 Communications/Info Services	306,325	262,444				
450 Select Dept Wide Costs451 Finance & Organizational Services	306,325 75,084	33,939				
614 Professional Practices Comm	70,004	55,555	128,485	119,931		
-	1,043,500,427	1,024,084,084	17,006,405	9,974,433	-	
-			,,	. ,		

FEDER	RAL	REVOL	VING	TOTAL	L	UNDER (OVER)
BUDGET	ACTUAL	BUDGET	ACTUAL	BUDGET	ACTUAL	BUDGET
				755,407	659,669	95,738
				1,620,515	1,420,773	199,742
7,560,795	7,517,335			8,212,136	8,025,670	186,466
121,562	77,356			3,132,278	2,688,918	443,360
2,822,363	2,390,568			2,884,295	2,446,948	437,347
128,400	18,429			355,218	113,027	242,191
				322,297	291,401	30,896
				941,214	288,949	652,265
279,410				350,381	0	350,381
1,681,756	1,025,227			1,845,950	1,133,910	712,040
				1,998,234	1,423,889	574,345
172,653	39,253		,	228,164	58,353	169,811
12,766,939	11,068,168	-	-	22,646,089	18,551,507	4,094,582
_	_			1,400,969	1,258,571	142,398
	<u> </u>			1,400,909	1,230,371	142,390
-	-	-	<u>-</u>	1,094,728	836,461	258,267
	-			388,067	309,427	78,640
100 110	440.000			1,011,314	782,986	228,328
160,413	110,623			1,622,450	1,376,055	246,395
39,421,134	29,060,992			57,539,440	35,628,887	21,910,553
1,593,871	617,496			26,362,981	6,958,476	19,404,505
959,815				5,861,338 691,761	4,193,963 14,094	1,667,375 677,667
42,135,233	29,789,111	-	-	93,089,284	48,954,461	44,134,823
40 407 450	7.040.000			47.070.500	44.004.700	0.000.040
10,127,156	7,940,283			17,673,536	14,864,720	2,808,816
473,507,633	376,207,897			1,500,233,227	1,384,041,760	116,191,467
21,050,757	19,788,017			10,545,784 26,030,775	6,926,136 24,313,364	3,619,648 1,717,411
12,035,882	10,155,764			12,035,882	10,155,764	1,880,118
12,033,002	10,133,704			2,548,618	1,867,269	681,349
				1,880,402	1,868,106	12,296
34,972	20,538			4,248,458	2,738,098	1,510,360
79,021	56,288			79,021	56,288	22,733
1,042,646	921,552	6,392	1,250	1,363,784	1,163,333	200,451
284,295	248,600	-,	,	409,621	312,248	97,373
1,972,488	1,030,544			2,430,947	1,266,990	1,163,957
137,622	129,049	208,573	152,986	553,961	402,106	151,855
200,000	112,612			531,789	346,119	185,670
				68,878	40,937	27,941
2,042,817	1,667,399			2,092,509	1,711,744	380,765
7,537,238	6,052,068			7,537,238	6,052,068	1,485,170
627,673	459,080			933,998	721,524	212,474
81,070	74,687	9,508	6,791	165,662 128,485	115,417 119,931	50,245 8,554
				0, .00	5,551	5,501

	GENEI	RAL	CAS	iH	CONSTRU	JCTION
AGENCY/PROGRAM	BUDGET	ACTUAL	BUDGET	ACTUAL	BUDGET	ACTUAL
Educational Lands and Funds, Board of						
529 Land Surveys554 Dispute Survey Settlements	406,092	303,451	22,240 20,483	14,143 65		
582 School Land Trust			11,511,500	11,300,092		
-	406,092	303,451	11,554,223	11,314,300	-	-
Educational Telecommunications Commission, Nebraska						
533 Network Operations	9,357,981	9,094,636	274,706	274,706		
566 Public Radio	471,209	461,778	19,549	19,549		
910 Transition from Satellite 922 Final DTV Conversion	225,000	225,000	139,182	8,558	286,294	286,294
926 KLNE-LEX Tower Replacement	155,227	155,227	405,138	405,138	200,254	200,204
-	10,230,809	9,936,641	838,575	707,951	286,294	286,294
Electrical Board, Nebraska						
197 Public Protection			1,605,796	1,434,732		-
Energy Agency						
106 Energy Office Administration			1,650,161	454,749		
Engineers and Architects, Board of Examiners for Professional						
082 Enforce Stnds / Engrs & Archtcs	<u> </u>	<u> </u>	713,763	578,488	<u> </u>	-
Environmental Quality, Department of						
513 Administration	3,808,328	780,792	2,222,224	101,662		
523 Wastewater Loan Fund528 Drinking Water Loan Fund			1,200,000 2,250,000	643,223		
586 Water Quality	3,976,709	3,891,982	19,056,060	14,485,245		
587 Waste Management	956,353	440,263	6,970,447	6,710,059		
588 Air Quality	409,663	337,991	2,967,576	2,626,398		
-	9,151,053	5,451,028	34,666,307	24,566,587	<u> </u>	-
Equal Opportunity Commission 059 Enforce Stnds - Equal Employmnt	1,420,064	1,109,476				
Ethanol Board, Nebraska						
516 Nebraska Ethanol Board	<u>-</u> _	<u> </u>	564,185	465,213	<u> </u>	-
Fire Marshal, State						
225 General Operations	3,069,578	2,921,499	854,207	483,506		
226 Pipeline Safety			355,827	268,631		
227 Underground Storage Tanks229 Cigarette Ignition Testing			460,256 55,175	189,391 28,943		
340 Training Division	1,059,994	773,383	21,567	26,943 3,982		
415 Emergency Responders Act	21,820					
845 Public Safety Comm. System	755,233	207,940	79,981	3,471		
-	4,906,625	3,902,822	1,827,013	977,924	<u> </u>	-

FEDERAL		REVOLVING		TOTAL	TOTAL		
BUDGET	ACTUAL	BUDGET	ACTUAL	BUDGET	ACTUAL	BUDGET	
				428,332	317,594	110,738	
				20,483 11,511,500	65 11,300,092	20,418 211,408	
				11,960,315	11,617,751	342,564	
	.,	·		. 1,000,010	,,	0.2,00	
				9,632,687	9,369,342	263,34	
				490,758	481,327	9,43	
132,283				225,000 557,759	225,000 294,852	262,90 ⁷	
.02,200				560,365	560,365	(
144,145		<u> </u>	-	11,499,823	10,930,886	568,93	
_	-	-	-	1,605,796	1,434,732	171,064	
	•				· · · · · ·		
50,307,895	36,778,763			51,958,056	37,233,512	14,724,54	
	<u>-</u>	<u> </u>		713,763	578,488	135,27	
6,308,418 7,472,604	3,680,521 2,327,345			12,338,970 8,672,604	4,562,975 2,970,568	7,775,999 5,702,03	
19,921,615	6,781,328			22,171,615	6,781,328	15,390,28	
9,099,842	8,640,016			32,132,611	27,017,243	5,115,36	
2,109,648	1,840,213			10,036,448	8,990,535	1,045,913	
1,674,664	1,609,191			5,051,903	4,573,580	478,323	
46,586,791	24,878,614	<u>-</u> .	<u>-</u> .	90,404,151	54,896,229	35,507,92	
693,347	604,448	_	_	2,113,411	1,713,924	399,48	
000,011	001,110			2,110,111	1,710,021	000,10	
	<u>-</u>	<u> </u>	<u> </u>	564,185	465,213	98,97	
5,088				3,928,873	3,405,005	523,86	
119,359	108,814			475,186	377,445	97,74	
825,786	457,548			1,286,042	646,939	639,10	
				55,175	28,943		
79,309	74,917			1,160,870	852,282	308,58	
				21,820 835,214	0 211,411	21,82 623,80	
				000,217	411,711	020,00	

	GENERAL		CAS	н	CONSTRUCTION	
AGENCY/PROGRAM	BUDGET	ACTUAL	BUDGET	ACTUAL	BUDGET	ACTUAL
Control Comp. Burdow Board, Otata						
oster Care Review Board, State 116 Foster Care Review Board	1,472,064	1,431,078	7,093	1,535		
ame and Parks Commission						
162 Environmental Trust			40,800,395	16,140,386		
330 Habitat Development			5,308,214	4,843,374		
336 Wildlife Conservation	1,393,645	1,261,775	22,048,283	18,312,133		
337 Administration	828,717	788,213	4,352,262	3,687,638		
338 Niobrara Scenic River	42,011	42,011	4,853	2,181		
549 Parks - Admin & Operation	6,526,097	6,504,936	18,537,167	14,270,574		
550 Special Federal Aid Programs	193,052	149,683	213,142	151,770		
617 Engineering & Area Maintenance	2,531,006	2,094,991	883,246	351,730		
628 Credit Card Discount Sales	2,001,000	2,00 .,00 .	515,205	419,568		
846 Public Safety Comm. System	37,384	37,384	93,957	93,957		
900 State Park Facilities Improvement	07,001	07,001	649,067	242,182		
901 State Parks Maintenance			1,024,528	322,322		
902 Trail Development Assistance			1,024,320	322,322		
919 Aid - Political Sub Divisions 69/77						
	n#		1 000 256	22.076		
924 Wildlife Land Acquisition/Improveme	TIL.		1,889,356	33,076		
955 Youth Outdoor Skill Training			1,000,000	400.074		
960 Park and Recreation Land Acquis			220,203	138,371		
966 State Recreational Trails						
967 State Park Improvements			2,513,381	259,412		
968 State Historical Areas			30,528			
969 State Recreation Areas	75,850	29,600	1,581,828	178,732		
971 Special Use Areas			1,134,026	55,835		
972 Administration Facilities			423,717	32,973		
973 Fish Production			1,891,914	466,491		
975 Emergency Repairs - Parks			195,936	69,950		
976 Emer Repairs - Other facilities			172,449	21,479		
977 Nongame / Endangered Species			373,564			
979 Cowboy Trail Emerg Repair			180,304	2,990		
981 Aquatic Habitat Improvement			10,405,453	1,937,495		
_	11,627,762	10,908,593	116,442,978	62,034,619		
Seologists, Board of						
159 Operations	<u> </u>	<u> </u>	43,860	31,119	-	
Governor						
002 Salary - Governor	142,849	131,237				
018 Policy Research Office	694,451	584,426				
021 Office of the Governor	1,100,468	968,501				
	1,937,768	1,684,164				
-	1,007,700	1,001,101		·	a)	
Grain Sorghum Development, Utilization and Marketing Board						
406 Grain Sorghum Development			293,576	144,883		
 Health and Human Services, Dept of						
030 Tobacco Prevention and Care			3,229,551	2,079,984		
032 Medicaid Rx Act Admin	1,447,037	424,647	0,220,001	2,010,004		
033 Department Central Office	1,7-71,001	727,077	4,691,350			
038 Behavioral Health Aid	78,991,630	71,357,709	15,579,208	14,002,699		
175 Medical Student Assistance	709,204	592,158	1,490,671	1,063,895		
176 Nursing Incentives	103,204	J32, IJU	20,000	10,000		
178 Professional Licensure	68,079	63,164	5,255,238	4,695,068		
179 Public Health	1,229,064	899,082	721,708			
I O I UDIIC HEAILH		033,002	38,858	554,936		
250 Juvanila Sarvicase			30.030			
250 Juvenile Servicees 261 General Operations	700,674 41 219 425	38 841 344		3 551 470		
250 Juvenile Servicees261 General Operations262 Public Health Administration	41,219,425 3,618,039	38,841,244 3,496,810	3,750,000 12,599,824	3,551,470 12,231,050		

FEDER	RAL	REVOL	.VING	TOTAL		UNDER (OVER)
BUDGET	ACTUAL	BUDGET	ACTUAL	BUDGET	ACTUAL	BUDGET
422,522	301,354			1,901,679	1,733,967	167,712
				40,800,395	16,140,386	24,660,009
4,050,484	3,505,866			9,358,698	8,349,240	1,009,458
3,844,454	3,184,998			27,286,382	22,758,906	4,527,476
54,695	15			5,235,674	4,475,866	759,808
192,431	139,412			239,295	183,604	55,691
166,000	325			25,229,264	20,775,835	4,453,429
50,000	4,984			456,194 3,414,252	306,437 2,446,721	149,757 967,531
				515,205	419,568	95,637
				131,341	131,341	95,057
1,075,391	133,716			1,724,458	375,898	1,348,560
.,0.0,00.	,			1,024,528	322,322	702,206
3,166,378	1,420,229			3,166,378	1,420,229	1,746,149
406,510	311,273			406,510	311,273	95,237
383,145	20,410			2,272,501	53,486	2,219,015
380,000				1,380,000	0	1,380,000
140,000	137,500			360,203	275,871	84,332
672,259				672,259	0	672,259
387,064				2,900,445	259,412	2,641,033
				30,528	0	30,528
89,586	18,652			1,747,264	226,984	1,520,280
225,231	45,147			1,359,257 423,717	100,982	1,258,275
805,322	760,221			2,697,236	32,973 1,226,712	390,744 1,470,524
193,532	700,221			389,468	69,950	319,518
10,677				183,126	21,479	161,647
. 0,0				373,564	0	373,564
2,278,144	1,203,434			2,458,448	1,206,424	1,252,024
327,500	78,032			10,732,953	2,015,527	8,717,426
18,898,803	10,964,214	-	-	146,969,543	83,907,426	63,062,117
	<u>-</u>		<u> </u>	43,860	31,119	12,741
				142,849	131,237	11,612
				694,451	584,426	110,025
				1,100,468	968,501	131,967
-	-	-	-	1,937,768	1,684,164	253,604
					_	
			<u> </u>	293,576	144,883	148,693
9,000				3,238,551	2,079,984	1,158,567
1,360,918	505,476			2,807,955	930,123	1,877,832
16,182,576				20,873,926	0	20,873,926
11,274,023	9,609,638			105,844,861	94,970,046	10,874,815
				2,199,875	1,656,053	543,822
				20,000	10,000	10,000
40,000,444	40 404 400			5,323,317	4,758,232	565,085
18,966,114	16,424,468			20,916,886	17,878,486	3,038,400
6,553 87 742 272	80 843 354			746,085	123 235 068	746,085
87,742,272 16,729,082	80,843,254 13,820,014			132,711,697 32,946,945	123,235,968 29,547,874	9,475,729 3,399,071
10,129,002	13,020,014			32,940,945	29,547,874	3,399,07

		GENE	RAL	CAS	H	CONSTRU	ICTION
	AGENCY/PROGRAM	BUDGET	ACTUAL	BUDGET	ACTUAL	BUDGET	ACTUAL
	nd Human Services, Dept of Contin						
	Medicaid & LTC Administration	6,316,504	5,942,431	722,643	614,972		
	Children & Family Svs Adm	483,539	450,347				
	Protection & Safety	19,862,105	18,928,085				
	Economic & Family Support	22,592,721	21,580,057	125,000	79,923		
	Dev Disabilities Service Coordinat	4,941,336	4,526,719				
	Behavioral Health Administration	2,822,775	2,305,034	75,000	71,892		
	Dev Disabilities Administration	1,445,903	1,440,406				
	Office of Juvenile Services	401,084	380,000	0.005.700	0.005.700		
	Childrens Heatlh Insurance	9,611,716	7,022,437	9,085,700	8,835,700		
	Juvenile Community-Based	11,949,787	10,446,644	0.477.050	4 770 540		
	Public Assistance	291,593,755	254,346,224	8,177,858	4,772,516		
	Medical Assistance	640,723,012	569,363,532	39,231,199	30,641,960		
	Child Abuse Prevention	2.000		400,000	200,000		
	Children's Commission	3,000	4 700 050	4 000 000	044 444		
	Regional Center - Hastings	1,880,277	1,720,250	1,026,000	814,444		
	Regional Center - Lincoln Iuvenile Parole Services	30,537,397	28,688,374	2,583,814	2,334,078		
		538,009	278,274	40.000			
	Mental Health /RTC - Geneva	367,900	6 074 464	19,063	00.560		
	/RTC - Geneva /RTC - Kearney	7,334,358	6,971,464 9,223,662	105,590	90,569		
	•	10,382,370		977,493	961,998		
	CBRS-Eval And Screening	176,157	157,812	2711 402	1.564.830		
	Beatrice State Develop. Center Dev Disabilities Aid	28,465,005 105,613,732	28,158,136	2,711,482	, ,		
	Public Health Aid	, ,	95,264,760	6,312,000 8,870,279	6,312,000		
		3,806,884	3,752,801		7,542,764		
	/ets Home System Admin Health Aid	2,180,960	462,022	856,379	0.704.020		
	Grand Island Veterans Home	5,591,523	3,962,050	11,994,519 5,233,661	8,781,239		
	Norfolk Veterans Home	11,148,621	10,047,121		4,493,375		
	Scottsbluff Veterans Home	5,797,215 4,072,012	5,324,374	3,414,719 1,778,670	3,129,235 1,599,918		
	Eastern NE Veterans Home	3,653,365	3,638,918 3,356,490	3,122,358	3,020,766		
	Aging Care Management	2,206,709	2,060,738	0,122,000	0,020,700		
	Aging Comm-based Services Aid	7,502,743	5,859,913				
		7,002,710	0,000,010	005.455	450.040		
	Stem Cell Research			695,155	452,310		
	Cancer Research			5,042,611	2,567,643		
	BioMedical Research	45 400 474	44.007.500	14,000,000	14,000,000		
	Norfolk Sex Offender Treatment	15,489,171	14,267,560	54,083	53,984	4 000 000	404 700
	Bridges Program Relocation	00.447	0.000			1,000,000	131,720
	NRC Fire/Life Safety-ADA	36,417	9,600			4.070	
	HHS-R Bldg West Wing Renov GI Vets Program Statement	144,750	144,750			1,078	
920	or vets Program Statement	1,387,655,964	1,235,755,799	173,991,684	141,125,218	1,001,078	131,720
	•	1,001,000,001	1,200,100,100	110,001,001	111,120,210	1,001,010	101,720
Historica	al Society, Nebraska State						
043 E	Departmental Administration	1,835,077	1,609,059	559,148	355,799		
258 L	ibrary/Archives	972,229	910,412	84,165	71,863		
541 N	Museum Operation	258,316	247,569	145,686	73,295		
542 E	Branch Museums	778,658	626,117				
543 A	Archeology	39,861	26,079	661,278	432,299		
552 F	Historical Preservation	336,250	283,219	10,000	10,000		
632 F	Hall of Fame Commission	1,000	86				
647 S	Skeletal Remains Protection Act	25,721	11,938				
653 F	Ford Conservation Center	145,457	141,514	525,647	322,544		
	•	4,392,569	3,855,993	1,985,924	1,265,800	-	-
Indian A	ffairs, Commission on						
	ndian Affairs	216,799	158,428	153,603	9,595	_	_
JU4 II	indian Andiis	210,133	130,420	100,000	3,030		

FEDE	RAL	REVO	LVING	TOTA	L	UNDER (OVER)
BUDGET	ACTUAL	BUDGET	ACTUAL	BUDGET	ACTUAL	BUDGET
11,601,180	10,468,129			18,640,327	17,025,532	1,614,795
				483,539	450,347	33,192
24,464,087	23,667,731			44,326,192	42,595,816	1,730,376
43,130,936	41,958,463			65,848,657	63,618,443	2,230,214
6,219,945	6,068,248			11,161,281	10,594,967	566,314
1,454,338	1,404,644			4,352,113	3,781,570	570,543
1,060,688	939,857			2,506,591	2,380,263	126,328
				401,084	380,000	21,084
44,332,684	38,080,914			63,030,100	53,939,051	9,091,049
140,830	76,589			12,090,617	10,523,233	1,567,384
167,688,200	152,567,654			467,459,813	411,686,394	55,773,419
1,113,576,766	934,549,236			1,793,530,977	1,534,554,728	258,976,249
				400,000	200,000	200,000
5.040.000	F 00F 000			3,000	7,000,550	500 704
5,618,000	5,395,862			8,524,277	7,930,556	593,721
3,908,901	3,683,043			37,030,112	34,705,495	2,324,617
E4.400				538,009	278,274	259,735
54,193	145 261			441,156 7,595,980	7 207 204	441,156
156,032 416,861	145,361 403,413			7,595,960 11,776,724	7,207,394 10,589,073	388,586 1,187,651
528,470	473,415			704,627	631.227	73,400
22,845,862	473,415 17,117,594			54,022,349	46,840,560	7,181,789
22,043,002	17,117,594			111,925,732	101,576,760	10,348,972
				12,677,163	11,295,565	1,381,598
351,368				3,388,707	462,022	2,926,685
60,529,904	58,272,483			78,115,946	71,015,772	7,100,174
6,625,186	6,300,761			23,007,468	20,841,257	2,166,211
4,216,611	3,955,032			13,428,545	12,408,641	1,019,904
1,619,422	1,532,189			7,470,104	6,771,025	699,079
3,480,256	3,308,876			10,255,979	9,686,132	569,847
				2,206,709	2,060,738	145,971
10,922,585	9,132,249			18,425,328	14,992,162	3,433,166
				695,155	452,310	242,845
				5,042,611	2,567,643	2,474,968
				14,000,000	14,000,000	0
				15,543,254	14,321,544	1,221,710
				1,000,000	131,720	868,280
				36,417	9,600	26,817
				1,078	0	1,078
				144,750	144,750	0
1,687,213,843	1,440,704,593	-		3,249,862,569	2,817,717,330	432,142,239
				0.004.005	4.004.050	400.007
0.000	0.070			2,394,225	1,964,858	429,367
9,800	2,873			1,066,194	985,148	81,046
				404,002 778,658	320,864	83,138
				778,658 701,139	626,117 458,378	152,541 242,761
1,088,440	685,501				458,378 978,720	455,970
1,000,440	000,001			1,434,690 1,000	976,720	455,970 914
				25,721	11,938	13,783
13,303	13,303			684,407	477,361	207,046
1,111,543	701,677	-		7,490,036	5,823,470	1,666,566
1,111,040	101,011			7,100,000	0,020,470	1,000,000
85,400	33,502	-	-	455,802	201,525	254,277
,	,			,	,	

_	GENE	RAL	CASH		CONSTRUCTION	
AGENCY/PROGRAM	BUDGET	ACTUAL	BUDGET	ACTUAL	BUDGET	ACTUAL
ndustrial Relations, Commission of	100.011	70.040				
490 Commissioner Expenses531 Administration	123,911 251,298	76,648 211,014				
331 Administration	375,209	287,662	-	-		
-		,				
nsurance, Department of 068 Medical Professional Liability			207,765	171 776		
069 Enforce Standards - Insurance			10,992,040	171,776 8,292,901		
556 Liquidation of Insurance Comp			9,500	9		
2.quidanon or mourames comp	-	-	11,209,305	8,464,686	-	
-						
nvestment Council, Nebraska 610 Investment Administration	-	-	2,599,107	2,348,663	-	
· -						
Labor, Department of			2 204 005	2 222 222		
031 Division of Employment194 Protection of People & Property	722,453	367,514	3,391,095 1,514,363	2,820,969 1,312,931		
194 Protection of People & Property	722,453	367,514	4,905,458	4,133,900		
·	,		,,,,,,,,,,	.,,		
and Surveyors, State Board of Examiners for						
083 Enforce Stndrds - Land Surveyor	_	_	30,084	17,369	_	
			00,004	17,000		
andscape Architects, State Board of						
597 Board of Landscape Architects			32,085	21,359	-	
egislative Council						
001 Salaries - Legislature	632,982	630,098				
122 Legislative Servicrs	9,437,626	8,341,709	130,108	7,241		
123 Clerk of Legislature	4,153,412	3,269,094	62,069	50,115		
126 Legislative Research	930,940	514,506				
127 Revisor of Statutes	1,604,368	1,229,848				
129 Legislative Audit501 Committee on Intrgvtmntl Coop	509,387 519,323	299,900 399,805				
504 Office of Public Counsel	1,126,033	952,920				
638 Fiscal and Program Analysis	1,561,250	1,479,381				
	20,475,321	17,117,261	192,177	57,356	-	
ibrary Commission, Nebraska						
252 Library Operations	2,364,833	2,192,381	1,063,174	607,150		
302 Library Development	1,113,631	1,044,784	·			
- -	3,478,464	3,237,165	1,063,174	607,150	-	<u> </u>
ieutenant Governor						
008 Salary - Lieutenant Governor	108,716	100,348				
124 Office - Lieutenant Governor	42,944	30,073				
	151,660	130,421	-	-	-	
iquor Control Commission, Nebraska						
073 Licensing and Regulation	1,235,762	890,537	70,903	16,757		
·						
Mexican-Americans Commission on 537 Mexican-American Commission	219,573	192,100		_	_	
JOI MEVICALI-VILLENCALI COMMINISSION	213,313	192,100		<u>-</u>		

FEDERAL		REVO	LVING	TOTAL	UNDER (OVER)	
BUDGET	ACTUAL	BUDGET	ACTUAL	BUDGET	ACTUAL	BUDGET
				123,911 251,298	76,648 211,014	47,26 40,28
				375,209	287,662	87,54
				207,765	171,776	35,98
9,311,216	2,928,372			20,303,256	11,221,273	9,081,98
				9,500	9	9,49
9,311,216	2,928,372		<u> </u>	20,520,521	11,393,058	9,127,46
_				2,599,107	2,348,663	250,44
		<u> </u>		2,599,107	2,340,003	250,44
66,313,106	41,802,850			69,704,201	44,623,819	25,080,38
687,205	591,632			2,924,021	2,272,077	651,94
67,000,311	42,394,482		<u> </u>	72,628,222	46,895,896	25,732,32
-	-	-	-	30,084	17,369	12,7
					·	
-		<u>-</u>	-	32,085	21,359	10,72
				632,982	630,098	2,88
39,270				9,607,004	8,348,950	1,258,05
				4,215,481 930,940	3,319,209 514,506	896,27 416,43
				1,604,368	1,229,848	374,52
				509,387	299,900	209,48
				519,323	399,805	119,51
				1,126,033	952,920	173,11
00.070				1,561,250	1,479,381	81,86
39,270	<u>-</u>	<u> </u>	 -	20,706,768	17,174,617	3,532,15
2,581,370	2,168,641			6,009,377	4,968,172	1,041,20
611,395	482,068			1,725,026	1,526,852	198,1
3,192,765	2,650,709	-	<u> </u>	7,734,403	6,495,024	1,239,37
						_
				108,716 42,944	100,348 30,073	8,36 12,87
	-	-	<u>-</u>	151,660	130,421	21,23
	<u>-</u>			1,306,665	907,294	399,37
				219,573	192,100	
						27,47

	GENEI	RAL	CAS	Н	CONSTRU	JCTION
AGENCY/PROGRAM	BUDGET	ACTUAL	BUDGET	ACTUAL	BUDGET	ACTUAL
Military, Department of 192 Governor's Emergency Program 544 National and State Guard 545 Emergency Management 548 Tuition Assistance	21,799,371 3,345,866 1,099,119 495,007	2,985,418 2,638,076 917,385 471,070	4,062,603 418,807 508,068	486,951 159,110 409,604		
 905 Joint Operations Center 906 Joint Operations Center (NEMA) 910 Beal Slough Flood Project 925 Federally Funded Projects 					1,212,224 799,707	201,522 429,803
<u>-</u>	26,739,363	7,011,949	4,989,478	1,055,665	2,011,931	631,325
Motor Vehicle Industry Licensing Board, Nebraska						
076 Enforce Stndrds - Automotive Ind			722,068	689,311		-
Motor Vehicles, Department of 070 Enforce Stndrds - Motor Vehicles 090 License Plates 644 Highway Safety			19,126,674 4,882,795 168,538	17,393,561 4,049,566 100,697		
			24,178,007	21,543,824		-
Natural Resources, Department of 303 State Aid - Small Watershed 304 NE Soil & Water Conservation 306 Water Well Decommissioning 307 NEResources Development 309 Nat Res Water Quality 311 Interrelated Water Management 334 Soil and Water Conservation	3,042,626 3,185,448 2,939,319 18,252,570 27,419,963	2,449,850 2,678,684 1,683,471 8,725,827 15,537,832	475,000 50,000 800,235 47,500 1,583,750 16,545,503 19,501,988	191,136 52,895 950,000 633,887 1,827,918		-
Oil and Gas Conservation Commission, Nebraska						
335 Oil and Gas Conservation	<u>-</u> _		821,952	593,522		
Pardons, Board of 320 Parole Board Salaries 358 Board of Parole	504,200 378,558	469,068 304,648				
-	882,758	773,716	<u> </u>	<u> </u>	<u> </u>	-
Postsecondary Education, Coordinating Commission for 297 Math/Science						
640 Postsecondary Education 650 College Access Challenge Grant	1,202,772	1,146,564	16,803	15,921		
690 NEOpportunity Grant Program 691 Comm Scholarship Fund	6,418,156 546,475	6,418,156 536,611	9,000,000	8,273,435		
<u>-</u>	8,167,403	8,101,331	9,016,803	8,289,356	-	-
Power Review Board, Nebraska 072 Power Review Board	<u> </u>	<u> </u>	658,200	466,264	<u> </u>	-
Public Accountancy, Nebraska State Board of						
084 Enforce Stndrds - Public Acctnts	<u> </u>	<u> </u>	484,420	366,664	<u> </u>	-

FEDERAL		REVO	LVING	TOTAL	UNDER (OVER)	
BUDGET	ACTUAL	BUDGET	ACTUAL	BUDGET	ACTUAL	BUDGET
87,033,993	31,754,188			112,895,967	35,226,557	77,669,41
20,412,516	17,696,579			24,177,189	20,493,765	3,683,42
16,666,158	15,981,487			18,273,345	17,308,476	964,86
				495,007	471,070	23,93
29,819,785	6,626,085			29,819,785	6,626,085	23,193,70
				1,212,224	201,522	1,010,70
5,865,772	3,667,309			6,665,479	4,097,112	2,568,36
9,444,061	8,244,761			9,444,061	8,244,761	1,199,30
169,242,285	83,970,409	<u>-</u>	-	202,983,057	92,669,348	110,313,70
	<u> </u>	<u> </u>		722,068	689,311	32,75
1,185,530	467,384			20,312,204	17,860,945	2,451,25
, ,	,			4,882,795	4,049,566	833,22
				168,538	100,697	67,84
1,185,530	467,384			25,363,537	22,011,208	3,352,3
				475,000	191,136	283,8
				3,092,626	2,449,850	642,7
				800,235	52,895	747,3
				3,232,948	2,678,684	554,2
				1,583,750	950,000	633,7
				2,939,319	1,683,471	1,255,8
662,171	609,872			35,460,244	9,969,586	25,490,6
662,171	609,872	<u> </u>		47,584,122	17,975,622	29,608,5
05 220	04 062			047 492	675 204	241,79
95,230	81,862	<u> </u>		917,182	675,384	241,73
				504,200	469,068	35,1
				378,558	304,648	73,9
	<u> </u>	-	-	882,758	773,716	109,0
426,397	421,436			426,397	421,436	4,9
6,023				1,225,598	1,162,485	63,1
2,192,148	909,164			2,192,148	909,164	1,282,9
591,731				16,009,887	14,691,591	1,318,2
337,876	337,876			884,351	874,487	9,8
3,554,175	1,668,476	<u> </u>	 -	20,738,381	18,059,163	2,679,2
				658,200	466,264	191,9

	GENE	RAL	CAS	H	CONSTR	UCTION
AGENCY/PROGRAM	BUDGET	ACTUAL	BUDGET	ACTUAL	BUDGET	ACTUAL
Public Advocacy, Commission on						
425 Operations			1,092,773	1,080,050		
426 Legal Services Aid 429 Civil Legal Services			2,547,000 290,000	2,163,919 290,000		
455 DNA Testing			75,000	1,344		
-100 DIVITEDING			4,004,773	3,535,313		
·		^_	.,	2,222,212		
Public Service Commission	400.040	407.070				
014 Salaries - Public Serv Comm016 Commission Expenses	489,216 66,492	487,070 48,583				
019 Modular Housing Units	00,432	40,505	546,296	347,649		
054 Enforce Stndrds - Public Utilities	2,261,531	1,772,826	0.0,200	0 ,0 .0		
060 Grain Warehouse Survey			36,319	20,415		
064 Telephone Relay System			1,493,319	1,124,979		
071 NE Internet Enchmt Fund			111,960	10,933		
212 NE Competitive Tel Marketplace			17,000	701010		
583 Enhanced Wireless 911 Fund			12,407,817	7,213,137		
686 Universal Service Fund			59,700,201 2,005,998	46,709,926		
790 Natural Gas Regulation792 Major Oil Pipeline Siting	10,225	10,225	541,687	919,147		
, , ,	2,827,464	2,318,704	76,860,597	56,346,186	-	-
Desire Commission State						
Racing Commission, State 074 Enforce Stndrds - Horse Racing		_	1,088,504	726,831	_	_
074 Emorce Strictus - Horse Racing			1,000,304	720,031		
Real Property Appraiser Board						
079 Appraiser Licensing	<u> </u>	<u> </u>	322,488	281,476	<u> </u>	
Real Estate Commission, State						
077 Enforce Standards - Real Estate	-		1,193,424	1,056,789	-	
Retirement Systems, Public Employees						
041 Adm - Retirement - Def Comp	10,000	10,000	5,656,935	4,439,109		
042 Board Member Expenses	-,	-,	35,118	18,284		
515 Public Employees Retirement	28,344,698	28,344,698				
	28,354,698	28,354,698	5,692,053	4,457,393		
Revenue, Department of						
013 Salary - Tax Commissioner	192,789	160,747				
102 Revenue Administration	25,117,281	22,890,213	1,798,329	1,461,621		
108 Homestead Exemption	68,100,050	67,574,378	07.000	07.000		
110 Home Energy Improvement			97,303	97,303		
111 Motor Fuel Tax112 Property Tax Assessment	3,270,278	3,145,306	2,048,913 1,823,699	1,468,863 1,464,558		
132 Property Tax Credit Program	3,210,210	3,143,300	115,000,000	113,843,519		
160 Lottery Administration			19,464,156	16,994,729		
165 Charitable Gaming			2,187,179	1,730,556		
	96,680,398	93,770,644	142,419,579	137,061,149	-	
Roads, Department of						
305 Public Transit Aid			3,369,495	2,947,144		
568 Highway Administration			16,873,013	15,606,805		
569 Construction			579,245,441	510,378,683		
572 Service and Support			45,307,135	38,483,122		
574 Highway Maintenance			128,987,808	121,636,267		
901 Facility Improvements			749,466 774,532,358	507,359 689,559,380		
•			117,002,000	000,000,000		

FEDE	RAL	REVOL	VING	TOTAL	<u>. </u>	UNDER (OVER)	
BUDGET	ACTUAL	BUDGET	ACTUAL	BUDGET	ACTUAL	BUDGET	
				1,092,773	1,080,050	12,723	
				2,547,000	2,163,919	383,081	
				290,000	290,000	0	
				75,000	1,344	73,656	
<u> </u>		<u>-</u>	<u> </u>	4,004,773	3,535,313	469,460	
				490 246	497.070	2.146	
				489,216 66,492	487,070 48,583	2,146 17,909	
				546,296	347,649	198,647	
1,326,799	713,247			3,588,330	2,486,073	1,102,257	
1,520,733	7 13,247			36,319	20,415	15,904	
				1,493,319	1,124,979	368,340	
				111,960	10,933	101,027	
				17,000	0	17,000	
101,540				12,509,357	7,213,137	5,296,220	
,,,,,,,,,,,,,,,,,,,,,,,,,,,,,,,,,,,,,,,				59,700,201	46,709,926	12,990,275	
				2,005,998	919,147	1,086,851	
				551,912	10,225	541,687	
1,428,339	713,247	-		81,116,400	59,378,137	21,738,263	
<u>-</u>	-	<u>-</u>	<u> </u>	1,088,504	726,831	361,673	
<u>-</u>	<u>-</u> ,	<u>-</u> ,	<u>-</u> _	322,488	281,476	41,012	
	-	-		1,193,424	1,056,789	136,635	
				5,666,935	4,449,109	1,217,826	
				35,118	18,284	16,834	
				28,344,698	28,344,698	0	
-	-	-	-	34,046,751	32,812,091	1,234,660	
				400 700	400.747	00.046	
				192,789	160,747 24,351,834	32,042	
				26,915,610	67,574,378	2,563,776 525.672	
				68,100,050 97,303	97,303	525,672	
				2,048,913	1,468,863	580,050	
				5,093,977	4,609,864	484,113	
				115,000,000	113,843,519	1,156,481	
				19,464,156	16,994,729	2,469,427	
				2,187,179	1,730,556	456,623	
-	-	-	-	239,099,977	230,831,793	8,268,184	
				3,369,495	2,947,144	422,351	
				16,873,013	15,606,805	1,266,208	
				579,245,441	510,378,683	68,866,758	
				45,307,135	38,483,122	6,824,013	
				128,987,808	121,636,267	7,351,541	
				749,466	507,359	242,107	
	-	-	-	774,532,358	689,559,380	84,972,978	
				7.7,002,000	333,303,000	37,372,370	

	GENERAL		CASH		CONSTRUCTION	
AGENCY/PROGRAM	BUDGET	ACTUAL	BUDGET	ACTUAL	BUDGET	ACTUAL
Secretary of State						
009 Salary - Secretary of State	112,282	112,282				
022 Departmental Administration	246,646	216,964	164,354	76,585		
045 Election Adminstration			2,115,930	1,628,317		
051 Enforce Standards / Corporation			693,127	588,526		
053 Enforce Standards / Collection Ag			84,125	68,759		
086 Enforce Standards / Recds Mngt	141,115	141,115	2,518,015	2,288,610		
089 Commercial Code Central Filing			1,195,685	733,788		
-	500,043	470,361	6,771,236	5,384,585	<u>-</u>	
State Colleges						
048 Office of the Secretary	1,452,980	1,245,907	886,806	736,876		
801 Instruction - Chadron	7,522,284	7,517,316	2,034,348	1,807,545		
802 Organized Research - Chadron			23,500	12,211		
803 Public Service - Chadron	103,000	100,612	353,000	352,874		
804 Academic Support - Chadron	2,674,000	2,673,870	1,166,000	1,165,905		
805 Student Services - Chadron	1,555,400	1,555,256	1,013,859	880,320		
806 Administration - Chadron	2,485,822	2,482,544	3,517,915	3,145,885		
807 Plant Oper / Maint - Chadron	1,155,000	1,151,350	1,689,270	1,401,968		
808 Tuition Remission - Chadron			252,175			
821 Instruction - Peru	3,031,159	2,960,671	3,686,025	3,027,864		
822 Organized Research - Peru						
823 Public Service - Peru			20,061	14,766		
824 Academic Support - Peru	1,345,407	1,256,323	856,624	776,315		
825 Student Services - Peru	1,100,418	1,091,004	816,590	806,787		
826 Administration - Peru	2,109,540	1,986,295	1,607,936	1,578,678		
827 Plant Oper / Maint - Peru	998,539	927,549	1,331,836	1,155,990		
828 Tuition Remission - Peru	14,107	14,107	242,468	242,468		
829 Independent Operations - Peru	40 005 450	40.070.040	7 000 000	2 020 075		
831 Instruction - Wayne	10,285,453	10,270,616	7,630,936	3,838,075		
832 Organized Research - Wayne			1,500	353		
833 Public Service - Wayne	1 007 005	1 007 005	312,260	104,149		
834 Academic Support - Wayne	1,987,995	1,987,995	2,145,062	1,412,318		
835 Student Services - Wayne836 Administration - Wayne	2,509,940 3,021,305	2,509,940	2,205,124 2,537,974	1,451,868 1,753,105		
837 Plant Oper / Maint - Wayne	3,021,305 1,707,785	3,021,305 1,707,785	2,537,974 3,211,730	1,753,105 2,558,429		
838 Tuition Remission - Wayne	1,707,700	1,101,100	496,105	2,556,429 496,105		
839 Independent Operations - Wayne			730,103	730,103		
901 Misc Renovation - All Campuses			410,213	13,885		
909 WSC-Hahn Codes Upgrade			310,000	9,964		
919 NSC-Sys Facility Fee-LB605	1,125,000	1,125,000	310,000	3,304		
•	1,120,000	1,120,000				
920 LB1100-FAC FEE P & I			1 202 402	00 000		
921 System Admin Software			1,283,402	98,988		
933 CSC-Rangleand Center			775,000	55,602		
935 CSC-Armstrong Royation/additn			775,000	50,742		
952 WSC-Carhart Renovation			7,979,054	2,438,350		
993 PSC-Misc Renovation			977,713	759,680		
996 PSC-Health & Fit Complex			180,000	180,000		
<u>-</u>	46,185,134	45,585,445	50,729,486	32,328,065	-	

UNDER (OVE	TOTAL		/ING	REVOL	AL	FEDER
BUDGET	ACTUAL	BUDGET	ACTUAL	BUDGET	ACTUAL	BUDGET
	112,282	112,282				
117,4	293,549	411,000				
522,4	1,691,763	2,214,230			63,446	98,300
104,6	588,526	693,127				
15,3	68,759	84,125				
448,0	3,232,159	3,680,216	802,434	1,021,086		
461,8	733,788	1,195,685				
1,669,8	6,720,826	8,390,665	802,434	1,021,086	63,446	98,300
357,0	1,982,783	2,339,786				
254,7	9,371,868	9,626,632			47,007	70,000
48,5	87,138	135,638			74,927	112,138
22,6	489,399	512,000			35,913	56,000
2	3,839,775	3,840,000				,
178,3	2,922,094	3,100,420			486,518	531,161
376,3	5,628,429	6,004,737			,	1,000
290,9	2,553,318	2,844,270				
1,595,4	16,803,728	18,399,129	2,466,562	2,765,954	14,337,166	15,381,000
728,6	5,988,535	6,717,184				
56,5	101,921	158,457			101,921	158,457
5,2	15,016	20,311			250	250
169,3	2,032,638	2,202,031				
77,5	2,161,948	2,239,492			264,157	322,484
348,6	3,918,867	4,267,476			353,894	550,000
246,8	2,083,539	2,330,375				
416,8	11,712,803	12,129,656	4 040 000	4 407 000	11,456,228	11,873,081
116,7	1,010,922	1,127,626	1,010,922	1,127,626	204 400	400 407
3,938,9	14,469,890	18,408,826			361,199	492,437
1,1 208,1	353 104,149	1,500 312,260				
732,7	3,400,313	4,133,057				
850,1	4,324,362	5,174,509			362,554	459,445
835,9	5,095,749	5,931,710			321,339	372,431
916,8	4,313,129	5,230,015			46,915	310,500
643,1	19,057,672	19,700,831			18,561,567	19,204,726
703,8	3,717,987	4,421,796	3,717,987	4,421,796	-, ,	-, - , -
396,6	263,885	660,513	250,000	250,300		
	9,964	310,000				
	2,325,000	2,325,000	1,200,000	1,200,000		
2,383,4	11,650	2,395,123	11,650	2,395,123		
1,184,4	98,988	1,283,402	•	• •		
719,3	55,602	775,000				
724,2	50,742	775,000				
5,540,7	2,438,350	7,979,054				
218,0	759,680	977,713				
-,-	330,000	330,000	150,000	150,000		
25,288,3	133,532,186	159,120,529	8,807,121	12,310,799	46,811,555	49,895,110

_	GENE	RAL	CAS	Н	CONSTR	UCTION
AGENCY/PROGRAM	BUDGET	ACTUAL	BUDGET	ACTUAL	BUDGET	ACTUAL
State Detrol Nebrooke						
State Patrol, Nebraska 100 Public Protection			60,000			
189 Command and Support	19,515,560	17,213,506	882,982	685,747		
190 Criminal Investigations	12,427,556	12,328,150	3,230,303	2,012,985		
195 Road Operations	26,739,533		566,423			
205 Carrier Enforcement	20,739,555	24,561,411	7,686,650	487,209 6,798,756		
325 Operational Improvements			4,552,255	932,195		
575 Byrne Grants			334,786	261,142		
630 State Capitol Security	415,996	391,071	334,700	201,142		
850 Public Safety Comm. System	2,875,621	2,253,404	3,429,152	2,550,967		
	61,974,266	56,747,542	20,742,551	13,729,001		
state Treasurer	100.010	444040				
012 Salary - State Treasurer	120,018	114,316	47 500			
024 State Disbursement Unit	1,222,460	1,057,373	47,500	0.050.000		
117 Mutual Financial Assistance			3,350,000	3,350,000		
503 Treasury Management			733,776	609,350		
505 Educational Savings Plan			270,755	219,367		
512 Unclaimed Property	.== ===		624,194	600,854		
659 Long-Term Care Savings Plan	158,569	57,071	0.447.400	4 000 007		
665 Convention CTR Financing			2,417,420	1,036,037		
-	1,501,047	1,228,760	7,443,645	5,815,608		
Supreme Court						
003 Salaries - Supreme Court Judges	1,208,289	1,096,418				
004 Salaries - Appellate Court Judges	1,023,778	921,196				
005 Salaries - Retired Judges	256,918	59,608				
006 Salaries - Dist & Juv Judges	10,845,921	10,021,911				
007 Salaries - County Judges	9,242,125	8,279,663				
034 Court Administrator	5,480,997	5,031,730	2,572,693	2,040,513		
040 State Law Library	288,206	276,486				
235 Probation Contractual Service			910,686	455,504		
396 County Court System	16,997,631	15,468,451				
397 Statewide Probation	17,701,601	17,468,067	871,399	601,537		
398 Intensive Probation	3,153,830	3,045,162	105,003	59,454		
399 District Court Reporters	5,065,110	4,665,973				
405 Court Of Appeals	1,157,095	1,087,882				
420 Specialized Court Operations	2,060,526	1,920,153	169,128	114,738		
435 Community Corrections	4,257,849	3,965,138	7,323,611	6,779,192		
570 Computer Automation	70 700 070	70 007 000	4,058,746	3,799,126		
_	78,739,876	73,307,838	16,011,266	13,850,064		
ax Equalization and Review Commission	707.074	004.000	445.000	60.000		
115 Operations	727,274	684,623	115,000	83,062	<u>-</u>	
echnical Community Colleges,						
Nebraska Coordinating Commission for 151 Aid to Community Colleges	86,758,025	86,758,025	_	_	_	
,	55,. 55,025	55,. 55,025				
Jniversity of Nebraska						
711 State General Fund - UNL	157,144,918	150,644,918	205,880,779	143,815,661		
713 NTCA State General Fund - UNL	2,573,463	2,573,463	1,003,729	837,895		
715 Institute of Ag & Nat Res - UNL	85,000,152	85,000,152	26,857,359	12,802,895		
716 Federal Credit - UNL						
717 Federal Grant Contracts - UNL						

FEDER	FEDERAL REVOL		VING			
BUDGET	ACTUAL	BUDGET	ACTUAL	BUDGET	ACTUAL	BUDGET
				60,000	0	60,00
				20,398,542	17,899,253	2,499,28
4,269,720	3,903,814			19,927,579	18,244,949	1,682,63
880,080	656,176			28,186,036	25,704,796	2,481,24
3,437,332	2,696,235			11,123,982	9,494,991	1,628,99
0, 101,002	2,000,200			4,552,255	932,195	3,620,06
975,354	668,769			1,310,140	929,911	380,22
313,55	555,155	982,282	859,575	1,398,278	1,250,646	147,63
	,			6,304,773	4,804,371	1,500,40
9,562,486	7,924,994	982,282	859,575	93,261,585	79,261,112	13,940,47
				120,018	114,316	5,70
1,797,954	1,580,064			3,067,914	2,637,437	430,47
				3,350,000	3,350,000	
				733,776	609,350	124,42
				270,755	219,367	51,38
				624,194	600,854	23,34
				158,569	57,071	101,49
	. ====			2,417,420	1,036,037	1,381,38
1,797,954	1,580,064	<u>-</u>	-	10,742,646	8,624,432	2,118,21
				4 000 000	4 000 440	444.07
				1,208,289	1,096,418	111,87
				1,023,778	921,196	102,58
				256,918 10,845,921	59,608	197,31
				9,242,125	10,021,911 8,279,663	824,01 962,46
1,003,623	788,363			9,057,313	7,860,606	1,196,70
1,003,023	700,303			288,206	276,486	1,190,70
				910,686	455,504	455,18
86,600	79,001			17,084,231	15,547,452	1,536,77
621,666	356,815			19,194,666	18,426,419	768,24
021,000	000,010			3,258,833	3,104,616	154,21
				5,065,110	4,665,973	399,13
				1,157,095	1,087,882	69,21
779,135	245,341			3,008,789	2,280,232	728,55
-,	-,-			11,581,460	10,744,330	837,13
423,928	163,723			4,482,674	3,962,849	519,82
2,914,952	1,633,243	-	-	97,666,094	88,791,145	8,874,94
<u> </u>	-	<u>-</u> _	<u> </u>	842,274	767,685	74,58
_	_	-	-	86,758,025	86,758,025	
					·	
		130,640,796	32,213,277	493,666,493	326,673,856	166,992,63
		611,247	370,641	4,188,439	3,781,999	406,44
7,046,898	5,877,220	27,895,002	27,206,611	146,799,411	130,886,878	15,912,53
				, ,	157,153,099	18,087,98
175,241,088	157,153,099			175,241,088	157,153,099	10,007,90

State of Nebraska SCHEDULE OF BUDGETED AND ACTUAL EXPENDITURES PAID BY PROGRAM (Continued) For the year ended June 30, 2012

		GENE	RAL	CAS	SH	CONSTRU	ICTION
	AGENCY/PROGRAM	BUDGET	ACTUAL	BUDGET	ACTUAL	BUDGET	ACTUAL
	rsity of Nebraska - continued Auxiliary - UNL						
731	-	132,156,865	130,256,865	140,276,407	83,286,879		
	Federal Credit - UNMC	102,100,000	100,200,000	140,270,407	00,200,073		
	Federal Grant Contracts - UNMC						
739	Auxiliary - UNMC						
	NU-Student Info System			1,386,868	6,040		
751		34,992,468	34,991,468	40,326,542	24,727,280		
	Federal Credit - UNK						
	Federal Grant Contracts - UNK Auxiliary - UNK						
	State General Fund - UNCA	32,816,504	28,034,571	53,098,712	1,383,688		
	Federal Grant Contracts - UNCA	02,010,001	20,00 .,01 .	00,000,	1,000,000		
	Auxiliary - UNCA						
791	State General Fund - UNO	57,387,348	56,582,347	74,309,244	61,683,946		
	Federal Credit - UNO						
	Federal Grant Contracts - UNO						
	Auxiliary - UNO			F 200 000			
	System Facility Fee - UNL UNL Physical Sci Bldg-LB605			5,200,000 2,574,408	2,502,236		
	UNL-Animal Research Facility			11,026,988	4,264,033		
	Field Lab Development - UNL			,020,000	.,20.,000	457,034	
	Miscellaneous Renovation - UNL			18,102,752	8,299,698		
919	UNK-Wellness Center			2,445,000	44,255		
	NU-SYS Facility Fee-LB605	11,000,000	11,000,000	11,000,000	11,000,000		
921	•			004.500	040.475	16,862,500	
924	Plant Faciltiy			964,532	213,175		
	UNL-Enthomology Hall Renov.			1,361,605	1,246,042		
	NCTA-Education Center			507,219	67,202	802,086	802,085
	UNL-Animal Sci Renov-Vet Med UNL-Whittier School Renov			1,628 500,000	8,203		
	Agriculture Research Land - UNL			500,000	6,203	176,098	
	UNMC-Cen Util Plant Elec Upgrade			319,038	53,685	170,000	
	Misc Renovation - UNMC			5,584,661	3,573,281		
944	Athletic Facility Impr - UNL						
	CCND Renovation - UNMC			83,471			
	UNMC -CTR Health science			305,392	2,695		
	UNMC-4230 Research Lab			408,379	440 550		
	UNMC-42ND St. Calm Mods UNMC-Cup Elect Upg Norm Dist			138,753 186,562	116,552 4,024		
	UNMC- Swanson HVAC			1,677	4,024		
954				332,281			
	UNMC-Install chillers 1 & 2			, ,			
963	UNL- LIB Deposit-Retrieval			258,798	258,798		
964	UNMC-Elec Gen & Utility Fac			79,020			
	UNMC-Weigel Vis Rehab Ctr						
	UNMC-RCE II						
	UNMC-RCE II Other Funds UNMC-2nd New Chiller-LB605			41 100			
	UNMC-Lincoln Nursing College	38,594		41,199			
	UNO-PKI Renovation Project	30,334		41,412	41,412		
990				5,302,205	1,104,249		
991				700,000	700,000		
994	Misc Renovation - UNO			4,420,170	2,315,989		
	UNL - Behlen Collaboratory Renov			206,928	23,404		
997	UNL- NE Virology Center			206,653	17,185		
		513,110,312	499,083,784	615,440,371	364,400,402	18,297,718	802,085

FEDE	FEDERAL RE		VING	TOTAI	L	UNDER (OVER)
BUDGET	ACTUAL	BUDGET	ACTUAL	BUDGET	ACTUAL	BUDGET
		425,911,420	255,306,093	425,911,420	255,306,093	170,605,327
		12,079,875	6,101,904	284,513,147	219,645,648	64,867,499
158,704,984	118,756,249			158,704,984	118,756,249	39,948,735
17,445,560	13,300,142			17,445,560	13,300,142	4,145,418
		175,261,483	93,056,717	175,261,483	93,056,717	82,204,766
				1,386,868	6,040	1,380,828
		13,270,183	6,998,133	88,589,193	66,716,881	21,872,312
43,350,558	36,968,845			43,350,558	36,968,845	6,381,713
4,528,140	255,907			4,528,140	255,907	4,272,233
		22,207,977	12,936,103	22,207,977	12,936,103	9,271,874
		1,373,900	256,846	87,289,116	29,675,105	57,614,011
4,875,374	2,382,144			4,875,374	2,382,144	2,493,230
		1,313,562	230,102	1,313,562	230,102	1,083,460
		19,865,744	14,892,156	151,562,336	133,158,449	18,403,887
82,532,036	79,828,514			82,532,036	79,828,514	2,703,522
8,675,530	7,497,551			8,675,530	7,497,551	1,177,979
		53,713,666	37,590,194	53,713,666	37,590,194	16,123,472
				5,200,000	0	5,200,000
3,425,632	3,303,874			6,000,040	5,806,110	193,930
				11,026,988	4,264,033	6,762,955
				457,034	0	457,03
		2,418,872	770,575	20,521,624	9,070,273	11,451,35
		2,405,000		4,850,000	44,255	4,805,74
				22,000,000	22,000,000	(
				16,862,500	0	16,862,500
				964,532	213,175	751,357
				1,361,605	1,246,042	115,563
		317,262	317,261	1,626,567	1,186,548	440,019
				1,628	0	1,628
				500,000	8,203	491,79
				176,098	0	176,098
		789,950	100,000	1,108,988	153,685	955,303
11,102		6,002,297	3,924,417	11,598,060	7,497,698	4,100,362
		4,344,152	2,071,789	4,344,152	2,071,789	2,272,363
				83,471	0	83,47
				305,392	2,695	302,69
				408,379	0	408,379
				138,753	116,552	22,20
		49,825		236,387	4,024	232,363
				1,677	0	1,677
				332,281	0	332,28
		743,351		743,351	0	743,35
				258,798	258,798	(
				79,020	0	79,020
		11		11	0	1
4,613,270		00.407		4,613,270	0	4,613,270
		80,497		80,497	0	80,497
				41,199	0	41,199
				38,594	0	38,594
				41,412	41,412	4 407 054
		500 107	500 107	5,302,205	1,104,249	4,197,956
		539,467	539,467	1,239,467	1,239,467	4 000 444
1 007 770	440.057	2,953,776	67,545	7,373,946	2,383,534	4,990,412
1,987,772	418,657			2,194,700	442,061	1,752,639
7,746,095	256,157			7,952,748	273,342	7,679,406
614,745,506	498,098,090	904,789,315	494,949,831	2,666,383,222	1,857,334,192	809,049,030

State of Nebraska SCHEDULE OF BUDGETED AND ACTUAL EXPENDITURES PAID BY PROGRAM (Continued) For the year ended June 30, 2012

	GEN	ERAL	CA	ASH	CONSTR	UCTION
AGENCY/PROGRAM	BUDGET	ACTUAL	BUDGET	ACTUAL	BUDGET	ACTUAL
/eterans' Affairs, Department of						
036 Departmental Administration	1,058,200	869,834				
037 Veteran Cemetary System	396,276	251,647	8,000	8,000		
937 Alliance Vets Cemetery Const.					151,450	
	1,454,476	1,121,481	8,000	8,000	151,450	
/heat Development, Utilization, and Marketing Board, Nebraska						
381 Nebraska Wheat Board	_		1,317,457	1,007,505		
/orkers' Compensation Court, Nebraska						
526 Judges' Salaries			1,083,575	1,076,691		
530 Workman's Compensation Admin			4,854,404	4,507,021		
635 Acting Judges' Salaries			55,267			
	_		5,993,246	5,583,712		
TOTAL STATE	\$ 3,714,841,379	\$ 3,445,708,172	\$ 2,360,988,293	\$ 1,738,428,000	\$ 37,983,364	\$ 13,652,3

FED	ERAL	REVO	REVOLVING		VING TOTAL		AL	UNDER (OVER)
BUDGET	ACTUAL	BUDGET		ACTUAL		BUDGET	ACTUAL	BUDGET
						1,058,200	869,834	188,366
						404,276	259,647	144,629
960,021	325,048					1,111,471	325,048	786,423
960,021	325,048	-		-		2,573,947	1,454,529	1,119,418
						1,317,457	1,007,505	309,952
45,598	43,644					1,083,575 4,900,002 55,267	1,076,691 4,550,665 0	6,884 349,337 55,267
45,598	43,644	-		-		6,038,844	5,627,356	411,488
\$ 3,345,067,881	\$ 2,686,199,706	\$ 1,160,158,827	\$	695,103,917	\$	10,619,039,744	\$ 8,579,092,121	2,039,584,587

AGENCY	2008		2009		2010		2011	2012
Abstracters, Board of Examiners								
Personal Services	\$ 20,585	\$	20,976	\$	24,017	\$	24,617	\$ 24,637
Operating Expenses	11,371		14,832		10,144		13,889	14,123
Travel	7,045		4,687		7,347		8,261	7,100
Capital Outlay	 	_			30		224	 428
	 39,001	_	40,495	_	41,538	_	46,991	 46,288
Accountability and Disclosure								
Commission, Nebraska								
Personal Services	460,977		472,852		500,406		497,579	478,411
Operating Expenses Travel	44,402 8,021		43,270 7,759		31,315 4,186		31,051 4,531	43,598
Government Aid	0,021		67,930		4,100		4,001	7,547
	513,400		591,811		535,907		533,161	529,556
Administrative Services								
Personal Services	36,281,535		37,623,720		41,223,606		39,970,655	40,488,747
Operating Expenses	306,292,032		309,560,739		312,923,969		326,096,646	343,805,726
Travel	187,033		270,901		155,781		199,133	270,092
Capital Outlay	16,986,006		18,293,994		26,425,125		21,756,101	25,069,180
Government Aid	 2,512,756		2,729,882		2,732,582		5,647,747	 4,997,528
	 362,259,362	_	368,479,236		383,461,063		393,670,282	 414,631,273
Aeronautics, Department of								
Personal Services	1,549,731		1,608,095		1,838,283		1,675,147	1,630,796
Operating Expenses	1,189,573		1,136,323		1,115,466		1,198,272	757,555
Travel	102,467		105,527		97,712		83,609	85,506
Capital Outlay Government Aid	62,339 16,683,202		19,234 12,644,028		15,311 19,671,675		22 244 970	4,500
Government Ald	 19,587,312	_	15,513,207		22,738,447		23,244,879 26,201,907	 22,552,620 25,030,977
	 13,307,312		10,010,201	_	22,130,441		20,201,307	 25,050,311
Agriculture, Department of								
Personal Services	9,015,666		9,314,383		10,176,204		9,647,849	9,549,731
Operating Expenses Travel	4,678,219 946,533		4,484,373 819,452		4,340,660 836,395		4,739,300 649,846	5,418,096
Capital Outlay	337,343		289,025		417,817		251,308	719,995 313,722
Government Aid	2,099,823		2,642,160		969,073		386,003	425,004
	17,077,584		17,549,393		16,740,149		15,674,306	16,426,548
Agriculture, State Board of								
Government Aid	 2,884,067		3,017,235		22,823,737		11,314,556	3,450,499
Arts Council, Nebraska								
Personal Services	523,932		556,174		607,046		604,672	597,967
Operating Expenses	150,295		166,357		154,444		174,001	126,487
Travel	21,751		31,440		14,977		15,722	13,269
Capital Outlay			5,650		1,459		6,932	278
Government Aid	 1,727,849	_	1,511,371	_	1,976,651		2,783,135	 1,753,455
	 2,423,827	_	2,270,992		2,754,577		3,584,462	 2,491,456
Attorney General								
Personal Services	6,436,382		7,070,881		7,175,747		6,948,338	7,249,408
Operating Expenses	4,613,793		2,256,769		2,105,240		2,246,452	2,225,973
Travel	267,659		301,090		290,692		302,157	254,775
Capital Outlay Government Aid	61,153		44,871		24,193		48,037 47,000	51,093 100,000
	11,378,987		9,673,611	_	9,595,872	_	9,591,984	9,881,249
	 	_	. ,	_		_		

AGENCY	2008	2009	2010	2011	2012
Auditor of Public Accounts					
Personal Services	2,873,555	3,280,153	3,242,536	3,088,566	3,205,533
Operating Expenses	384,881	212,800	154,534	171,114	160,741
Travel	61,917	60,470	41,647	41,814	56,657
Capital Outlay	4,045	23,800		11,004	13,937
	3,324,398	3,577,223	3,438,717	3,312,498	3,436,868
Banking and Finance, Department of					
Personal Services	4,276,805	4,622,330	4,989,480	4,862,316	4,668,295
Operating Expenses	1,324,546	900,024	802,978	947,795	943,202
Travel	272,280	291,263	229,193	241,318	247,550
Capital Outlay Government Aid	34,034	71,608 18,894	1,675	2,000	149,936
	5,907,665	5,904,119	6,023,326	6,053,429	6,008,983
Barber Examiners, Board of					
Personal Services	96,988	113,004	110,440	107,537	106,566
Operating Expenses	11,821	13,202	11,558	16,151	12,163
Travel	4,738	4,328	3,872	5,874	5,182
	113,547	130,534	125,870	129,562	123,911
Blind and Visually Impaired, Commission for					
Personal Services	2,496,696	2,693,558	2,881,021	2,786,998	2,682,957
Operating Expenses	814,445	839,990	741,984	841,172	842,640
Travel	233,430	248,664	172,158	201,624	205,890
Capital Outlay	62,610	51,696	43,750	101,662	29,277
Government Aid	703,167	911,224	939,160	896,057	788,663
	4,310,348	4,745,132	4,778,073	4,827,513	4,549,427
Brand Committee, Nebraska					
Personal Services	3,186,498	3,308,951	3,343,993	3,298,846	3,362,214
Operating Expenses	164,688	173,085	126,561	197,517	138,044
Travel	477,675	561,374	516,749	493,277	520,433
Capital Outlay	22,297	22,877	0.007.000	43,037	1,000,001
	3,851,158	4,066,287	3,987,303	4,032,677	4,020,691
Corn Development, Utilization and Marketing Board, Nebraska					
Personal Services	386,990	425,141	503,101	467,265	492,594
Operating Expenses	2,468,696	3,204,398	2,938,178	3,054,329	3,060,165
Travel	190,809	193,438	125,273	153,263	176,764
Capital Outlay		6,665	2,098		6,809
	3,046,495	3,829,642	3,568,650	3,674,857	3,736,332
Correctional Services, Department of					
Personal Services	110,758,540	116,062,038	124,055,199	121,829,156	121,522,086
Operating Expenses	61,808,114	62,554,366	61,797,905	66,034,380	70,659,587
Travel	1,009,782	917,640	814,934	728,593	696,302
Capital Outlay	1,577,211	1,171,724	1,746,662	1,994,028	2,114,477
Government Aid	3,910,000	3,910,000	3,812,250	3,640,210	
	179,063,647	184,615,768	192,226,950	194,226,367	194,992,452

AGENCY	2008	2009	2010	2011	2012
Criminal Justice, Commission on					
Law Enforcement and					
Personal Services	2,361,855 6,058,264	2,459,918 9,833,636	2,809,169	2,646,592 8,813,822	2,578,441 4,399,660
Operating Expenses Travel	115,328	90,729	7,755,381 110,584	90,118	83,334
Capital Outlay	49,480	104,391	72,534	46,177	61,181
Government Aid	8,404,148	8,045,379	9,074,745	10,893,581	11,428,891
	16,989,075	20,534,053	19,822,413	22,490,290	18,551,507
Dairy Industry Development Board					
Operating Expenses	1,034,901	1,146,917	1,178,658	1,161,236	1,258,171
Travel	1,495	916	1,526	1,794	400
	1,036,396	1,147,833	1,180,184	1,163,030	1,258,571
Deaf/Hard of Hearing, Commission for the					
Personal Services	654,956	600,229	674,063	553,982	571,379
Operating Expenses	210,067	181,744	137,011	209,467	229,420
Travel Capital Outlay	34,173 1,951	19,751	16,401	21,489 1,541	35,662
	901,147	801,724	827,475	786,479	836,461
Dry Bean Commission					
Personal Services	34,460	36,449	40,256	40,400	38,871
Operating Expenses	246,315	224,389	222,745	275,675	248,788
Travel	20,011	15,075	20,793	30,773	21,768
	300,786	275,913	283,794	346,848	309,427
Economic Development, Department of					
Personal Services	4,736,769	4,587,032	5,163,450	4,832,104	4,698,499
Operating Expenses	4,526,690	5,103,232	5,315,314	4,970,143	4,836,013
Travel Capital Outlay	558,322 3,004	565,557 26,523	454,313	383,422	448,578
Government Aid	29,052,869	34,257,529	33,795,719	50,815,018	38,971,371
	38,877,654	44,539,873	44,728,796	61,000,687	48,954,461
Education, State Department of					
Personal Services	30,672,415	32,181,755	33,799,205	33,625,547	32,990,806
Operating Expenses	20,945,634	21,526,624	22,773,302	23,322,886	23,602,968
Travel	1,920,350	2,206,015	1,941,981	1,675,014	1,750,236
Capital Outlay Government Aid	166,531	154,206	160,685	150,970	181,690 1,439,878,391
Government Ald	1,248,090,473 1,301,795,403	1,338,655,047 1,394,723,647	1,446,505,242 1,505,180,415	1,539,597,237 1,598,371,654	1,498,404,091
	1,001,700,400	1,004,720,047	1,000,100,410	1,000,071,004	1,430,404,001
Educational Lands and Funds, Board of	4 000 007	0.405.040	0.400.040	0.400.000	0.404.000
Personal Services Operating Expenses	1,999,867 7,738,834	2,135,613 8,533,827	2,128,816 8,955,212	2,163,880 9,624,527	2,184,909 10,128,779
Travel	31,470	36,749	34,281	30,575	28,175
Capital Outlay	101,326	135,752	65,757	63,098	33,938
	9,871,497	10,841,941	11,184,066	11,882,080	12,375,801
Educational Telecommunications					
Commission, Nebraska Personal Services	4,386,938	4,696,527	4,980,943	4,281,721	4,350,209
Operating Expenses	4,366,936 12,766,073	12,889,959	4,960,943 9,711,767	4,261,721	5,148,890
Travel	187,686	180,161	155,675	174,295	167,870
Capital Outlay	950,637	2,912,299	1,846,258	858,466	1,491,651
Government Aid	210,672	210,672	210,672	210,672	210,672
	18,502,006	20,889,618	16,905,315	10,524,888	11,369,292

AGENCY	2008	2009	2010	2011	2012
Electrical Board, Nebraska					
Personal Services	1,092,560	1,159,601	1,184,363	1,159,624	1,148,439
Operating Expenses	142,532	135,183	144,358	171,875	143,806
Travel	174,053	153,568	164,378	152,327	141,912
Capital Outlay	17,223	2,151	3,582	5,289	575
Suprial Sullay	1,426,368	1,450,503	1,496,681	1,489,115	1,434,732
Energy Agency (1)					
Personal Services		1,147,939	1,444,328	1,651,405	1,642,388
Operating Expenses		236,096	433,349	1,085,521	2,737,478
Travel		28,836	33,170	38,164	41,770
Capital Outlay		13,336	24,424	84,067	13,180
Government Aid		9,892,236	19,929,285	40,972,320	42,804,564
		11,318,443	21,864,556	43,831,477	47,239,380
Engineers and Architects, Board of Examiners for Professional					
Personal Services	341,789	393,932	420,869	357,088	366,216
Operating Expenses	307,983	215,908	202,396	199,514	186,800
Travel	26,672	21,839	20,805	21,377	23,864
Capital Outlay	4,541	7,647	1,841	7,638	1,608
	680,985	639,326	645,911	585,617	578,488
Environmental Quality, Department of					
Personal Services	13,385,107	13,058,195	14,887,387	14,347,390	14,238,966
Operating Expenses	15,850,713	15,902,838	20,003,650	18,298,319	16,628,788
Travel	509,313	514,472	417,783	404,924	404,857
Capital Outlay	29,943	67,242	145,209	2,374,202	517,814
Government Aid	37,962,849	37,499,827	77,674,424	68,296,663	53,074,709
	67,737,925	67,042,574	113,128,453	103,721,498	84,865,134
Equal Opportunity Commission Personal Services	1 596 562	1 660 954	1 669 170	1 507 070	1 447 004
Operating Expenses	1,586,563 310,652	1,660,854 302,760	1,668,170 238,034	1,507,070 233,070	1,447,924 239,058
Travel	50,124	34,716	22,682	19,246	24,654
Capital Outlay	9,020	28,198	22,002	26,323	2,288
Capital Outlay	1,956,359	2,026,528	1,928,886	1,785,709	1,713,924
Ethonol Doord Nahyooko	.,000,000	2,020,020	1,020,000	.,. 55,. 55	.,,
Ethanol Board, Nebraska Personal Services	240.272	220.762	345,990	224 724	225 007
Operating Expenses	310,372 142,291	320,763 84,379	165,184	334,724 193,657	335,997 101,494
Travel	30,197	30,693	24,596	18,761	27,722
Capital Outlay		30,095	1,574		21,122
	482,860	435,835	537,344	547,142	465,213
Fire Marshal, State					
Personal Services	3,746,984	4,066,997	4,426,694	4,361,034	4,271,798
Operating Expenses	462,974	583,842	560,825	576,377	532,160
Travel	587,917	588,818	579,818	489,721	422,396
Capital Outlay	49,528	213,479	103,061	209,656	144,595
Government Aid	27,870	27,990	27,585	125,413	151,076
	4,875,273	5,481,126	5,697,983	5,762,201	5,522,025
Foster Care Review Board, State Personal Services	1,350,931	1,256,670	1,384,438	1,348,344	1,443,625
Operating Expenses	246,556	228,651	208,545	215,578	231,491
Travel	54,384	50,037	53,240	40,652	41,371
Capital Outlay		943	41,562	1,708	18,028
	1,651,871	1,536,301	1,687,785	1,606,282	1,734,515

Travel	AGENCY	2008	2009	2010	2011	2012
Personal Services 33,140,552 33,577,017 36,967,152 34,209,321 34,007,318 Tavel 453,369 456,776 405,345 360,708 421,989 456,776 405,345 360,708 421,989 421,980 4	Game and Parks Commission					
Departing Expenses \$23,782,791 \$21,863,487 \$22,969,225 \$26,067,178 \$24,303,666 \$1450,000 \$1451,000		33.140.552	33.577.017	36.967.152	34.920.921	34.007.819
Capital Outlay	Operating Expenses					24,393,669
Covernment Aird 11,944,619 19,881,077 18,256,056 20,830,951 23,275,924 33,891,967 33,907,265 32,938,882 77,229,236 81,732,944 83,891,967 33,907,265 32,909 31,712 1,496 3,635 32,401 29,864 31,515 32,909 1,712 1,496 3,635 32,401 29,864 31,115 32,800 32,416 32,800 32,416 32,800 31,115 32,800 32,416 32,800 31,115 32,800 32,416 32,800 32,416 32,800 31,115 32,800 32,416 32,800 32,416 32,800 31,115 32,800 32,416 32,800 32,416 32,800 32,416 32,800 32,416 32,800 32,416 32,800 32,416 32,800 32,416 32,800 32,416 32,800 32,416 32,800 32,416 32,800 32,416 32,800 32,416 32,800 32,416 32,800 32,416 32,800 32,416 32,800 32,416 32,800 32,416 32,800 32,416 32,800 32,	Travel	453,369	456,776	405,345	360,708	421,989
Personal Services						1,808,025
Ceclogists, Board of Operating Expenses 29,612 26,154 23,089 28,186 27,484 Travel 2,433 2,909 1,712 1,496 3,635 32,045 29,063 24,801 29,684 31,115 32,005 32,4801 29,684 31,115 32,005 32,4801 32,684 31,115 32,005 32,4801 32,684 31,115 32,005 32,4801 32,685 32,005 32,4801 32,685 32,005 32,0	Government Aid	11,944,619	19,881,077	18,256,036	20,830,951	23,275,924
Personal Services		70,839,882	77,229,236	81,792,944	83,891,987	83,907,426
Personal Services	Geologists, Board of					
Severnor (1)	•	29,612	26,154	23,089	28,188	27,484
Personal Services 2,431,518 1,409,897 1,470,743 1,433,400 1,469,60	Travel	2,433	2,909	1,712	1,496	3,635
Personal Services 2,431,518 1,409,897 1,470,743 1,433,400 1,469,601 159,202 17 ravel 28,2869 28,913 69,131 55,526 54,388 2,935 69,131 55,526 54,388 2,935 69,131 55,526 54,388 2,935 69,131 55,526 54,388 2,935 69,131 55,526 54,388 2,935 69,131 69,131 69,130 69,131 69,131 69,131 69,131 69,131 69,132 69,132 69,131 69,131 69,131 69,132 69,		32,045	29,063	24,801	29,684	31,119
Personal Services 2,431,518 1,409,897 1,470,743 1,433,400 1,469,601 159,202 17 ravel 28,2869 28,913 69,131 55,526 54,388 2,935 69,131 55,526 54,388 2,935 69,131 55,526 54,388 2,935 69,131 55,526 54,388 2,935 69,131 55,526 54,388 2,935 69,131 69,131 69,130 69,131 69,131 69,131 69,131 69,131 69,132 69,132 69,131 69,131 69,131 69,132 69,	Governor (1)					
Operating Expenses 442,475 207,357 206,924 152,010 159,282 Travel 82,869 28,913 69,131 55,526 54,388 Covernment Aid 6,532,834 1,649,102 1,746,798 1,640,336 1,684,164 Grain Sorghum Development, Utilization and Marketing Board Personal Services 60,212 62,807 64,823 62,884 61,855 Operating Expenses 54,534 59,972 44,547 57,849 64,718 Travel 11,081 17,761 16,726 13,350 18,305 Capital Outlay 2,338 140,540 126,096 134,083 144,883 Health and Human Services, Dept of Personal Services 287,055,222 291,240,395 313,426,654 299,985,730 294,459,417 Travel 3,822,991 4,235,232 3,999,977 3,476,154 4,971,377 Tarvel 3,822,991 4,235,232 3,999,977 3,476,154 4,971,377 Capital Outlay 4,524,255 1,444,471 1,775,085 3,983,439 2,282,076,318	* ,	2,431,518	1,409,897	1,470,743	1,433,400	1,469,601
Sapital Outlay Sa, 148 2,935 Sagra Sagra Sa, 532,834 Sa, 532,834 Sa, 532,834 Sa, 532,834 Sagra S	Operating Expenses					159,282
Sovernment Aid S.532,834 T.649,102 T.746,798 T.640,936 T.684,164 T.649,102 T.746,798 T.640,936 T.684,164 T.649,102 T.746,798 T.640,936 T.684,164 T.649,102 T.746,798 T.640,936 T.684,164 T.649,102 T.640,936	Travel	82,869	28,913	69,131	55,526	54,388
Serial Sorghum Development, Children C			2,935			893
Capital Sorghum Development, Utilization and Marketing Board Personal Services 60,212 62,807 64,823 62,884 61,855 Operating Expenses 54,534 59,972 44,547 57,849 64,715 Travel 11,081 17,761 16,726 13,350 18,305 Capital Outlay 2,388	Government Aid		4.040.400	4 740 700	4.040.000	4.004.404
Personal Services 60,212 62,807 64,823 62,884 61,855 Coperating Expenses 54,534 59,972 44,547 57,849 64,718 Travel 11,081 17,761 16,726 13,350 18,309 Capital Outlay 2,238 Travel 12,215 140,540 126,096 134,083 144,883 Health and Human Services, Dept of Personal Services 287,055,222 291,240,395 313,426,654 299,985,730 294,459,417 Operating Expenses 218,470,224 215,825,420 231,386,420 214,001,587 197,077,718 Travel 3,822,991 4,235,232 3,999,977 3,475,154 4,971,377 Capital Outlay 4,524,425 1,444,471 1,775,085 3,080,670 1,330,407 Government Aid 2,105,359,588 2,189,683,421 2,282,076,318 2,285,216,174 2,320,959,518 Personal Services 3,963,439 4,222,831 4,400,949 4,224,970 3,964,197 Operating Expenses 1,750,478 1,819,191 1,897,121 2,206,356 1,629,294 Travel 88,039 87,566 80,673 72,868 77,678 Capital Outlay 87,806 943,955 3,412,380 894,012 67,822 Government Aid 299,123 76,269 6,069 67,622 97,130 Capital Outlay 87,806 943,955 3,412,380 894,012 67,822 Government Aid 299,123 76,269 6,069 67,622 97,130 Capital Outlay 87,806 155,979 180,194 177,325 141,266 Capital Outlay 2,595 Capital Outlay 3,493 2,631 14,301 18,089 55,021 Travel 11,351 8,813 5,779 1,011 4,351 Capital Outlay 2,595 Capital Outlay 3,900,188 200,274 211,014 201,525 Industrial Relations, Commission of Personal Services 199,763 252,511 222,172 230,324 237,508 Operating Expenses 199,763 252,511 222,172 230,324 237,508 Operating Expenses 32,558 49,780 35,016 40,942 46,246 Travel 73,366 10,576 6,053 5,212 3,905 Capital Outlay 1,824 1,491 2,624		11,542,844	1,649,102	1,746,798	1,640,936	1,684,164
Personal Services						
Departing Expenses	· ·	00.040	00.007	04.000	00.004	04.055
Travel Capital Outlay 11,081 2,388 17,761 10,540 16,726 13,350 18,309 14,883 Health and Human Services, Dept of Personal Services 282,055,222 291,240,395 313,426,654 299,985,730 294,459,417 Operating Expenses 218,705,222 291,240,395 313,426,654 299,985,730 294,459,417 Operating Expenses 218,470,224 215,825,420 231,386,420 214,001,587 197,077,718 Travel 3,822,991 4,235,232 3,999,977 3,475,154 4,971,371 Capital Outlay 4,524,425 1,444,471 1,775,085 3,080,670 1,330,407 Government Aid 2,105,359,588 2,189,683,421 2,282,076,318 2,285,216,174 2,320,959,518 Historical Society, Nebraska State Personal Services 3,963,439 4,222,831 4,400,949 4,224,970 3,964,197 Operating Expenses 1,750,478 1,819,191 1,897,121 2,206,356 1,629,294 Travel 88,039 87,566 80,673 72,868 77,67 7,732 Capit						
Capital Outlay	. • .					
Health and Human Services, Dept of Personal Services 287,055,222 291,240,395 313,426,654 299,985,730 294,459,417 Operating Expenses 218,470,224 215,825,420 231,386,420 214,001,587 197,077,719 Travel 3,822,991 4,235,232 3,999,977 3,475,154 4,971,377 Gapital Outlay 4,524,425 1,444,471 1,775,085 3,080,670 1,330,407 Government Aid 2,105,359,588 2,189,683,421 2,282,076,318 2,285,216,174 2,320,959,518 2,619,232,450 2,702,428,939 2,832,664,454 2,805,759,315 2,818,798,433 4,400,949 4,224,970 3,964,197 Operating Expenses 3,963,439 4,222,831 4,400,949 4,224,970 3,964,197 Operating Expenses 1,750,478 1,819,191 1,897,121 2,206,356 1,629,294 Travel 88,039 87,566 80,673 72,868 71,673 Capital Outlay 87,806 943,955 3,412,380 894,012 67,822 Government Aid 299,123 76,269 6,069 67,622 97,130 6,188,885 7,149,812 9,797,192 7,465,828 5,830,116 Operating Expenses 19,493 21,631 14,301 18,089 53,021 Travel 11,351 8,813 5,779 1,011 4,351 Capital Outlay 2,595				10,720		10,000
Personal Services 287,055,222 291,240,395 313,426,654 299,985,730 294,459,417 Operating Expenses 218,470,224 215,825,420 231,386,420 214,001,587 197,077,717 Travel 3,822,991 4,235,232 3,999,977 3,475,154 4,971,137 Capital Outlay 4,524,425 1,444,471 1,775,085 3,080,670 1,330,407 Government Aid 2,105,359,588 2,189,683,421 2,282,076,318 2,285,216,174 2,320,959,519 Historical Society, Nebraska State Personal Services 3,963,439 4,222,831 4,400,949 4,224,970 3,964,197 Operating Expenses 1,750,478 1,819,191 1,897,121 2,206,356 1,629,294 Travel 88,039 87,566 80,673 72,868 71,673 Capital Outlay 87,806 943,955 3,412,380 894,012 67,822 Government Aid 299,123 76,269 6,069 67,622 97,130 Indian Affairs, Commission on Personal Services 159,460 155,97		128,215	140,540	126,096	134,083	144,883
Personal Services 287,055,222 291,240,395 313,426,654 299,985,730 294,459,417 Operating Expenses 218,470,224 215,825,420 231,386,420 214,001,587 197,077,715 Travel 3,822,991 4,235,232 3,999,977 3,475,154 4,971,371 Capital Outlay 4,524,425 1,444,471 1,775,085 3,080,670 1,330,407 Government Aid 2,105,359,588 2,189,683,421 2,282,076,318 2,285,216,174 2,320,959,519 Historical Society, Nebraska State 2,619,232,450 2,702,428,939 2,832,664,454 2,805,759,315 2,818,798,433 Historical Society, Nebraska State 2,912,30,439 4,222,831 4,400,949 4,224,970 3,964,197 Operating Expenses 1,750,478 1,819,191 1,897,121 2,206,356 1,629,294 Travel 88,039 87,566 80,673 72,868 71,673 Government Aid 299,123 76,269 6,069 67,622 97,130 Indian Affairs, Commission on 2,94,490 1,94,84 <	Health and Human Services Dent of					
Operating Expenses 218,470,224 215,825,420 231,386,420 214,001,587 197,077,715 Travel 3,822,991 4,235,232 3,999,977 3,475,154 4,971,371 Capital Outlay 4,524,425 1,444,471 1,750,885 3,806,670 1,330,407 Government Aid 2,105,359,588 2,189,683,421 2,282,076,318 2,285,216,174 2,320,999,518 Historical Society, Nebraska State 2,619,232,450 2,702,428,939 2,832,664,454 2,805,759,315 2,818,798,433 Historical Society, Nebraska State Personal Services 3,963,439 4,222,831 4,400,949 4,224,970 3,964,197 Operating Expenses 1,750,478 1,819,191 1,897,121 2,206,356 1,629,294 Travel 88,039 87,566 80,673 72,868 71,678,222 Government Aid 299,123 76,269 6,069 67,622 97,130 Indian Affairs, Commission on Personal Services 19,493 21,631 14,301 18,089 53,021 Travel 11,351	• •	287.055.222	291.240.395	313.426.654	299.985.730	294.459.417
Travel Capital Outlay 3,822,991 4,235,232 3,999,977 3,475,154 4,971,371 Capital Outlay 4,524,425 1,444,471 1,775,085 3,080,670 1,330,407 Government Aid 2,105,359,588 2,189,683,421 2,282,076,318 2,285,216,174 2,320,959,518 Historical Society, Nebraska State 2,619,232,450 2,702,428,939 2,832,664,454 2,805,759,315 2,818,798,433 Personal Services 3,963,439 4,222,831 4,400,949 4,224,970 3,964,197 Operating Expenses 1,750,478 1,819,191 1,897,121 2,206,356 1,629,294 Travel 88,039 87,566 80,673 72,868 71,673 Capital Outlay 87,806 943,955 3,412,380 894,012 67,822 Government Aid 299,123 76,269 6,069 67,622 97,130 Indian Affairs, Commission on 94,933 21,631 14,301 18,089 53,021 Personal Services 19,493 21,631 14,301 18,089 53,021						197,077,719
Covernment Aid Cove	· · · · · · · · · · · · · · · · · · ·	3,822,991	4,235,232	3,999,977	3,475,154	4,971,371
Historical Society, Nebraska State Personal Services 3,963,439 4,222,831 4,400,949 4,224,970 3,964,197 Operating Expenses 1,750,478 1,819,191 1,897,121 2,206,356 1,629,294 Travel 88,039 87,566 80,673 72,868 71,673 Capital Outlay 87,806 943,955 3,412,380 894,012 67,822 Government Aid 299,123 76,269 6,069 67,622 97,130 6,188,885 7,149,812 9,797,192 7,465,828 5,830,116 Operating Expenses 159,460 155,979 180,194 177,325 141,266 Operating Expenses 19,493 21,631 14,301 18,089 53,021 Capital Outlay 2,595 Government Aid 190,304 189,018 200,274 211,014 201,525 Industrial Relations, Commission of Personal Services 199,763 252,511 222,172 230,324 237,508 Operating Expenses 32,558 49,780 35,016 40,942 46,248 Travel 7,366 10,576 6,053 5,212 3,905 Capital Outlay 7,366 10,576 6,053 5,212 3,905 Capital Outlay 1,824 1,491 2,624 Capital Outlay 1,824 1,4	Capital Outlay			1,775,085	3,080,670	1,330,407
Historical Society, Nebraska State Personal Services 3,963,439 4,222,831 4,400,949 4,224,970 3,964,197 Operating Expenses 1,750,478 1,819,191 1,897,121 2,206,356 1,629,294 Travel 88,039 87,566 80,673 72,868 71,673 Capital Outlay 87,806 943,955 3,412,380 894,012 67,822 Government Aid 299,123 76,269 6,069 67,622 97,130 6,188,885 7,149,812 9,797,192 7,465,828 5,830,116 Indian Affairs, Commission on Personal Services 159,460 155,979 180,194 177,325 141,266 Operating Expenses 19,493 21,631 14,301 18,089 53,021 Travel 11,351 8,813 5,779 1,011 4,351 Capital Outlay 2,595 Government Aid 190,304 189,018 200,274 211,014 201,525 Industrial Relations, Commission of Personal Services 199,763 252,511 222,172 230,324 237,508 Operating Expenses 32,558 49,780 35,016 40,942 46,248 Travel 7,366 10,576 6,053 5,212 3,905 Capital Outlay 1,824 1,491 2,624	Government Aid	2,105,359,588	2,189,683,421	2,282,076,318	2,285,216,174	2,320,959,519
Personal Services 3,963,439 4,222,831 4,400,949 4,224,970 3,964,197 Operating Expenses 1,750,478 1,819,191 1,897,121 2,206,356 1,629,294 Travel 88,039 87,566 80,673 72,868 71,673 Capital Outlay 87,806 943,955 3,412,380 894,012 67,822 Government Aid 299,123 76,269 6,069 67,622 97,130 Indian Affairs, Commission on 9,797,192 7,465,828 5,830,116 Personal Services 159,460 155,979 180,194 177,325 141,266 Operating Expenses 19,493 21,631 14,301 18,089 53,021 Travel 11,351 8,813 5,779 1,011 4,351 Capital Outlay 2,595 14,589 2,887 Government Aid 190,304 189,018 200,274 211,014 201,525 Industrial Relations, Commission of Personal Services 199,763 252,511 222,172 230,324 237,50		2,619,232,450	2,702,428,939	2,832,664,454	2,805,759,315	2,818,798,433
Operating Expenses 1,750,478 1,819,191 1,897,121 2,206,356 1,629,294 Travel 88,039 87,566 80,673 72,868 71,673 Capital Outlay 87,806 943,955 3,412,380 894,012 67,822 Government Aid 299,123 76,269 6,069 67,622 97,130 Indian Affairs, Commission on 6,188,885 7,149,812 9,797,192 7,465,828 5,830,116 Indian Affairs, Commission on Personal Services 159,460 155,979 180,194 177,325 141,266 Operating Expenses 19,493 21,631 14,301 18,089 53,021 Travel 11,351 8,813 5,779 1,011 4,351 Capital Outlay 2,595 14,589 2,887 Industrial Relations, Commission of 190,304 189,018 200,274 211,014 201,525 Industrial Relations, Commission of 252,511 222,172 230,324 237,508 Operating Expenses 32,558 49,780	Historical Society, Nebraska State					
Travel Capital Outlay 88,039 87,566 80,673 72,868 71,673 Capital Outlay 87,806 943,955 3,412,380 894,012 67,822 Government Aid 299,123 76,269 6,069 67,622 97,130 Indian Affairs, Commission on Personal Services 159,460 155,979 180,194 177,325 141,266 Operating Expenses 19,493 21,631 14,301 18,089 53,021 Travel 11,351 8,813 5,779 1,011 4,351 Capital Outlay 2,595 190,304 189,018 200,274 211,014 201,525 Industrial Relations, Commission of Personal Services 199,763 252,511 222,172 230,324 237,508 Operating Expenses 32,558 49,780 35,016 40,942 46,249 Travel 7,366 10,576 6,053 5,212 3,905 Capital Outlay 1,824 1,491 2,624		3,963,439	4,222,831	4,400,949	4,224,970	3,964,197
Capital Outlay 87,806 943,955 3,412,380 894,012 67,822 Government Aid 299,123 76,269 6,069 67,622 97,130 Indian Affairs, Commission on Personal Services 159,460 155,979 180,194 177,325 141,266 Operating Expenses 19,493 21,631 14,301 18,089 53,021 Travel Capital Outlay 11,351 8,813 5,779 1,011 4,351 Capital Outlay 2,595 2,595 141,589 2,887 Industrial Relations, Commission of Personal Services 199,763 252,511 222,172 230,324 237,508 Operating Expenses 32,558 49,780 35,016 40,942 46,249 Travel 7,366 10,576 6,053 5,212 3,905 Capital Outlay 1,824 1,491 2,624						1,629,294
Government Aid 299,123 76,269 6,069 67,622 97,130 6,188,885 7,149,812 9,797,192 7,465,828 5,830,116 Indian Affairs, Commission on Personal Services 159,460 155,979 180,194 177,325 141,266 Operating Expenses 19,493 21,631 14,301 18,089 53,021 Travel 11,351 8,813 5,779 1,011 4,351 Capital Outlay 2,595 145,889 2,887 Government Aid 190,304 189,018 200,274 211,014 201,525 Industrial Relations, Commission of Personal Services 199,763 252,511 222,172 230,324 237,508 Operating Expenses 32,558 49,780 35,016 40,942 46,249 Travel 7,366 10,576 6,053 5,212 3,905 Capital Outlay 1,824 1,491 2,624 3,905						
Indian Affairs, Commission on Personal Services 159,460 155,979 180,194 177,325 141,266 Operating Expenses 19,493 21,631 14,301 18,089 53,021 Travel 11,351 8,813 5,779 1,011 4,351 Capital Outlay 2,595 Government Aid 190,304 189,018 200,274 211,014 201,525 Industrial Relations, Commission of Personal Services 199,763 252,511 222,172 230,324 237,508 Operating Expenses 32,558 49,780 35,016 40,942 46,249 Travel 7,366 10,576 6,053 5,212 3,905 Capital Outlay 1,824 1,491 2,624	· · · · · · · · · · · · · · · · · · ·					
Indian Affairs, Commission on 159,460 155,979 180,194 177,325 141,266 Operating Expenses 19,493 21,631 14,301 18,089 53,021 Travel 11,351 8,813 5,779 1,011 4,351 Capital Outlay 2,595 14,589 2,887 Government Aid 190,304 189,018 200,274 211,014 201,525 Industrial Relations, Commission of Personal Services 199,763 252,511 222,172 230,324 237,508 Operating Expenses 32,558 49,780 35,016 40,942 46,249 Travel 7,366 10,576 6,053 5,212 3,905 Capital Outlay 1,824 1,491 2,624 1,524 1,491 2,624	Government Ald					
Personal Services 159,460 155,979 180,194 177,325 141,266 Operating Expenses 19,493 21,631 14,301 18,089 53,021 Travel 11,351 8,813 5,779 1,011 4,351 Capital Outlay 2,595 14,589 2,887 Government Aid 190,304 189,018 200,274 211,014 201,525 Industrial Relations, Commission of Personal Services 199,763 252,511 222,172 230,324 237,508 Operating Expenses 32,558 49,780 35,016 40,942 46,249 Travel 7,366 10,576 6,053 5,212 3,905 Capital Outlay 1,824 1,491 2,624 3,905		0,100,003	1,140,012	9,737,132	7,400,020	3,030,110
Operating Expenses 19,493 21,631 14,301 18,089 53,021 Travel 11,351 8,813 5,779 1,011 4,351 Capital Outlay 2,595 14,589 2,887 Government Aid 190,304 189,018 200,274 211,014 201,525 Industrial Relations, Commission of Personal Services 199,763 252,511 222,172 230,324 237,508 Operating Expenses 32,558 49,780 35,016 40,942 46,249 Travel 7,366 10,576 6,053 5,212 3,905 Capital Outlay 1,824 1,491 2,624 1,2624 1,2624	,					
Travel Capital Outlay Government Aid 11,351 8,813 5,779 1,011 4,351 Industrial Relations, Commission of Personal Services Operating Expenses 199,763 252,511 222,172 230,324 237,508 Operating Expenses 32,558 49,780 35,016 40,942 46,249 Travel Travel Capital Outlay 1,824 1,491 2,624 2,521 3,905						
Capital Outlay Government Aid 2,595 14,589 2,887 190,304 189,018 200,274 211,014 201,525 Industrial Relations, Commission of Personal Services 199,763 252,511 222,172 230,324 237,508 Operating Expenses 32,558 49,780 35,016 40,942 46,249 Travel 7,366 10,576 6,053 5,212 3,905 Capital Outlay 1,824 1,491 2,624 1,2624 1,2624						
Government Aid 14,589 2,887 190,304 189,018 200,274 211,014 201,525 Industrial Relations, Commission of Personal Services 199,763 252,511 222,172 230,324 237,508 Operating Expenses 32,558 49,780 35,016 40,942 46,249 Travel 7,366 10,576 6,053 5,212 3,905 Capital Outlay 1,824 1,491 2,624 24		11,351		5,779	1,011	4,351
Industrial Relations, Commission of Personal Services Personal Services 199,763 252,511 222,172 230,324 237,508 Operating Expenses 32,558 49,780 35,016 40,942 46,249 Travel 7,366 10,576 6,053 5,212 3,905 Capital Outlay 1,824 1,491 2,624	· ·		2,000		14,589	2,887
Personal Services 199,763 252,511 222,172 230,324 237,508 Operating Expenses 32,558 49,780 35,016 40,942 46,249 Travel 7,366 10,576 6,053 5,212 3,905 Capital Outlay 1,824 1,491 2,624		190,304	189,018	200,274	211,014	201,525
Personal Services 199,763 252,511 222,172 230,324 237,508 Operating Expenses 32,558 49,780 35,016 40,942 46,249 Travel 7,366 10,576 6,053 5,212 3,905 Capital Outlay 1,824 1,491 2,624	Industrial Deletions Commission of					
Operating Expenses 32,558 49,780 35,016 40,942 46,249 Travel 7,366 10,576 6,053 5,212 3,905 Capital Outlay 1,824 1,491 2,624		100 762	252 514	222 172	220 224	227 500
Travel 7,366 10,576 6,053 5,212 3,905 Capital Outlay 1,824 1,491 2,624						
Capital Outlay 1,824 1,491 2,624						
241,511 314,358 265,865 276,478 287,662					-,-· -	
		241,511	314,358	265,865	276,478	287,662

AGENCY	2008	2009	2010	2011	2012
Insurance, Department of					
Personal Services	6,458,913	7,000,428	7,769,928	7,530,084	7,193,248
Operating Expenses	9,772,819	16,551,614	10,983,586	7,667,790	13,158,367
Travel	269,457	370,230	271,840	307,172	332,443
Capital Outlay	16,848	1,971			
	16,518,037	23,924,243	19,025,354	15,505,046	20,684,058
Investment Council, Nebraska					
Personal Services	588,318	544,640	650,710	822,507	912,225
Operating Expenses	967,295	1,227,338	1,372,087	1,408,075	1,414,492
Travel	30,471	24,696	12,729	18,853	21,946
Capital Outlay				18,183	
	1,586,084	1,796,674	2,035,526	2,267,618	2,348,663
Labor, Department of					
Personal Services	24,157,380	22,760,279	26,959,598	25,759,869	22,226,928
Operating Expenses	10,190,502	6,322,610	8,714,782	12,527,652	15,029,305
Travel	538,978	451,232	453,170	414,652	481,999
Capital Outlay	1,196,099	228,988	1,646,475	573,009	318,619
Government Aid	6,444,661	6,045,639	9,649,364	7,937,712	10,229,392
	42,527,620	35,808,748	47,423,389	47,212,894	48,286,243
Land Surveyors, State					
Board of Examiners for	40.400	40.000	45 400	45.000	44.070
Operating Expenses Travel	19,192 3,845	16,030 3,145	15,138 3,419	15,033 2,169	14,376 2,993
Traver	23,037	19,175	18,557	17,202	17,369
	23,037	19,175	10,557	17,202	17,509
Landscape Architects, State Board of Operating Expenses	17,298	16,355	17,377	19,811	21,359
Travel	1,257	1,024	1,248	19,611	21,339
Travel	18,555	17,379	18,625	19,825	21,359
	10,000	17,070	10,020	10,020	21,000
Legislative Council					
Personal Services	14,254,172	15,059,927	15,967,337	15,254,859	14,898,288
Operating Expenses	1,560,434	2,048,880	1,459,328	1,512,218	1,282,591
Travel	629,933	761,444	611,580	636,757	643,703
Capital Outlay	160,230	375,877	108,251	123,804	350,035
	16,604,769	18,246,128	18,146,496	17,527,638	17,174,617
Library Commission, Nebraska					
Personal Services	2,336,863	2,293,641	2,618,009	2,633,167	2,548,051
Operating Expenses	709,782	676,349	672,462	666,037	900,942
Travel	132,426	69,521	42,628	44,313	89,663
Capital Outlay Government Aid	100,123 2,443,275	107,823 2,349,514	73,178 1,967,194	59,878 2,390,066	49,023 2,922,364
Government Ald	5,722,469	5,496,848	5,373,471	5,793,461	6,510,043
	5,122,403	0,400,040	0,010,411	5,7 35,401	0,010,043
Lieutenant Governor	405 000	105.000	100.000	100.000	445 470
Personal Services	125,306	125,686	120,026	120,628	115,470
	125,306 5,808 14,040	125,686 6,475 13,030	120,026 5,548 9,925	120,628 6,332 11,621	115,470 5,136 9,815

Mexican-Americans, Commission on Personal Services 160,046 169,223 122,881 163,881 151,477 Operating Expenses 38,076 21,865 34,323 25,813 27,275 Travel 14,869 11,418 12,562 8,427 13,348 Capital Outlay 212,991 202,506 171,237 198,121 192,100 Military, Department of Personal Services 7,813,592 8,230,245 9,203,818 8,940,415 9,543,392 Operating Expenses 13,868,948 13,369,640 27,982,041 28,782,119 32,094,985 Travel 401,929 408,245 36,2876 311,743 531,261 Capital Outlay 17,258,616 16,442,259 4,789,414 14,515,465 89,778 Government Aid 78,895,241 52,196,033 31,996,208 38,627,402 49,631,931 Motor Vehicle Industry Licensing 80,642 74,314,357 91,177,144 92,669,348 Motor Vehicles, Department of 86,320 498,001 536,758 515,345 570,749	AGENCY	2008	2009	2010	2011	2012
Personal Services	Liquor Control Commission, Nebraska					
Operating Expenses 199,985 234,909 218,244 221,731 194,877 Travel 1,559 24,462 17,031 12,827 18,187 Capital Outlay 1,559 3 934,277 969,042 916,944 907,294 Mexican-Americans, Commission on Personal Services 160,046 169,223 122,881 163,881 151,477 Operating Expenses 38,076 21,865 34,323 25,613 72,757 Travel 1,4869 11,418 1,451 1,451 192,100 Military, Department of 212,991 202,506 171,237 198,121 192,100 Personal Services 7,813,592 8,200,415 9,203,818 8,940,415 9,543,322 Operating Expenses 13,886,948 13,380,640 27,982,041 28,762,119 30,209,958 Tavel 401,929 400,245 362,876 311,743 53,261 Capital Outlay 17,258,616 164,422 74,314,357 91,177,144 32,669,348 Motor Vehicle In	•	647,544	674,906	733,767	682,386	689,964
Capital Outlay	Operating Expenses	199,985	234,909	218,244		
Mexican-Americans, Commission on Personal Services 160,046 169,223 122,881 163,881 151,477 Operating Expenses 38,076 21,865 34,323 25,813 27,275 Travel 14,869 11,418 12,562 8,427 13,348 Capital Outlay 212,991 202,506 171,237 198,121 192,100 Military, Department of Personal Services 7,813,592 8,230,245 9,203,818 8,940,415 9,543,392 Operating Expenses 13,868,948 13,369,640 27,982,041 28,782,119 32,094,985 Travel 401,929 408,245 362,876 311,743 531,261 Capital Outlay 17,258,616 16,442,259 4,789,414 14,515,465 867,788 Government Aid 78,985,241 52,196,033 31,996,208 38,627,402 49,631,951 Motor Vehicle Industry Licensing 80,644,22 74,314,357 91,177,144 92,669,348 Motor Vehicle Industry Licensing 80,255 73,865 75,718 77,992 <td< td=""><td>Travel</td><td>14,505</td><td>24,462</td><td>17,031</td><td>12,827</td><td>18,104</td></td<>	Travel	14,505	24,462	17,031	12,827	18,104
Mexican-Americans, Commission on Personal Services 160,046 169,223 122,881 163,881 151,477 157,477	Capital Outlay	1,559				4,339
Personal Services 160,046 169,223 122,881 183,881 151,477 Operating Expenses 38,076 21,865 34,323 25,813 22,275 Travel 14,869 11,418 12,582 8,427 13,348 Capital Outlay 212,991 202,506 171,237 198,121 192,100 Military, Department of Personal Services 7,813,592 8,230,245 9,203,818 8,940,415 9,543,392 Operating Expenses 13,686,948 13,369,640 27,982,041 28,782,119 32,094,985 Travel 401,929 408,245 362,876 311,743 531,261 Capital Outlay 17,285,616 16,442,259 4,769,414 4,151,645 867,706 Government Aid 79,895,241 52,196,033 31,996,208 38,627,402 49,631,951 41,956 61,958 6		863,593	934,277	969,042	916,944	907,294
Personal Services 160,046 169,223 122,881 183,881 151,477 Operating Expenses 38,076 21,865 34,323 25,813 22,275 Travel 14,869 11,418 12,582 8,427 13,348 Capital Outlay 212,991 202,506 171,237 198,121 192,100 Military, Department of Personal Services 7,813,592 8,230,245 9,203,818 8,940,415 9,543,392 Operating Expenses 13,686,948 13,369,640 27,982,041 28,782,119 32,094,985 Travel 401,929 408,245 362,876 311,743 531,261 Capital Outlay 17,285,616 16,442,259 4,769,414 4,151,645 867,706 Government Aid 79,895,241 52,196,033 31,996,208 38,627,402 49,631,951 41,956 61,958 6	Mexican-Americans, Commission on					
Operating Expenses 38,076 21,865 34,323 25,813 27,275 Travel 14,869 11,418 12,582 8,427 13,348 Capital Outlay 212,991 202,506 171,237 198,121 192,100 Military, Department of Personal Services 7,813,592 8,230,245 9,203,818 8,940,415 9,543,392 Operating Expenses 13,686,948 13,369,640 27,982,041 28,782,119 32,094,958 Travel 401,929 408,245 362,876 311,743 531,281 Capital Outlay 17,258,616 16,442,259 4,769,414 14,515,465 867,286 Government Aid 79,895,241 52,196,033 31,996,208 38,627,402 49,631,951 Motor Vehicle Industry Licensing 110,956,326 90,646,422 74,314,357 91,177,144 92,669,348 Motor Vehicle Industry Licensing 20,000,000 49,8001 536,758 515,345 570,749 Board, Nebraska 20,000,000 49,8001 536,758 515,345 570,749		160,046	169,223	122,881	163,881	151,477
Travel Capital Outlay 11,486 11,418 12,582 8,427 13,348 Capital Outlay 212,991 202,506 171,237 198,121 192,100 Military, Department of Personal Services 7,813,592 8,230,245 9,203,818 8,940,415 9,543,392 Operating Expenses 13,686,948 13,369,640 27,982,041 28,782,119 32,094,985 Travel 401,929 408,245 362,876 311,173 531,261 Capital Outlay 17,285,616 16,442,259 4,789,414 14,515,465 867,786 Government Aid 79,895,241 52,196,033 31,996,208 38,627,402 49,631,951 Motor Vehicle Industry Licensing Board, Nebraska Personal Services 508,280 498,001 536,758 515,345 570,749 Derating Expenses 508,280 498,001 536,758 515,345 570,749 Operating Expenses 60,280 49,890 39,360 46,629 46,594 Capital Outlay 46,320 49,589 39,389		,	,		,	
Military, Department of Personal Services 7,813,592 8,230,245 9,203,818 8,940,415 9,543,392 0,973,000 0,973,						
Military, Department of Personal Services 7,813,592 8,230,245 9,203,818 8,940,415 9,543,392 0,999 attempted 2,999 attemp					-,	
Personal Services		212,991	202,506	171,237	198,121	192,100
Departing Expenses						
Travel 401,929 408,245 362,876 311,743 531,281 Capital Outlay 17,258,616 16,442,259 4,769,414 14,515,465 867,786 Government Aid 79,895,241 52,196,033 31,996,208 38,627,402 49,631,951 Motor Vehicle Industry Licensing 119,056,326 90,646,422 74,314,357 91,177,144 92,669,348 Motor Vehicle Industry Licensing 80ard, Nebraska 8 8 867,098 69,255 73,865 75,718 71,978 Personal Services 67,098 69,255 73,865 75,718 71,978 Travel 46,320 49,893 39,360 46,629 46,584 Capital Outlay 621,698 618,841 649,983 637,692 689,311 Motor Vehicles, Department of Personal Services 9,006,599 8,978,934 1,016,020 9,820,499 9,674,977 Operating Expenses 8,867,300 8,804,378 9,695,240 15,503,370 11,947,698 Travel 354,620 314,346		7,813,592	8,230,245	9,203,818	8,940,415	9,543,392
Capital Outlay		13,686,948	13,369,640	27,982,041	28,782,119	32,094,958
Motor Vehicle Industry Licensing Board, Nebraska Personal Services Se			408,245		311,743	
Motor Vehicle Industry Licensing Board, Nebraska Personal Services 508,280 498,001 536,758 515,345 570,749 Operating Expenses 67,098 69,255 73,865 75,718 71,978 Travel 46,320 49,589 39,360 46,629 46,584 Capital Outlay 621,698 618,841 649,983 637,692 689,311 Motor Vehicles, Department of Personal Services 9,006,599 8,978,934 10,016,020 9,820,499 9,674,977 Operating Expenses 8,867,300 8,804,378 9,695,240 15,503,370 11,947,698 Travel 354,620 314,346 311,630 255,475 245,042 Capital Outlay 48,959 190,499 115,741 387,015 36,794 Ocerament Aid 4,208,009 5,073,213 259,879 218,655 106,697 Capital Outlay 48,959 390,499 115,741 387,015 36,794 Ocerament Aid 4,208,009 5,073,213 259,879 218,655 106,697 Capital Outlay 9,453,73 4,457,255 2,841,978 2,308,723 2,234,555 Travel 376,935 358,470 273,996 264,975 330,821 Capital Outlay 97,346 115,569 116,758 92,300 79,208 Government Aid 10,434,541 13,077,063 10,873,127 9,557,680 8,372,500 Capital Outlay 97,346 115,569 116,758 92,300 79,208 Government Aid 10,434,541 13,077,063 10,873,127 9,557,680 8,372,500 Capital Outlay 97,346 115,569 116,758 92,300 79,208 Government Aid 10,434,541 13,077,063 10,873,127 9,557,680 8,372,500 Capital Outlay 97,346 115,569 116,758 92,300 79,208 Government Aid 10,434,541 13,077,063 10,873,127 9,557,680 8,372,500 Capital Outlay 97,346 115,569 116,758 92,300 79,208 Government Aid 10,434,541 13,077,063 10,873,127 9,557,680 8,372,500 Capital Outlay 97,346 14,116 15,440 14,040 17,807 12,887 Capital Outlay 6,820 48,931 14,040 17,807 12,887 Capital Outlay 6,820 48,931 14,040 17,807 12,887 Capital Outlay 6,820 48,931 18,000 17,807 12,887 Capital Outlay 6,820 48,931 18,000 17,807 12,887 Capital Outlay 6,820 48,931 18,00	· · · · · · · · · · · · · · · · · · ·					
Motor Vehicle Industry Licensing Board, Nebraska Personal Services 508,280 498,001 536,758 515,345 570,749 Operating Expenses 67,098 69,255 73,865 75,718 71,978 Travel 46,320 49,589 39,360 46,629 46,584 Capital Outlay 621,698 618,841 649,983 637,692 689,311 Motor Vehicles, Department of Personal Services 9,006,599 8,978,934 10,016,020 9,820,499 9,674,977 Operating Expenses 8,867,300 8,804,378 9,695,240 15,503,370 11,947,698 Travel 354,620 314,346 311,630 255,475 245,042 Capital Outlay 48,959 190,499 115,741 387,015 36,794 Government Aid 4,208,009 5,073,213 259,879 218,655 106,697 22,485,487 23,361,370 20,398,510 26,185,014 22,011,208 Operating Expenses 1,940,537 4,457,255 2,841,978 2,308,723 2,234,555 Travel 376,935 358,470 273,996 264,975 330,821 Capital Outlay 97,346 115,569 116,758 92,300 79,208 Government Aid 10,434,541 13,077,063 10,873,127 9,557,680 8,372,500 Operating Expenses 1,940,537 4,457,255 2,841,978 2,308,723 2,234,555 Travel 376,935 358,470 273,996 264,975 330,821 Capital Outlay 97,346 115,569 116,758 92,300 79,208 Government Aid 10,434,541 13,077,063 10,873,127 9,557,680 8,372,500 Operating Expenses 1,940,537 1,940,637 1,940	Government Aid	79,895,241	52,196,033	31,996,208	38,627,402	49,631,951
Board, Nebraska		119,056,326	90,646,422	74,314,357	91,177,144	92,669,348
Personal Services	, ,					
Operating Expenses Travel 67,098 46,320 49,589 39,360 46,629 46,584 75,718 71,978 71,978 71,978 72,000 46,629 46,584 71,978 72,000 46,629 46,684 71,978 72,000 46,684 72,000 46,629 46,684 71,978 72,000 46,684 72,000 46,682 72,000 46,682 71,978 72,000 46,682 72,000 46,682 71,978 72,000 72						
Travel Capital Outlay 46,320 (1,996) 49,589 (1,996) 39,360 (4,629) 46,629 (4,628) 46,844 (2,983) 46,629 (4,628) 46,844 (2,983) 46,629 (4,628) 46,848 (4,629) 46,849 (4,983) 637,692 (6,89,311) Motor Vehicles, Department of Personal Services 9,006,599 (8,978,934) 10,016,020 (9,820,499) 9,674,977 0.674,972 0.674,972 0.674,972 0.674,972 0.674,972 0.674,972 0.674,972 0.674,972 0.674,972 0.674,972 0.674,972 0.674,972 0.674,972 0.674,972 0.674,9				,		,
Capital Outlay 1,996 621,698 618,841 649,983 637,692 689,311 Motor Vehicles, Department of Personal Services 9,006,599 8,978,934 10,016,020 9,820,499 9,674,977 Operating Expenses 8,867,300 8,804,378 9,695,240 15,503,370 11,947,698 Travel 354,620 314,346 311,630 255,475 245,042 Capital Outlay 48,959 190,499 115,741 387,015 36,794 Government Aid 4,208,009 5,073,213 259,879 218,655 106,697 Natural Resources, Department of Personal Services 6,111,459 6,291,789 6,878,070 6,909,662 6,958,538 Operating Expenses 1,940,537 4,457,255 2,841,978 2,308,723 2,234,555 Travel 376,935 358,470 273,996 264,975 330,821 Capital Outlay 97,346 115,569 116,758 92,300 79,208 Government Aid 10,434,541 13,077,063 10,873,127 9,557,680	· · · · · · · · · · · · · · · · · · ·		,		,	
Motor Vehicles, Department of 621,698 618,841 649,983 637,692 689,311 Motor Vehicles, Department of Personal Services 9,006,599 8,978,934 10,016,020 9,820,499 9,674,977 Operating Expenses 8,867,300 8,804,378 9,695,240 15,503,370 11,947,698 Travel 354,620 314,346 311,630 255,475 245,042 Capital Outlay 48,959 190,499 115,741 387,015 36,794 Government Aid 4,208,009 5,073,213 259,879 218,655 106,697 Valual Resources, Department of Personal Services 6,111,459 6,291,789 6,878,070 6,909,662 6,958,538 Operating Expenses 1,940,537 4,457,255 2,841,978 2,308,723 2,234,555 Travel 376,935 358,470 273,996 264,975 330,821 Capital Outlay 97,346 115,569 116,758 92,300 79,208 Government Aid 10,434,541 13,077,063 10,873,127 9,557,680 8,3		46,320	,	39,360	46,629	46,584
Motor Vehicles, Department of Personal Services 9,006,599 8,978,934 10,016,020 9,820,499 9,674,977 Operating Expenses 8,867,300 8,804,378 9,695,240 15,503,370 11,947,698 Travel 354,620 314,346 311,630 255,475 245,042 Capital Outlay 49,959 190,499 115,741 387,015 36,794 Government Aid 4,208,009 5,073,213 259,879 218,655 106,697 Natural Resources, Department of 22,485,487 23,361,370 20,398,510 26,185,014 22,011,208 Natural Resources, Department of Personal Services 6,111,459 6,291,789 6,878,070 6,909,662 6,958,538 Operating Expenses 1,940,537 4,457,255 2,841,978 2,308,723 2,234,555 Travel 376,935 358,470 273,996 264,975 330,821 Capital Outlay 97,346 115,569 116,758 92,300 79,208 Government Aid 10,434,541 13,077,063 10,873,127	Capital Outlay	621 698		649 983	637 692	689 311
Personal Services 9,006,599 8,978,934 10,016,020 9,820,499 9,674,977 Operating Expenses 8,867,300 8,804,378 9,695,240 15,503,370 11,947,698 Travel 354,620 314,346 311,630 255,475 245,042 Capital Outlay 48,959 190,499 115,741 387,015 36,794 Government Aid 4,208,009 5,073,213 259,879 218,655 106,697 Natural Resources, Department of Personal Services 6,111,459 6,291,789 6,878,070 6,909,662 6,958,538 Operating Expenses 1,940,537 4,457,255 2,841,978 2,308,723 2,234,555 Travel 376,935 358,470 273,996 264,975 330,821 Capital Outlay 97,346 115,569 116,758 92,300 79,208 Government Aid 10,434,541 13,077,063 10,873,127 9,557,680 8,372,500 Oil and Gas Conservation Commission, Nebraska Personal Services 475,026 481,485 545,826 528,		021,000	010,041	040,300	007,002	000,011
Operating Expenses 8,867,300 8,804,378 9,695,240 15,503,370 11,947,698 Travel 354,620 314,346 311,630 255,475 245,042 Capital Outlay 48,959 190,499 115,741 387,015 36,794 Government Aid 4,208,009 5,073,213 259,879 218,655 106,697 Natural Resources, Department of Personal Services 6,111,459 6,291,789 6,878,070 6,909,662 6,958,538 Operating Expenses 1,940,537 4,457,255 2,841,978 2,308,723 2,234,555 Travel 376,935 358,470 273,996 264,975 330,821 Capital Outlay 97,346 115,569 116,758 92,300 79,208 Government Aid 10,434,541 13,077,063 10,873,127 9,557,680 8,372,500 Oil and Gas Conservation Commission, Nebraska Personal Services 475,026 481,485 545,826 528,846 539,692 Operating Expenses 106,532 102,304 90,998 83,799	• •					
Travel 354,620 314,346 311,630 255,475 245,042 Capital Outlay 48,959 190,499 115,741 387,015 36,794 Government Aid 4,208,009 5,073,213 259,879 218,655 106,697 Natural Resources, Department of Personal Services 6,111,459 6,291,789 6,878,070 6,909,662 6,958,538 Operating Expenses 1,940,537 4,457,255 2,841,978 2,308,723 2,234,555 Travel 376,935 358,470 273,996 264,975 330,821 Capital Outlay 97,346 115,569 116,758 92,300 79,208 Government Aid 10,434,541 13,077,063 10,873,127 9,557,680 8,372,500 Oil and Gas Conservation Commission, Nebraska Personal Services 475,026 481,485 545,826 528,846 539,692 Operating Expenses 106,532 102,304 90,998 83,799 94,117 Travel 14,116 15,440 10,400 17,807 12,887 <td></td> <td></td> <td></td> <td></td> <td></td> <td></td>						
Capital Outlay 49,959 190,499 115,741 387,015 36,794 Government Aid 4,208,009 5,073,213 259,879 218,655 106,697 Natural Resources, Department of Personal Services 6,111,459 6,291,789 6,878,070 6,909,662 6,958,538 Operating Expenses 1,940,537 4,457,255 2,841,978 2,308,723 2,234,555 Travel 376,935 358,470 273,996 264,975 330,821 Capital Outlay 97,346 115,569 116,758 92,300 79,208 Government Aid 10,434,541 13,077,063 10,873,127 9,557,680 8,372,500 Oil and Gas Conservation Commission, Nebraska Personal Services 475,026 481,485 545,826 528,846 539,692 Operating Expenses 106,532 102,304 90,998 83,799 94,117 Travel 14,116 15,440 10,400 17,807 12,887 Capital Outlay 6,820 48,091 18,000 28,688						
Government Aid 4,208,009 5,073,213 259,879 218,655 106,697 22,485,487 23,361,370 20,398,510 26,185,014 22,011,208 Natural Resources, Department of Personal Services 6,111,459 6,291,789 6,878,070 6,909,662 6,958,538 Operating Expenses 1,940,537 4,457,255 2,841,978 2,308,723 2,234,555 Travel 376,935 358,470 273,996 264,975 330,821 Capital Outlay 97,346 115,569 116,758 92,300 79,208 Government Aid 10,434,541 13,077,063 10,873,127 9,557,680 8,372,500 Oil and Gas Conservation Commission, Nebraska 24,300,146 20,983,929 19,133,340 17,975,622 Oil and Gas Conservation Services 475,026 481,485 545,826 528,846 539,692 Operating Expenses 106,532 102,304 90,998 83,799 94,117 Travel 14,116 15,440 10,400 17,807 12,887 Capital Outla						
Natural Resources, Department of Personal Services 6,111,459 6,291,789 6,878,070 6,909,662 6,958,538 Operating Expenses 1,940,537 4,457,255 2,841,978 2,308,723 2,234,555 Travel 376,935 358,470 273,996 264,975 330,821 Capital Outlay 97,346 115,569 116,758 92,300 79,208 Government Aid 10,434,541 13,077,063 10,873,127 9,557,680 8,372,500 Oil and Gas Conservation Commission, Nebraska Personal Services 475,026 481,485 545,826 528,846 539,692 Operating Expenses 106,532 102,304 90,998 83,799 94,117 Travel 14,116 15,440 10,400 17,807 12,887 Capital Outlay 6,820 48,091 18,000 28,688						
Personal Services 6,111,459 6,291,789 6,878,070 6,909,662 6,958,538 Operating Expenses 1,940,537 4,457,255 2,841,978 2,308,723 2,234,555 Travel 376,935 358,470 273,996 264,975 330,821 Capital Outlay 97,346 115,569 116,758 92,300 79,208 Government Aid 10,434,541 13,077,063 10,873,127 9,557,680 8,372,500 Melonal Gas Conservation Commission, Nebraska Personal Services 475,026 481,485 545,826 528,846 539,692 Operating Expenses 106,532 102,304 90,998 83,799 94,117 Travel 14,116 15,440 10,400 17,807 12,887 Capital Outlay 6,820 48,091 18,000 28,688						22,011,208
Personal Services 6,111,459 6,291,789 6,878,070 6,909,662 6,958,538 Operating Expenses 1,940,537 4,457,255 2,841,978 2,308,723 2,234,555 Travel 376,935 358,470 273,996 264,975 330,821 Capital Outlay 97,346 115,569 116,758 92,300 79,208 Government Aid 10,434,541 13,077,063 10,873,127 9,557,680 8,372,500 Melonal Gas Conservation Commission, Nebraska Personal Services 475,026 481,485 545,826 528,846 539,692 Operating Expenses 106,532 102,304 90,998 83,799 94,117 Travel 14,116 15,440 10,400 17,807 12,887 Capital Outlay 6,820 48,091 18,000 28,688	Natural Passurose Department of					
Operating Expenses 1,940,537 4,457,255 2,841,978 2,308,723 2,234,555 Travel 376,935 358,470 273,996 264,975 330,821 Capital Outlay 97,346 115,569 116,758 92,300 79,208 Government Aid 10,434,541 13,077,063 10,873,127 9,557,680 8,372,500 Oil and Gas Conservation Commission, Nebraska Value Value <t< td=""><td>• •</td><td>6 111 459</td><td>6 291 789</td><td>6 878 070</td><td>6 909 662</td><td>6 958 538</td></t<>	• •	6 111 459	6 291 789	6 878 070	6 909 662	6 958 538
Travel 376,935 358,470 273,996 264,975 330,821 Capital Outlay 97,346 115,569 116,758 92,300 79,208 Government Aid 10,434,541 13,077,063 10,873,127 9,557,680 8,372,500 It specified Services 18,960,818 24,300,146 20,983,929 19,133,340 17,975,622 Oil and Gas Conservation Commission, Nebraska Personal Services 475,026 481,485 545,826 528,846 539,692 Operating Expenses 106,532 102,304 90,998 83,799 94,117 Travel 14,116 15,440 10,400 17,807 12,887 Capital Outlay 6,820 48,091 18,000 28,688						
Capital Outlay 97,346 115,569 116,758 92,300 79,208 Government Aid 10,434,541 13,077,063 10,873,127 9,557,680 8,372,500 18,960,818 24,300,146 20,983,929 19,133,340 17,975,622 Oil and Gas Conservation Commission, Nebraska Personal Services 475,026 481,485 545,826 528,846 539,692 Operating Expenses 106,532 102,304 90,998 83,799 94,117 Travel 14,116 15,440 10,400 17,807 12,887 Capital Outlay 6,820 48,091 18,000 7,807 28,688						
Government Aid 10,434,541 13,077,063 10,873,127 9,557,680 8,372,500 18,960,818 24,300,146 20,983,929 19,133,340 17,975,622 Oil and Gas Conservation Commission, Nebraska Personal Services 475,026 481,485 545,826 528,846 539,692 Operating Expenses 106,532 102,304 90,998 83,799 94,117 Travel 14,116 15,440 10,400 17,807 12,887 Capital Outlay 6,820 48,091 18,000 28,688				,		
18,960,818 24,300,146 20,983,929 19,133,340 17,975,622 Oil and Gas Conservation Commission, Nebraska Personal Services 475,026 481,485 545,826 528,846 539,692 Operating Expenses 106,532 102,304 90,998 83,799 94,117 Travel 14,116 15,440 10,400 17,807 12,887 Capital Outlay 6,820 48,091 18,000 28,688						8,372,500
Nebraska Personal Services 475,026 481,485 545,826 528,846 539,692 Operating Expenses 106,532 102,304 90,998 83,799 94,117 Travel 14,116 15,440 10,400 17,807 12,887 Capital Outlay 6,820 48,091 18,000 28,688			24,300,146		19,133,340	17,975,622
Personal Services 475,026 481,485 545,826 528,846 539,692 Operating Expenses 106,532 102,304 90,998 83,799 94,117 Travel 14,116 15,440 10,400 17,807 12,887 Capital Outlay 6,820 48,091 18,000 28,688						
Operating Expenses 106,532 102,304 90,998 83,799 94,117 Travel 14,116 15,440 10,400 17,807 12,887 Capital Outlay 6,820 48,091 18,000 28,688		475 N26	<u> 1</u> 21 125	545 826	528 846	530 602
Travel 14,116 15,440 10,400 17,807 12,887 Capital Outlay 6,820 48,091 18,000 28,688		,				
Capital Outlay 6,820 48,091 18,000 28,688						
602,494 647,320 665,224 630,452 675,384						28,688
		602,494	647,320	665,224	630,452	675,384

AGENCY	2008	2009	2010	2011	2012
Pardons, Board of					
Personal Services	649,534	684,216	708,674	708,974	724,278
Operating Expenses	36,327	31,255	42,585	53,415	43,898
Travel Capital Outlay	9,592	9,908	5,663	3,937	5,540
	695,453	725,379	756,922	766,326	773,716
Postsecondary Education,					
Coordinating Commission for					
Personal Services	1,144,951	1,124,420	1,097,382	1,115,268	1,029,539
Operating Expenses	355,511	284,055	203,825	220,843	228,831
Travel Capital Outlay	36,515 7,204	32,441 7,075	15,890 1,096	15,969	21,447 9,884
Government Aid	12,901,416	13,012,818	15,036,166	16,251,529	16,769,462
	14,445,597	14,460,809	16,354,359	17,603,609	18,059,163
Power Review Board, Nebraska					
Personal Services	202,959	216,606	241,220	238,082	250,389
Operating Expenses	75,445	56,788	49,829	95,875	206,396
Travel	12,598	11,680	12,943	12,981	9,479
Capital Outlay			1,909		
	291,002	285,074	305,901	346,938	466,264
Public Accountancy, Nebraska State Board of					
Personal Services	219,677	220,593	238,321	233,463	233,009
Operating Expenses	133,164	153,690	184,788	127,585	116,690
Travel	22,575	27,352	16,066	20,043	15,810
Capital Outlay	5,433	2,674	70	229	1,155
	380,849	404,309	439,245	381,320	366,664
Public Advocacy, Commission on					
Personal Services	813,012	842,072	875,688	875,714	858,359
Operating Expenses Travel	99,689 25,721	147,410 31,775	155,033 35,736	149,464 35,366	167,870 53,415
Capital Outlay	3,619	6,888	6,275	3,934	1,750
Government Aid	2,395,172	2,444,951	2,663,037	2,543,566	2,453,919
	3,337,213	3,473,096	3,735,769	3,608,044	3,535,313
Public Service Commission					
Personal Services	3,432,304	3,489,915	3,419,288	3,365,349	3,305,618
Operating Expenses	2,114,500	2,038,305	5,475,656	2,265,505	2,603,689
Travel	120,508	115,128	119,616	125,729	113,105
Capital Outlay	62,585	62,768	90,352	53,227	77,441
Government Aid	65,897,905	55,431,782	55,138,505	60,682,169	53,278,284
	71,627,802	61,137,898	64,243,417	66,491,979	59,378,137
Racing Commission, State		40	E4	40	, a a = a =
Personal Services	510,018	434,601	511,546	494,199	428,537
Operating Expenses	173,746	177,368	131,528	143,765	107,747
Travel Capital Outlay	69,871 2,879	64,522 2,300	65,931 2,086	58,048	65,341
Government Aid	149,709	142,877	132,770	129,012	125,206
	906,223	821,668	843,861	825,024	726,831
					· · · · · · · · · · · · · · · · · · ·

AGENCY	2008	2009	2010	2011	2012
Real Estate Appraiser Board					
Personal Services	124,841	125,911	131,206	131,570	167,735
Operating Expenses	153,557	125,576	137,328	38,116	99,620
Travel	16,123	9,565	15,338	10,881	12,791
Capital Outlay					1,330
	294,521	261,052	283,872	180,567	281,476
Real Estate Commission, State					
Personal Services	607,348	627,370	687,281	683,574	688,734
Operating Expenses	316,917	313,240	325,375	406,370	313,685
Travel	63,237	62,142	56,313	53,288	50,069
Capital Outlay	5,715	12,371	4,707	3,381	4,301
	993,217	1,015,123	1,073,676	1,146,613	1,056,789
Retirement Systems, Public Employees'					
Personal Services	2,247,616	2,363,443	2,646,130	2,547,342	2,640,741
Operating Expenses (2)	410,975,985	423,927,272	448,685,760	508,983,554	554,208,755
Travel	33,466	28,674	20,478	16,346	25,222
Capital Outlay	4,565,592	5,830,606	2,069,725	1,291,855	(132)
Government Aid	19,134,688	19,468,215	25,589,490	27,420,010	28,344,698
	436,957,347	451,618,210	479,011,583	540,259,107	585,219,284
Revenue, Department of					
Personal Services	26,881,552	27,180,428	28,980,452	26,934,281	26,137,666
Operating Expenses	44,083,081	43,252,324	44,098,133	45,028,431	49,893,677
Travel	567,644	502,155	413,976	369,075	353,288
Capital Outlay	136,707	169,448	169,782	1,291,667	968,791
Government Aid	184,614,514	192,620,114	198,122,888	202,209,020	198,655,473
	256,283,498	263,724,469	271,785,231	275,832,474	276,008,895
Roads, Department of					
Personal Services	123,903,871	131,893,978	142,014,723	135,278,924	133,537,599
Operating Expenses	108,472,451	124,018,919	109,119,614	98,062,499	114,585,208
Travel	1,090,600	925,130	813,794	783,279	868,217
Capital Outlay	344,979,545	394,281,612	360,038,656	280,967,800	353,734,935
Government Aid	55,074,402	57,841,571	53,079,337	88,505,133	86,833,421
	633,520,869	708,961,210	665,066,124	603,597,635	689,559,380
Secretary of State					
Personal Services	2,102,451	2,191,670	2,221,962	2,169,518	2,216,047
Operating Expenses	4,549,582	5,285,802	4,269,862	4,191,479	4,352,789
Travel	39,392	30,573	34,975	18,055	19,033
Capital Outlay	23,036	42,714	9,165		86,294
Government Aid	135,589	20,578	34,699	57,518	46,663
	6,850,050	7,571,337	6,570,663	6,436,570	6,720,826
State Colleges					
Personal Services	54,868,190	57,453,915	57,754,379	60,887,191	59,411,363
Operating Expenses	37,253,351	25,229,424	19,203,194	21,555,131	24,608,477
Travel	1,102,450	1,146,497	1,711,207	1,710,298	1,751,243
Capital Outlay	2,833,843	4,517,925	11,687,515	3,929,454	5,112,375
Government Aid	25,202,780	29,167,299	43,514,154	47,220,409	47,680,400
	121,260,614	117,515,060	133,870,449	135,302,483	138,563,858

AGENCY	2008	2009	2010	2011	2012
State Patrol, Nebraska	EO 44E 447	E4 000 040	F2 202 000	E4 E04 020	FF 444 204
Personal Services Operating Expenses	50,115,447 12,288,602	51,269,818 11,710,098	53,362,690 14,139,805	54,501,038 17,163,403	55,141,304 15,280,736
Travel	311,642	290,910	339,359	289,358	362,111
Capital Outlay	4,513,656	4,409,811	5,799,206	6,698,463	7,781,629
Government Aid	886,000	961,870	855,354	824,102	695,332
	68,115,347	68,642,507	74,496,414	79,476,364	79,261,112
State Treasurer					
Personal Services	2,946,524	2,974,952	2,830,127	2,592,931	2,531,125
Operating Expenses Travel	16,307,452 69,477	13,682,897 79,089	10,767,022 37,794	10,842,713 20,407	9,247,673 17,249
Capital Outlay	52,892	163,511	185,460	26,019	39,965
Government Aid	33,858,648	34,973,413	36,487,857	31,539,688	13,248,053
	53,234,993	51,873,862	50,308,260	45,021,758	25,084,065
Status of Women, Nebraska Commission on the					
Personal Services		4			
Operating Expenses	3,822	1,413			
Travel Capital Outlay	3,396 5,258	176			
Capital Cullay	12,476	1,593			
	12,470	1,000			
Supreme Court					
Personal Services	65,229,476	67,629,317	69,715,631	69,592,633	69,516,086
Operating Expenses	10,584,343	12,679,775	14,155,107	16,542,212	17,094,462
Travel Capital Outlay	1,632,526 288,489	1,387,941 233,182	1,016,558 234,505	947,572 54,946	1,184,507 6,837
Government Aid	532,500	680,000	833,250	793,997	989,253
	78,267,334	82,610,215	85,955,051	87,931,360	88,791,145
Tax Equalization and Review Commission					
Personal Services	659,010	686,381	743,442	745,123	646,632
Operating Expenses	84,401	101,439	123,490	98,275	106,198
Travel	12,123	11,270	14,491	11,121	14,855
Capital Outlay	1,996	7,682	5,239		
	757,530	806,772	886,662	854,519	767,685
Technical Community Colleges, Nebraska Coordinating Commission for					
Government Aid	84,066,476	87,266,476	86,966,256	86,758,025	86,758,025
University of Nebraska					
Personal Services	899,997,633	945,151,040	985,772,666	1,019,782,947	1,053,902,154
Operating Expenses	497,640,380	528,830,969	532,047,165	585,735,522	604,266,602
Travel	28,948,485	29,730,957	28,951,388	30,958,632	33,840,971
Capital Outlay Government Aid	164,087,598 243,776,352	209,427,735 268,231,208	226,330,607 305,640,632	158,852,063 373,125,166	164,419,800 383,269,092
Government Alu	1,834,450,448	1,981,371,909	2,078,742,458	2,168,454,330	2,239,698,619
W. 1461 B. 1161	.,55 ., 100, 110	.,55.,57.,550	2,0:0,1 12,100	2, , 10 1,000	_,,
Veterans' Affairs, Department of Personal Services	604,963	693,388	814,854	863 404	962,028
Operating Expenses	144,098	241,736	292,656	863,494 283,967	154,002
Travel	21,450	35,598	21,612	15,009	30,384
Capital Outlay		616,275	2,754,807	1,122,641	308,115
Government Aid	764,160	820,385	721,202	838,330	750,508
	1,534,671	2,407,382	4,605,131	3,123,441	2,205,037

AGENCY	2008	2009	2010	2011	2012
Wheat Development, Utilization and Marketing Board, Nebraska					
Personal Services	146,326	125,190	167,529	146,310	141,105
Operating Expenses	753,030	933,143	940,573	927,079	792,860
Travel	53,733	63,298	62,863	70,065	73,540
	953,089	1,121,631	1,170,965	1,143,454	1,007,505
Workers' Compensation Court, Nebraska					
Personal Services	3,458,918	3,639,365	3,802,174	3,887,630	3,845,895
Operating Expenses	717,685	926,870	908,308	1,896,883	1,636,508
Travel	60,233	50,909	40,700	33,557	45,636
Capital Outlay	38,786	11,253		45,506	100,655
Government Aid	1,270,756	1,226,979	1,196,363	1,073,815	1,102,681
	5,546,378	5,855,376	5,947,545	6,937,391	6,731,375
STATE TOTALS					
Personal Services	1,885,546,731	1,961,983,944	2,073,622,020	2,077,513,703	2,097,049,014
Operating Expenses (2)	1,894,966,245	1,950,138,530	1,991,497,943	2,108,321,976	2,200,921,710
Travel	49,739,192	50,728,493	48,205,443	48,639,449	54,195,114
Capital Outlay	567,249,797	665,332,540	655,743,312	503,841,218	567,816,949
Government Aid	4,314,492,703	4,508,734,169	4,821,238,955	5,063,702,831	4,957,186,277
	\$ 8,711,994,668	\$ 9,136,917,676	\$ 9,590,307,673	\$ 9,802,019,177	\$ 9,877,169,064

⁽¹⁾ Energy Agency was separated from the Governor on July 1, 2008.

⁽²⁾ Operating Expenses shown for Retirement Systems consist chiefly of payments to retirees.

SCHEDULE OF EXPENDITURES BY FUND TYPE - ALL FUNDS

AGENCY	2008	2009	2010	2011	2012
Abstracters, Board of Examiners Cash	\$ 39,001	\$ 40,495	\$ 41,538	\$ 46,991	\$ 46,288
Oddii	Ψ 33,001	ψ +0,+00	Ψ 41,330	Ψ 40,331	Ψ 40,200
Accountability and Disclosure					
Commission, Nebraska	200 700	440,400	207.470	445 400	205.440
General Cash	320,760 192,640	413,469 178,342	367,179 168,728	415,120 118,041	385,146 144,410
Casii					
	513,400	591,811	535,907	533,161	529,556
Administrative Services					
General	9,043,723	11,239,681	9,766,312	10,869,532	11,876,494
Cash	36,231,413	31,188,021	35,212,523	33,438,943	28,147,385
Construction	7,384,121	6,595,411	9,130,696	5,304,655	11,800,902
Federal	590,271	1,789,562	718,046	3,104,004	2,813,221
Revolving	147,889,197	146,196,203	158,961,278	166,910,361	172,798,494
Trust	161,120,637	171,470,358	169,672,208	174,042,787	187,194,777
	362,259,362	368,479,236	383,461,063	393,670,282	414,631,273
Aeronautics, Department of					
Cash	19,586,648	15,512,135	22,737,094	26,200,939	25,030,076
Trust	664	1,072	1,353	968	901
	19,587,312	15,513,207	22,738,447	26,201,907	25,030,977
Agriculture, Department of					
General	7,833,688	8,257,959	6,534,761	5,809,654	6,101,893
Cash	5,899,321	5,899,594	6,489,320	6,061,837	6,859,087
Federal	2,895,297	2,935,853	3,194,657	3,284,175	2,969,102
Revolving	449,278	455,987	521,411	518,640	496,466
	17,077,584	17,549,393	16,740,149	15,674,306	16,426,548
A seisculture Otata Based of					
Agriculture, State Board of	2 004 067	2.047.025	9 004 506	2 240 005	2 450 400
Cash	2,884,067	3,017,235	8,004,596	3,240,995	3,450,499
Trust			14,819,141	8,073,561	
	2,884,067	3,017,235	22,823,737	11,314,556	3,450,499
Arts Council, Nebraska					
General	1,411,703	1,517,359	1,484,177	1,441,871	1,290,330
Cash	311,907	3,086	308,620	1,226,045	325,500
Federal	700,217	750,547	961,780	916,546	875,626
	2,423,827	2,270,992	2,754,577	3,584,462	2,491,456
Attorney General					
General	8,217,335	6,547,111	5,867,408	5,578,992	6,458,182
Cash	1,179,813	1,025,797	944,416	899,674	896,662
Federal	996,617	1,140,564	1,249,826	1,295,789	1,377,852
Revolving	934,245	1,002,656	1,006,270	1,006,883	1,048,231
Trust	50,977	(42,517)	527,952	810,646	100,322
	11,378,987	9,673,611	9,595,872	9,591,984	9,881,249
Auditor of Public Accounts					
General	2,433,677	2,622,516	2,440,330	2,254,408	2,209,915
Cash	890,721	954,707	998,387	1,058,090	1,226,953
	3,324,398	3,577,223	3,438,717	3,312,498	3,436,868

AGENCY	2008	2009	2010	2011	2012
Banking and Finance, Department of					
Cash Trust	5,407,665 500,000	5,904,119	6,023,326	6,053,429	6,008,983
Trust	5,907,665	5,904,119	6,023,326	6,053,429	6,008,983
Barber Examiners, Board of					
Cash	113,547	130,534	125,870	129,562	123,911
Blind and Visually Impaired, Commission for					
General	925,981	949,339	1,047,918	1,023,439	1,005,067
Cash	92,367	97,838	73,810	77,164	80,900
Federal	3,246,133	3,657,827	3,638,789	3,694,110	3,463,460
Trust	45,867 4,310,348	40,128 4,745,132	17,556 4,778,073	32,800 4,827,513	4,549,427
	4,010,040	4,140,102	4,170,070	4,027,010	4,040,421
Brand Committee, Nebraska Cash	3,851,158	4,066,287	3,987,303	4,032,677	4,020,691
Corn Development, Utilization and Marketing Board, Nebraska					
Cash	2,789,737	3,628,532	3,417,300	3,632,692	3,736,332
Federal	256,758	201,110	151,350	42,165	-,,
	3,046,495	3,829,642	3,568,650	3,674,857	3,736,332
Correctional Services, Department of					
General	148,003,020	154,140,036	127,397,064	141,619,623	161,565,294
Cash	1,784,881	1,947,507	2,210,102	1,906,137	1,630,645
Construction	350,751	374,815			
Federal	1,079,061	760,915	34,202,560	19,842,727	1,405,447
Revolving	14,176,668	13,840,988	14,571,001	16,491,852	15,180,738
Trust	13,669,266 179,063,647	13,551,507 184,615,768	13,846,223 192,226,950	14,366,028	15,210,328 194,992,452
	179,003,047	104,013,700	192,220,930	194,226,367	194,992,402
Criminal Justice, Commission on Law Enforcement and					
General	8,726,622	12,322,708	9,955,436	11,433,849	6,234,552
Cash	672,541	733,909	1,387,370	991,723	1,248,787
Federal	7,589,912	7,477,436	8,479,607	10,064,718	11,068,168
	16,989,075	20,534,053	19,822,413	22,490,290	18,551,507
Dairy Industry Development Board, Nebraska					
Cash	1,036,396	1,147,833	1,180,184	1,163,030	1,258,571
Deaf/Hard of Hearing, Commission for the					
General	814,757	763,213	814,453	760,963	810,889
Cash	86,390 901,147	38,511 801,724	13,022 827,475	25,516 786,479	25,572 836,461
	001,111	001,721	021,110	700,170	000, 101
Ory Bean Commission					
Cash	300,786	275,913	283,794	346,848	309,427
Economic Development, Department of					
	6,355,027	6,182,156	6,325,329	5,475,723	6,109,460
General	45.000.000	00 00 : = 0 :			
Cash	15,699,372	22,004,561	16,613,184	17,059,564	
	15,699,372 16,823,255 38,877,654	22,004,561 16,353,156 44,539,873	16,613,184 21,790,283 44,728,796	17,059,564 38,465,400 61,000,687	13,055,890 29,789,111 48,954,461

AGENCY	2008	2009	2010	2011	2012
Education, State Department of					
General	966,341,944	1,048,953,694	1,051,481,283	1,019,780,739	1,024,084,084
Cash	2,532,431	6,295,158	6,466,257	5,993,174	9,974,433
Federal	300,647,358	300,076,918	410,640,878	529,936,716	424,864,378
Revolving Trust	41,694	30,603 39,367,274	37,021	27,168	161,027 39,320,169
Trust	32,231,976		36,554,976	42,633,857	
	1,301,795,403	1,394,723,647	1,505,180,415	1,598,371,654	1,498,404,091
Educational Lands and Funds, Board of					
General	302,017	333,430	332,491	332,593	303,451
Cash	8,972,245	9,656,856	10,138,866	10,802,575	11,314,300
Trust	597,235	851,655	712,709	746,912	758,050
	9,871,497	10,841,941	11,184,066	11,882,080	12,375,801
Educational Telecommunications Commission, Nebraska					
General	9,712,761	9,804,033	10,267,373	9,488,410	9,936,641
Cash	269,216	2,716,463	617,109	294,652	707,951
Construction	7,441,856	7,668,478	5,147,110	158,923	286,294
Federal	294,621	143,046	253,474	182,932	
Trust	783,552	557,598	620,249	399,971	438,406
	18,502,006	20,889,618	16,905,315	10,524,888	11,369,292
Electrical Board, Nebraska	4 400 000	4 450 500	4 400 004	4 400 445	4 404 700
Cash	1,426,368	1,450,503	1,496,681	1,489,115	1,434,732
Energy (1)					
Cash		354,211	845,041	522,088	454,749
Federal		6,787,422	17,353,645	38,106,054	36,778,763
Trust		4,176,810	3,665,870	5,203,335	10,005,868
		11,318,443	21,864,556	43,831,477	47,239,380
Engineers and Architects, Board of Examiners for Professional					
Cash	680,985	639,326	645,911	585,617	578,488
Facility and the Overline Department of					
Environmental Quality, Department of	7 205 500	6 000 000	6 740 260	0.666.044	E 4E4 000
General Cash	7,285,508 24,219,536	6,902,888 23,090,990	6,740,260 27,289,380	8,666,911 22,365,884	5,451,028 24,566,587
Federal	25,097,259	22,411,364	62,297,286	38,230,725	24,878,614
Trust	11,135,622	14,637,332	16,801,527	34,457,978	29,968,905
	67,737,925	67,042,574	113,128,453	103,721,498	84,865,134
			-, -,		
Equal Opportunity Commission					
General	1,278,422	1,358,717	1,216,032	1,201,913	1,109,476
Federal	677,937	667,811	712,854	583,796	604,448
	1,956,359	2,026,528	1,928,886	1,785,709	1,713,924
Ethanol Board, Nebraska					
Cash	482,860	435,835	537,344	547,142	465,213
	<u> </u>	· ·	· ·	· · · · · · · · · · · · · · · · · · ·	· · · ·

AGENCY	2008	2009	2010	2011	2012
Fire Marshal, State					
General	3,482,527	3,802,724	4,145,643	4,163,069	3,902,822
Cash	898,781	1,226,086	1,011,194	930,422	977,924
Federal	493,965	452,316	541,146	668,710	641,279
	4,875,273	5,481,126	5,697,983	5,762,201	5,522,025
Foster Care Review Board, State					
General	1,279,775	1,258,318	1,369,148	1,337,579	1,431,078
Cash	274		1,182		1,535
Federal	369,050	276,252	316,779	268,315	301,354
Trust	2,772	1,731	676	388	548
	1,651,871	1,536,301	1,687,785	1,606,282	1,734,515
Game and Parks Commission					
General	10,173,421	10,790,503	12,157,259	11,120,038	10,908,593
Cash	54,368,903	58,353,200	60,642,530	64,429,708	62,034,619
Federal	6,297,558	8,085,533	8,993,155	8,342,241	10,964,214
	70,839,882	77,229,236	81,792,944	83,891,987	83,907,426
Geologists, Board of					
Cash	32,045	29,063	24,801	29,684	31,119
Governor (1)					
General	1,611,003	1,649,102	1,746,798	1,640,936	1,684,164
Cash	347,599				
Federal	5,598,420				
Trust	3,985,822				
	11,542,844	1,649,102	1,746,798	1,640,936	1,684,164
Grain Sorghum Development,					
Utilization and Marketing Board					
Cash	128,215	140,540	126,096	134,083	144,883
Health and Human Services, Department of					
General	1,131,765,116	1,084,721,563	1,087,163,506	1,115,573,011	1,235,755,799
Cash	145,098,067	135,505,211	136,248,039	130,788,509	141,125,218
Construction	2,703,090	565,015	384,441		131,720
Federal	1,338,459,666	1,480,313,914	1,607,722,453	1,558,419,766	1,440,704,593
Trust	1,206,511	1,323,236	1,146,015	978,029	1,081,103
	2,619,232,450	2,702,428,939	2,832,664,454	2,805,759,315	2,818,798,433
Historical Society, Nebraska State					
General	4,036,230	4,248,411	4,393,996	4,211,688	3,855,993
Cash	782,996	890,139	1,169,091	1,381,408	1,265,800
Construction	114,838	1,037,021	3,269,755	662,068	704.077
Federal	1,233,856	937,835	960,672	1,209,917	701,677
Trust	20,965	36,406	3,678	747	6,646
	6,188,885	7,149,812	9,797,192	7,465,828	5,830,116
Indian Affairs, Commission on	100.001	400.040	000.074	400.005	450 400
General	190,304	189,018	200,274	190,895	158,428
Cash Federal				20,119	9,595 33,502
i cuciai	190,304	189,018	200,274	211,014	201,525
	190,304	56	200,214	211,014	201,323
		50			

AGENCY	2008	2009	2010	2011	2012
Industrial Relations, Commission of General	241,511	314,358	265,865	276,478	287,662
Insurance, Department of					
Cash	7,886,201	10,025,580	10,278,630	8,608,686	8,464,686
Federal	1,174,823	1,638,282	1,722,479	2,710,317	2,928,372
Trust _	7,457,013	12,260,381	7,024,245	4,186,043	9,291,000
	16,518,037	23,924,243	19,025,354	15,505,046	20,684,058
Investment Council, Nebraska					
Cash	1,586,084	1,796,674	2,035,526	2,267,618	2,348,663
Labor, Department of					
General	535,456	652,961	548,395	368,533	367,514
Cash	1,311,361	1,376,202	1,461,732	1,272,669	4,133,900
Federal	39,157,291	32,386,496	43,962,018	44,437,187	42,394,482
Trust	1,523,512	1,393,089	1,451,244	1,134,505	1,390,347
	42,527,620	35,808,748	47,423,389	47,212,894	48,286,243
Land Surveyors, State Board of Examiners for					
Cash	23,037	19,175	18,557	17,202	17,369
Landscape Architects, State Board of					
Cash	18,555	17,379	18,625	19,825	21,359
Legislative Council					
General	16,542,219	18,205,338	17,929,282	17,454,209	17,117,261
Cash	62,550	40,790	217,214	73,168	57,356
Federal				261	
	16,604,769	18,246,128	18,146,496	17,527,638	17,174,617
Library Commission, Nebraska					
General	3,740,965	3,752,241	3,870,881	3,589,724	3,237,165
Cash	163,080	222,417	193,364	337,224	607,150
Federal	1,818,095	1,518,300	1,307,327	1,865,701	2,650,709
Trust	329	3,890	1,899	812	15,019
	5,722,469	5,496,848	5,373,471	5,793,461	6,510,043
Lieutenant Governor					
General	145,154	145,191	135,499	138,581	130,421
Liquor Control Commission, Nebraska					
General	837,103	875,866	929,595	886,772	890,537
Cash	26,490	58,411	39,447	30,172	16,757
•	863,593	934,277	969,042	916,944	907,294
	· ·	· ·	· -	· ·	
Mexican-Americans, Commission on	040.004	000 500	407.470	400 404	400.400
General	212,991	202,506	167,172	198,121	192,100
Cash			4,065		
-	212,991	202,506	171,237	198,121	192,100

Construction 455,997 Federal 140,090 112,682,087 21,051 83,115,619 67,207,841 67,207,841 84,421,441 84,421,441 83,970,461 Motor Vehicle Industry Licensing Baard, Nebraska 621,698 618,841 649,983 637,692 689,31 Motor Vehicles, Department of Cash 17,622,544 17,230,073 20,077,603 25,927,897 21,543,822 Federal 4,862,943 6,131,297 320,907 257,117 467,382 Federal 4,862,943 6,131,297 320,907 257,117 467,382 Natural Resources, Department of General 14,722,582 20,654,215 18,365,761 15,187,834 15,537,833 Cash 3,488,008 3,385,615 2158,895 3,187,233 1,827,911 Cash 4,901,88 24,300,146 20,983,929 19,133,340 17,975,622 Oil and Gas Conservation Commission, Nebraska Cash 509,837 561,818 571,238 540,390 593,525 Federal 695,453 725,379 756,922 766,326 773,714 Pardons, Board of General 69	AGENCY	2008	2009	2010	2011	2012
General	Military Department of					
Cash Construction 502,933 3,094,831 2,283,129 1,065,216 1,055,816 Construction 455,967 140,000 21,061 342,23 631,325 Federal 112,662,067 83,115,619 67,207,841 84,421,441 83,970,401 Motor Vehicle Industry Licensing Beard, Nebtraska 621,698 618,841 649,983 637,692 689,311 Motor Vehicles, Department of Cash 17,622,544 17,200,073 20,077,603 25,927,897 21,543,822 Federal 4,862,943 6,131,297 23,361,370 20,398,510 261,650,014 22,011,202 Natural Resources, Department of General 14,722,552 20,654,215 18,365,761 15,187,834 15,537,833 Cash 3,038,038 3,335,415 2,188,895 3,187,233 1,827,917 Federal 14,722,552 20,654,215 18,365,761 15,187,834 15,537,833 Cash 3,038,038 3,335,415 2,188,895 3,187,233 1,827,911 Federal 14,722,552		5.435.329	4.295.882	4.822.336	5.347.764	7.011.949
Construction 455,997 Federal 140,090 112,682,087 21,051 83,115,619 67,207,841 67,207,841 84,421,441 84,421,441 83,970,461 Motor Vehicle Industry Licensing Baard, Nebraska 621,698 618,841 649,983 637,692 689,31 Motor Vehicles, Department of Cash 17,622,544 17,230,073 20,077,603 25,927,897 21,543,822 Federal 4,862,943 6,131,297 320,907 257,117 467,382 Federal 4,862,943 6,131,297 320,907 257,117 467,382 Natural Resources, Department of General 14,722,582 20,654,215 18,365,761 15,187,834 15,537,833 Cash 3,488,008 3,385,615 2158,895 3,187,233 1,827,911 Cash 4,901,88 24,300,146 20,983,929 19,133,340 17,975,622 Oil and Gas Conservation Commission, Nebraska Cash 509,837 561,818 571,238 540,390 593,525 Federal 695,453 725,379 756,922 766,326 773,714 Pardons, Board of General 69	Cash				' '	1,055,665
Motor Vehicle Industry Licensing Board, Nebraska Cash Cas	Construction	•				631,325
Motor Vehicle Industry Licensing Board, Nebraska Gel.698 Gel.698 Gel.841 Gel.998 Gel.898 G	Federal	112,662,067	83,115,619	67,207,841	84,421,441	83,970,409
Board, Nebraska G21,698	<u>-</u>	119,056,326	90,646,422	74,314,357	91,177,144	92,669,348
Motor Vehicles, Department of Cash	Motor Vehicle Industry Licensing Board, Nebraska					
Cash Federal 17,622,644 (A,862,943) (A,131,297) (A,129,177) (A,127,117) (A,127,36,132) (A,129,177) (A,129,132)	Cash	621,698	618,841	649,983	637,692	689,311
Federal 4,862,943 6,131,297 320,907 257,117 467,38/	Motor Vehicles, Department of					
Natural Resources, Department of General 14,722,582 20,654,215 18,365,761 15,187,834 15,537,837 (2ash 3,838,038 3,355,415 2,158,895 3,187,233 1,827,911 (2ash 400,198 290,516 459,273 758,273 609,877 18,960,818 24,300,146 20,983,929 19,133,340 17,975,622 (2ash 602,494 647,320 665,224 630,452 675,384 692,494 647,320 666,224 630,452 675,384 692,494 647,320 666,224 630,452 675,384 692,494 647,320 646,245 692,494 692	Cash	17,622,544	17,230,073	20,077,603	25,927,897	21,543,824
Natural Resources, Department of General 14,722,582 20,654,215 18,365,761 15,187,834 15,537,837 (28h 3,838,038 3,355,415 21,158,985 31,167,233 1,227,316 (90,877 18,962) 18,960,818 24,300,146 20,983,929 19,133,340 17,975,622 (18h 459,273 758,273 609,877 18,960,818 24,300,146 20,983,929 19,133,340 17,975,622 (18h 459,273 758,273 609,877 18,962) 19,133,340 17,975,622 (18h 459,273 758,273 609,877 18,962) 19,133,340 17,975,622 (18h 459,273 18h,960,818 24,300,146 20,983,929 19,133,340 17,975,622 (18h 459,273 18h,962) 19,133,340 15,134 18h,962,134 18h,962	Federal	4,862,943	6,131,297	320,907	257,117	467,384
General 14,722,582 20,654,215 18,365,761 15,187,834 15,537,83 Cash 3,838,038 3,355,415 2,158,895 3,187,233 1,827,315 Federal 400,198 290,516 459,273 758,273 609,877 Claim 600,818 24,300,146 20,983,929 19,133,340 17,975,622 Oil and Gas Conservation Commission, Nebraska 509,837 561,818 571,238 540,390 593,522 Federal 92,657 85,502 93,986 90,062 81,866 602,494 647,320 665,224 630,452 675,386 Pardons, Board of General 695,453 725,379 756,922 766,326 773,716 Postsecondary Education, Coordinating Commission for General 8,102,358 8,083,606 8,200,786 8,071,915 8,101,33 Cash 5,240,623 5,381,633 6,940,407 7,975,336 8,289,367 Federal 1,102,616 993,975 1,213,003 1,550,967 1,668,47 Trust 1,559 163<	_	22,485,487	23,361,370	20,398,510	26,185,014	22,011,208
General 14,722,582 20,654,215 18,365,761 15,187,834 15,537,83 Cash 3,838,038 3,355,415 2,158,895 3,187,233 1,827,315 Federal 400,198 290,516 459,273 758,273 609,877 Claim 600,818 24,300,146 20,983,929 19,133,340 17,975,622 Oil and Gas Conservation Commission, Nebraska 509,837 561,818 571,238 540,390 593,522 Federal 92,657 85,502 93,986 90,062 81,866 602,494 647,320 665,224 630,452 675,386 Pardons, Board of General 695,453 725,379 756,922 766,326 773,716 Postsecondary Education, Coordinating Commission for General 8,102,358 8,083,606 8,200,786 8,071,915 8,101,33 Cash 5,240,623 5,381,633 6,940,407 7,975,336 8,289,367 Federal 1,102,616 993,975 1,213,003 1,550,967 1,668,47 Trust 1,559 163<	Natural Resources. Department of					
Cash Federal 3,838,038 400,198 3,535,5415 290,516 2,158,895 459,273 3,187,233 758,273 1,227,9115 609,877 Oil and Gas Conservation Commission, Nebraska Cash 509,837 92,657 561,818 85,502 571,238 93,986 540,390 90,062 593,522 81,866 Federal 92,657 85,502 85,502 93,986 90,062 90,062 81,866 Pardons, Board of General 695,453 725,379 756,922 766,326 773,716 Postsecondary Education, Coordinating Commission for General 8,102,358 8,083,606 8,240,623 8,200,786 8,940,407 7,975,336 8,289,356 8,071,915 8,101,337 1,230,103 1,550,967 1,668,476 8,101,337 1,668,476 Federal 1,102,616 93,975 1,295 1,395 1,391 1,4445,597 14,460,809 16,354,359 17,603,609 17,603,609 18,059,162 18,666 18,059,162 Power Review Board , Nebraska Cash 291,002 285,074 285,074 305,901 305,901 305,901 305,901 305,901 305,901 306,662 381,320 366,662 366,662 381,320 381,	· •	14,722,582	20,654,215	18,365,761	15,187,834	15,537,832
18,960,818	Cash					1,827,918
Oil and Gas Conservation Commission, Nebraska	Federal -	400,198	290,516	459,273	758,273	609,872
Cash Federal 509,837 92,657 561,818 85,02 85,02 571,238 93,986 90,062 593,522 81,862 Pardons, Board of General 602,494 647,320 665,224 630,452 675,384 Pardons, Board of General 695,453 725,379 756,922 766,326 773,716 Postsecondary Education, Coordinating Commission for General 8,102,358 5,240,623 8,083,606 5,381,633 8,200,786 6,940,407 8,071,915 7,975,336 8,289,356 8,289,356 Federal 1,102,616 993,975 1,595 1,213,003 1,550,967 1,560,476 1,668,476 Trust 14,445,597 14,460,809 16,354,359 17,603,609 18,059,163 Power Review Board , Nebraska Cash 291,002 285,074 305,901 346,938 466,264 Public Accountancy, Nebraska State Board of Cash 380,849 404,309 439,245 381,320 366,664 Public Advocacy, Commission on Cash 3,337,213 3,473,096 3,735,769 3,608,044 3,535,312 Public Service Commission General 2,490,217 2,489,063 2,396,532 2,358,365 2,318,704 Ca	-	18,960,818	24,300,146	20,983,929	19,133,340	17,975,622
Pederal 92,657 85,502 93,986 90,062 81,866 602,494 647,320 665,224 630,452 675,386 602,494 647,320 665,224 630,452 675,386 675,386 685,224 630,452 675,386 685,224 630,452 675,386 685,224 630,452 675,386 685,224 630,452 773,716 685,224 685,224 685,386 685,386 685,286	Oil and Gas Conservation Commission, Nebraska	ì				
Pardons, Board of General 695,453 725,379 756,922 766,326 773,716 Postsecondary Education, Coordinating Commission for General 8,102,358 8,083,606 8,200,786 8,071,915 8,101,337 Cash 5,240,623 5,381,633 6,940,407 7,975,336 8,289,356 Federal 1,102,616 993,975 1,213,003 1,550,967 1,668,476 Trust 14,445,597 14,460,809 16,354,359 17,603,609 18,059,165 Power Review Board , Nebraska Cash 291,002 285,074 305,901 346,938 466,264 Public Accountancy, Nebraska State Board of Cash 3,337,213 3,473,096 3,735,769 3,608,044 3,535,313 Public Service Commission General 2,490,217 2,489,063 2,396,532 2,358,365 2,318,704 Cash 69,099,603 58,266,026 58,213,286 63,491,927 56,346,186 Federal 1,339,102 641,687 713,247 Trust 3,7982 382,809 2,294,497 66,491,979 59,378,133 Racing Commission, State Cash 906,223 821,668 843,861 825,024 726,835	Cash	509,837	561,818	571,238	540,390	593,522
Pardons, Board of General 695,453 725,379 756,922 766,326 773,716 Postsecondary Education, Coordinating Commission for General 8,102,358 8,083,606 8,200,786 8,071,915 8,101,33* Cash 5,240,623 5,381,633 6,940,407 7,975,336 8,289,356 Federal 1,102,616 993,975 1,213,003 1,550,967 1,668,476 Trust 1,595 163 5,391 14,445,597 14,460,809 16,354,359 17,603,609 18,059,163* Power Review Board , Nebraska Cash 291,002 285,074 305,901 346,938 466,264* Public Accountancy, Nebraska State Board of Cash 380,849 404,309 439,245 381,320 366,664* Public Advocacy, Commission on Cash 3,337,213 3,473,096 3,735,769 3,608,044 3,535,313* Public Service Commission General 2,490,217 2,489,063 2,396,532 2,358,365 2,318,704 (Cash 69,099,603 58,266,026 58,213,286 63,491,927 56,346,186 (Federal 1,339,102 641,687 713,247 (Trust 37,982 382,809 2,294,497 711,627,802 61,137,898 64,243,417 66,491,979 59,378,137 (Racing Commission, State Cash 906,223 821,668 843,861 825,024 726,83*	Federal	92,657	85,502	93,986	90,062	81,862
General 695,453 725,379 756,922 766,326 773,716 Postsecondary Education, Coordinating Commission for General 8,102,358 8,083,606 8,200,786 8,071,915 8,101,333 Cash 5,240,623 5,381,633 6,940,407 7,975,336 8,289,356 Federal 1,102,616 993,975 1,213,003 1,550,967 1,668,476 Trust 1,4445,597 14,460,809 16,354,359 17,603,609 18,059,163 Power Review Board , Nebraska 291,002 285,074 305,901 346,938 466,264 Public Accountancy, Nebraska State Board of Cash 380,849 404,309 439,245 381,320 366,664 Public Advocacy, Commission on Cash 3,337,213 3,473,096 3,735,769 3,608,044 3,535,313 Public Service Commission General 2,490,217 2,489,063 2,396,532 2,358,365 2,318,704 Cash 69,099,603 58,266,026 58,213,286 63,491,927 56,346,186 Federal 1,339,102 641,687 713,241		602,494	647,320	665,224	630,452	675,384
Postsecondary Education, Coordinating Commission for General 8,102,358 8,083,606 8,200,786 8,071,915 8,101,331 Cash 5,240,623 5,381,633 6,940,407 7,975,336 8,289,356 Federal 1,102,616 993,975 1,213,003 1,550,967 1,668,476 Trust 1,595 163 5,391 14,445,597 14,460,809 16,354,359 17,603,609 18,059,162 Power Review Board , Nebraska Cash 291,002 285,074 305,901 346,938 466,264 Cash 380,849 404,309 439,245 381,320 366,664 Public Advocacy, Commission on Cash 3,337,213 3,473,096 3,735,769 3,608,044 3,535,313 Public Service Commission General 2,490,217 2,489,063 2,396,532 2,358,365 2,318,704 Cash 69,099,603 58,266,026 58,213,286 63,491,927 56,346,186 Federal 1,339,102 641,687 713,241 Trust 37,982 382,809 2,294,497 Trust 71,627,802 61,137,898 64,243,417 66,491,979 59,378,137 Racing Commission, State Cash 906,223 821,668 843,861 825,024 726,837	Pardons, Board of					
Coordinating Commission for General 8,102,358 8,083,606 8,200,786 8,071,915 8,101,33° Cash 5,240,623 5,381,633 6,940,407 7,975,336 8,289,356 Federal 1,102,616 993,975 1,213,003 1,550,967 1,668,476 Trust 14,445,597 14,460,809 16,354,359 17,603,609 18,059,163 Power Review Board , Nebraska 291,002 285,074 305,901 346,938 466,264 Public Accountancy, Nebraska State Board of Cash 380,849 404,309 439,245 381,320 366,664 Public Advocacy, Commission on Cash 3,337,213 3,473,096 3,735,769 3,608,044 3,535,313 Public Service Commission 2,490,217 2,489,063 2,396,532 2,358,365 2,318,704 Cash 69,099,603 58,266,026 58,213,286 63,491,927 56,346,184 Federal 1,339,102 641,687 713,247 Trust 37,982 382,809 2,294,497 644,687 713,247 Racing	General -	695,453	725,379	756,922	766,326	773,716
General Cash 8,102,358 8,083,606 8,200,786 8,071,915 8,101,337 Cash 5,240,623 5,381,633 6,940,407 7,975,336 8,289,356 Federal 1,102,616 993,975 1,213,003 1,550,967 1,668,476 Trust 1,595 163 5,391 1,668,476 Power Review Board , Nebraska 291,002 285,074 305,901 346,938 466,264 Public Accountancy, Nebraska State Board of Cash 380,849 404,309 439,245 381,320 366,664 Public Advocacy, Commission on Cash 3,337,213 3,473,096 3,735,769 3,608,044 3,535,313 Public Service Commission General 2,490,217 2,489,063 2,396,532 2,358,365 2,318,704 Cash 69,099,603 58,266,026 58,213,286 63,491,927 56,346,186 Federal 1,339,102 641,687 713,247 Trust 37,982 382,809 2,294,497 66,491,979 59,378,133 Racing Commission, State 62,23	Postsecondary Education,					
Cash Federal 5,240,623 1,102,616 5,381,633 993,975 6,940,407 1,213,003 7,975,336 1,550,967 8,289,356 1,668,476 Trust 1,102,616 993,975 1,595 1,213,003 163 1,550,967 5,391 1,668,476 Power Review Board , Nebraska Cash 291,002 285,074 305,901 346,938 466,264 Public Accountancy, Nebraska State Board of Cash 380,849 404,309 439,245 381,320 366,664 Public Advocacy, Commission on Cash 3,337,213 3,473,096 3,735,769 3,608,044 3,535,313 Public Service Commission General 2,490,217 2,489,063 2,396,532 2,358,365 2,318,704 Cash 69,099,603 58,266,026 58,213,286 63,491,927 56,346,186 Federal 1,339,102 641,687 713,247 Trust 37,982 382,809 2,294,497 64,491,979 59,378,133 Racing Commission, State Cash 906,223 821,668 843,861 825,024 726,83	<u> </u>					
Federal Trust 1,102,616 993,975 1,213,003 1,550,967 1,668,476 1,595 163 5,391 1,668,476 1,595 163 5,391 1,668,476 1,595 163 5,391 1,668,476 1,595 163 5,391 1,668,476 1,595 163 5,391 1,668,476 1,595 163 5,391 1,668,476 1,595 163 5,391 1,603,609 18,059,163 1,659,163 1,668,476 1		· ·			· ·	
Trust 1,595 163 5,391 14,460,809 16,354,359 17,603,609 18,059,163		, ,				
Power Review Board , Nebraska Cash 291,002 285,074 305,901 346,938 466,264 Public Accountancy, Nebraska State Board of Cash 380,849 404,309 439,245 381,320 366,664 Public Advocacy, Commission on Cash 3,337,213 3,473,096 3,735,769 3,608,044 3,535,313 Public Service Commission General 2,490,217 2,489,063 2,396,532 2,358,365 2,318,704 Cash 69,099,603 58,266,026 58,213,286 63,491,927 56,346,186 Federal 1,339,102 641,687 713,247 Trust 37,982 382,809 2,294,497 Racing Commission, State Cash 906,223 821,668 843,861 825,024 726,835		1,102,616	· ·			1,668,476
Power Review Board , Nebraska Cash 291,002 285,074 305,901 346,938 466,264 Public Accountancy, Nebraska State Board of Cash Public Advocacy, Commission on Cash 3,337,213 3,473,096 3,735,769 3,608,044 3,535,313 Public Service Commission General 2,490,217 2,489,063 2,396,532 2,358,365 2,318,704 Cash 69,099,603 58,266,026 58,213,286 63,491,927 56,346,186 Federal 1,339,102 641,687 713,247 Trust 37,982 382,809 2,294,497 Racing Commission, State Cash 906,223 821,668 843,861 825,024 726,83	Trust -	14 445 507				19.050.163
Cash 291,002 285,074 305,901 346,938 466,264 Public Accountancy, Nebraska State Board of Cash 380,849 404,309 439,245 381,320 366,664 Public Advocacy, Commission on Cash 3,337,213 3,473,096 3,735,769 3,608,044 3,535,313 Public Service Commission General Cash 2,490,217 2,489,063 2,396,532 2,358,365 2,318,704 Cash General Cash 69,099,603 58,266,026 58,213,286 63,491,927 56,346,186 Federal Trust 37,982 382,809 2,294,497 641,687 713,247 Racing Commission, State Cash 906,223 821,668 843,861 825,024 726,83	-	14,445,597	14,460,809	10,334,339	17,003,009	10,039,103
Public Accountancy, Nebraska State Board of Cash 380,849 404,309 439,245 381,320 366,664 Public Advocacy, Commission on Cash 3,337,213 3,473,096 3,735,769 3,608,044 3,535,313 Public Service Commission General 2,490,217 2,489,063 2,396,532 2,358,365 2,318,704 Cash 69,099,603 58,266,026 58,213,286 63,491,927 56,346,186 Federal 1,339,102 641,687 713,247 Trust 37,982 382,809 2,294,497 Trust 37,982 382,809 2,294,497 Racing Commission, State Cash 906,223 821,668 843,861 825,024 726,837	•	291 002	285 074	305 901	346 938	466 264
Cash 380,849 404,309 439,245 381,320 366,664 Public Advocacy, Commission on Cash 3,337,213 3,473,096 3,735,769 3,608,044 3,535,313 Public Service Commission General 2,490,217 2,489,063 2,396,532 2,358,365 2,318,704 Cash 69,099,603 58,266,026 58,213,286 63,491,927 56,346,186 Federal 1,339,102 641,687 713,247 Trust 37,982 382,809 2,294,497 Racing Commission, State Cash 906,223 821,668 843,861 825,024 726,837	•	201,002	200,07 1	000,001	0.10,000	100,201
Public Advocacy, Commission on Cash 3,337,213 3,473,096 3,735,769 3,608,044 3,535,313 Public Service Commission General 2,490,217 2,489,063 2,396,532 2,358,365 2,318,704 Cash 69,099,603 58,266,026 58,213,286 63,491,927 56,346,186 Federal 1,339,102 641,687 713,247 Trust 37,982 382,809 2,294,497 71,627,802 61,137,898 64,243,417 66,491,979 59,378,137 Racing Commission, State Cash 906,223 821,668 843,861 825,024 726,837	• •		404.000			
Cash 3,337,213 3,473,096 3,735,769 3,608,044 3,535,313 Public Service Commission 2,490,217 2,489,063 2,396,532 2,358,365 2,318,704 Cash 69,099,603 58,266,026 58,213,286 63,491,927 56,346,186 Federal 1,339,102 641,687 713,247 Trust 37,982 382,809 2,294,497 71,627,802 61,137,898 64,243,417 66,491,979 59,378,137 Racing Commission, State 906,223 821,668 843,861 825,024 726,837	Cash -	380,849	404,309	439,245	381,320	366,664
Public Service Commission General 2,490,217 2,489,063 2,396,532 2,358,365 2,318,704 Cash 69,099,603 58,266,026 58,213,286 63,491,927 56,346,186 Federal 1,339,102 641,687 713,247 Trust 37,982 382,809 2,294,497 71,627,802 61,137,898 64,243,417 66,491,979 59,378,137 Racing Commission, State Cash 906,223 821,668 843,861 825,024 726,837	Public Advocacy, Commission on					
General 2,490,217 2,489,063 2,396,532 2,358,365 2,318,704 Cash 69,099,603 58,266,026 58,213,286 63,491,927 56,346,186 Federal 1,339,102 641,687 713,247 Trust 37,982 382,809 2,294,497 71,627,802 61,137,898 64,243,417 66,491,979 59,378,137 Racing Commission, State 906,223 821,668 843,861 825,024 726,837	Cash -	3,337,213	3,473,096	3,735,769	3,608,044	3,535,313
Cash 69,099,603 58,266,026 58,213,286 63,491,927 56,346,186 Federal 1,339,102 641,687 713,247 Trust 37,982 382,809 2,294,497 71,627,802 61,137,898 64,243,417 66,491,979 59,378,137 Racing Commission, State 906,223 821,668 843,861 825,024 726,837	Public Service Commission					
Federal Trust 1,339,102 382,809 2,294,497 641,687 713,247 71,627,802 61,137,898 64,243,417 66,491,979 59,378,137 Racing Commission, State Cash 906,223 821,668 843,861 825,024 726,837						2,318,704
Trust 37,982 382,809 2,294,497 71,627,802 61,137,898 64,243,417 66,491,979 59,378,137 Racing Commission, State Cash 906,223 821,668 843,861 825,024 726,837		69,099,603	58,266,026			56,346,186
71,627,802 61,137,898 64,243,417 66,491,979 59,378,137 Racing Commission, State Cash 906,223 821,668 843,861 825,024 726,837		27 002	393 900		641,687	713,247
Racing Commission, State Cash 906,223 821,668 843,861 825,024 726,83	Trust -			١.	66 491 979	50 272 127
Cash 906,223 821,668 843,861 825,024 726,831	-	11,021,002	01,137,090	04,243,417	00,431,373	J8,376, I37
	Racing Commission, State	വര രാദ	924 669	942 064	925 024	706 004
	GaSII	900,223	58	043,801	620,024	120,831

AGENCY	2008	2009	2010	2011	2012
Real Property Appraiser Board Cash	294,521	261,052	283,872	180,567	281,476
Real Estate Commission, State Cash	993,217	1,015,123	1,073,676	1,146,613	1,056,789
Retirement Systems, Public Employees'					
General	19,134,882	19,468,215	25,589,490	27,420,010	28,354,698
Cash	8,278,710	9,671,856	6,485,227	5,456,926	4,457,393
Trust	436,957,347	422,478,139 451,618,210	446,936,866 479,011,583	507,382,171 540,259,107	552,407,193 585,219,284
Revenue, Department of	,	,,	,,	,	
General	92,379,507	90,937,639	95,907,151	96,697,278	93,770,644
Cash	124,875,690	133,215,987	135,426,282	136,966,410	137,061,149
Federal Trust	39,028,301	21,186 39,549,657	40,451,798	42,168,786	45,177,102
Trust	256,283,498	263,724,469	271,785,231	275,832,474	276,008,895
	230,203,430	203,724,409	271,705,251	213,032,414	270,000,093
Roads, Department of					
General	15,963	18,265		497	
Cash	632,909,324	707,655,668	660,249,607	596,648,827	689,559,380
Federal Revolving	595,582	1,287,277	4,134,963 681,554	5,878,495 1,069,816	
. to rouning	633,520,869	708,961,210	665,066,124	603,597,635	689,559,380
			, ,	, ,	
Secretary of State	602.040	750 400	420.642	440 520	470.264
General Cash	692,010 5,042,745	758,183 5,898,865	438,613 5,115,381	419,520 5,090,084	470,361 5,384,585
Federal	167,468	27,338	99,833	59,667	63,446
Revolving	947,827	886,951	916,836	867,299	802,434
	6,850,050	7,571,337	6,570,663	6,436,570	6,720,826
State Colleges					
General	43,207,195	45,570,194	51,072,397	47,819,323	45,585,445
Cash	22,463,325	25,445,942	24,215,634	26,705,412	32,328,065
Construction	4,359,188	3,642,502	1,931,075	1,599,570	
Federal	16,985,164	19,251,306	31,429,628	46,715,985	46,811,555
Revolving	7,977,712	8,731,379	8,647,269	8,381,794	8,807,121
Trust	26,268,030	14,873,737	16,574,446	4,080,399	5,031,672
	121,260,614	117,515,060	133,870,449	135,302,483	138,563,858
State Patrol, Nebraska					
General	49,339,578	50,086,708	51,340,433	53,591,488	56,747,542
Cash	10,619,149	10,454,201	14,329,297	14,978,475	13,729,001
Federal	7,402,207	7,470,544	8,062,584	10,226,739	7,924,994
Revolving	754,413	631,054	764,100	679,662	859,575
	68,115,347	68,642,507	74,496,414	79,476,364	79,261,112

AGENCY	2008	2009	2010	2011	2012
State Treasurer					
General	19,321,153	19,438,919	19,316,333	18,562,490	1,228,760
Cash	8,469,094	8,572,831	8,506,981	7,647,631	5,815,608
Federal	2,028,627	2,100,694	1,949,297	1,833,681	1,580,064
Trust _	23,416,119	21,761,418	20,535,649	16,977,956	16,459,633
-	53,234,993	51,873,862	50,308,260	45,021,758	25,084,065
Status of Women, Nebraska Commission on the					
General	12,111	144			
Cash	365	1,449			
_	12,476	1,593			
Supreme Court					
General	65,496,496	67,267,497	68,767,741	68,487,472	73,307,838
Cash	11,852,954	14,331,841	16,051,512	18,215,711	13,850,064
Federal	917,884	1,010,877	1,135,798	1,228,177	1,633,243
_	78,267,334	82,610,215	85,955,051	87,931,360	88,791,145
Tax Equalization and Review Commission					
General	753,949	806,681	856,593	853,601	684,623
Cash	3,581	91	30,069	918	83,062
-	757,530	806,772	886,662	854,519	767,685
Technical Community Colleges, Nebraska Coordinating Commission for					
General	84,066,476	87,266,476	86,966,256	86,758,025	86,758,025
University of Nebraska					
General	475,411,219	499,150,812	500,208,316	501,008,868	499,083,784
Cash	279,354,758	283,022,613	292,758,312	323,091,140	364,400,402
Construction	20,068,362	11,479,789		800,914	802,085
Federal	250,182,973	295,337,085	341,094,245	503,339,663	498,098,090
Revolving	395,692,442	413,086,520	446,624,052	459,544,682	494,949,831
Trust -	413,740,694	479,295,090	498,057,533	380,669,063	382,364,427
-	1,834,450,448	1,981,371,909	2,078,742,458	2,168,454,330	2,239,698,619
Veterans' Affairs, Department of					
General Cash	715,288	838,314	926,750	1,044,916	1,121,481 8,000
Construction	55,224	132,408	23,670		0,000
Federal	,	616,275	2,933,509	1,240,196	325,048
Trust	764,159	820,385	721,202	838,329	750,508
_	1,534,671	2,407,382	4,605,131	3,123,441	2,205,037
Wheat Development, Utilization					
and Marketing Board, Nebraska					
Cash	953,089	1,121,631	1,170,965	1,143,454	1,007,505
Workers' Compensation Court, Nebraska					
Cash	4,241,887	4,582,787	4,703,531	5,814,280	5,583,712
Federal	33,590	45,610	47,388	46,163	43,644
Trust	1,270,901	1,226,979	1,196,626	1,076,948	1,104,019
-	5,546,378	5,855,376	5,947,545	6,937,391	6,731,375
-	0,070,070	0,000,010	0,071,070	0,007,001	0,701,070

AGENCY	2008	2009	2010	2011	2012
STATE TOTALS					
GENERAL	3,235,792,486	3,320,972,601	3,312,993,529	3,321,699,066	3,445,708,172
CASH	1,563,071,222	1,650,879,886	1,638,346,832	1,611,724,106	1,738,428,000
CONSTRUCTION	42,933,427	31,635,529	19,907,798	8,868,853	13,652,326
FEDERAL	2,152,335,814	2,307,260,283	2,692,692,421	2,963,960,585	2,686,199,706
REVOLVING	569,459,058	586,149,618	632,730,792	655,498,157	695,103,917
TRUST	1,148,402,661	1,240,019,759	1,293,636,301	1,240,268,410	1,298,076,943
	\$ 8,711,994,668	\$ 9,136,917,676	\$ 9,590,307,673	\$ 9,802,019,177	\$ 9,877,169,064

⁽¹⁾ Energy Agency was separated from the Governor on July 1, 2008.

SCHEDULE OF PERSONAL SERVICE EXPENDITURES BY FUND TYPE - ALL FUNDS

Page	AGENCY	2008	2009	2010	2011	2012
Accountability and Disclosure Commission, Nebraska General 283,716 366,492 331,961 380,253 334,679 Cash 177,261 106,360 186,445 117,326 143,732 Administrative Services General 4,540,207 4,257,956 4,394,975 4,170,623 4,166,450 Cash 1,173,075 1,740,628 1,338,559 965,042 4,166,450 Cash 1,173,075 1,740,628 1,338,559 965,047,756,756,756,756,756,757,756,757,757,75	Abstracters, Board of Examiners					
Commission, Nebraska Commission Commis	Cash	\$ 20,585	\$ 20,976	\$ 24,017	\$ 24,617	\$ 24,637
Cenerial 283,716 366,492 331,961 380,253 334,679 Cash 177,261 160,800 168,455 117,326 143,732 143,732 Administrative Services General 4,540,207 4,257,956 4,384,975 4,170,623 4,166,40 Cash 1,173,075 1,740,628 1,338,659 965,042 694,766 Federal 31,377 1,740,628 33,806,9972 34,834,990 35,627,541 Revolving 30,538,876 31,625,136 35,489,972 34,834,990 35,627,541 Aeronautics, Department of Cash 1,549,731 1,608,095 1,838,283 1,675,147 1,630,796 Agriculture, Department of Cash 3003,535 3,103,528 3,308,992 3,227,416 3,578,367 Cash 3,033,422 3,038,992 3,227,416 3,578,367 Revolving 383,342 3,035,892 3,287,417 3,683,322 3,227,417 3,683,322 3,227,417 3,683,322 3,228,417 3,683,322 3,228,417 3,683,322	Accountability and Disclosure					
Cash	•					
Administrative Services General 4,540,207 4,285,2 500,406 497,579 478,411 Administrative Services General 4,540,207 4,287,956 4,394,975 4,170,623 4,166,450 Cash 1,173,075 1,740,628 1,338,659 995,042 694,756 Foderal 31,377 Revolving 30,536,676 31,625,136 35,489,972 34,834,990 35,627,541 Aeronaulics, Department of Cash 1,549,731 1,608,095 1,838,283 1,675,147 1,830,796 Agriculture, Department of General 4,323,889 4,559,656 4,894,582 4,433,190 4,261,154 Cash 3,003,535 3,103,528 3,308,952 3,287,416 3,578,367 Federal 1,304,900 1,268,563 1,484,612 1,483,228 1,324,177 Revolving 39,015,666 9,314,383 10,176,204 9,647,849 9,549,317 Arts Council, Nebraska General 4,423,004 440,133 476,320 430,391 401,319 Federal 100,928 116,041 130,726 174,281 196,648 General 4,497,170 4,815,033 4,614,844 4,278,647 4,430,076 Cash 351,669 401,647 609,947 562,908 596,460 Federal 683,485 883,105 973,596 1,128,446 1,203,267 Revolving 9,940,68 9,740,96 973,596 3,083,566 3,205,533 Banking and Finance, Department of Cash 99,243 99,477 984,119 1,036,344 1,202,508 Barker Examiners, Board of Cash 96,988 113,004 46,397 598,229 601,042 Cash 48,419 41,547 2,739 3,0,275 19,979 Federal 1,883,465 2,229,500 2,389,751 2,158,494 2,061,042 Cash 48,419 41,547 2,739 3,0,275 19,979 Federal 1,883,465 2,229,500 2,389,751 2,158,494 2,061,045 Cash 48,419 41,547 2,739 3,0,275 19,979 Federal 1,883,465 2,229,500 2,389,751 2,158,494 2,061,035		·		•	•	
Administrative Services General 4,540,207 4,257,956 4,394,975 4,170,623 4,166,450 Cash 1,173,075 1,740,628 1,334,659 965,042 694,756 Federal 31,377 Revolving 30,556,676 31,625,136 35,489,972 34,834,990 35,627,541 Aeronautics, Department of Cash 1,549,731 1,606,095 1,838,283 1,675,147 1,630,796 Agriculture, Department of General 4,323,889 4,559,656 4,894,582 4,433,190 4,261,154 Cash 3,003,535 3,103,528 3,009,852 3,287,416 3,578,367 Federal 1,304,900 1,265,553 1,454,5112 1,483,228 1,324,177 Revolving 333,342 332,636 426,655 443,915 366,033 Federal 1,304,900 1,265,563 1,545,6112 1,483,328 1,324,177 Revolving 333,342 332,636 426,656 443,915 366,033 Federal 1,009,28 116,041 130,726 174,281 196,648 General 4,497,170 4,815,033 4,614,844 4,278,647 4,430,076 Cash 351,669 401,647 608,947 562,908 596,400 Federal 6,436,382 7,070,881 7,175,747 6,948,398 7,249,408 Additor of Public Accounts General 6,436,382 7,070,881 7,175,747 6,948,398 7,249,408 Additor of Public Accounts General 1,94,342 2,340,676 2,258,417 2,052,222 2,003,025 Cash 879,213 939,477 984,119 1,036,344 1,202,568 General 1,94,342 2,340,676 2,258,417 2,052,222 2,003,025 Cash 879,213 939,477 984,119 1,036,344 1,202,568 General 4,276,805 4,622,330 4,989,480 4,862,316 4,668,295 Banking and Finance, Department of Cash 96,988 113,004 110,440 107,537 106,566 Billind and Visually Impaired, Commission for General 5,838,465 2,259,500 2,389,751 2,158,494 2,061,042 Cash 48,419 41,547 27,293 30,275 19,979 Federal 1,883,465 2,229,500 2,389,751 2,158,494 2,061,042 Cash 48,419 41,547 27,293 30,275 19,979 Federal 1,883,465 2,229,500 2,3497 2,215,494 2,061,936 Federal 1,883,465 2,229,500 2,3497 12,158,494 2,061,936	Casii					
Ceneral		,	2,002		,	
Cash 1,173,075 1,740,628 1,338,659 965,042 694,766 Federal 31377 Federal 30,536,876 31,625,136 35,489,972 34,834,990 35,627,541 36,281,535 37,623,720 41,223,606 39,970,655 40,488,747 Aeronautics, Department of Cash 1,549,731 1,608,095 1,838,283 1,675,147 1,630,796 Agriculture, Department of General 4,323,889 4,559,656 4,894,582 4,433,190 4,261,154 Cash 3,003,635 3,103,528 3,309,825 3,287,416 3,578,367 Federal 1,304,900 1,545,563 1,545,812 1,483,328 1,324,177 Revolving 333,342 392,636 426,588 443,915 386,033 39,970,655 3,303,935 3,30		4 540 207	4 257 056	4 304 075	4 170 623	4 166 450
Revolving 31,377 31,625,136 35,489,972 34,834,990 35,627,541 36,281,535 37,623,720 34,123,606 39,970,655 40,488,747 36,281,535 37,623,720 34,123,606 39,970,655 40,488,747 36,281,535 37,623,720 34,123,606 39,970,655 40,488,747 36,281,535 37,623,720 34,234,696 39,970,655 40,488,747 36,281,535 37,623,720 38,323,323 38,323 38,323 38,323 38,325 3,287,416 3,578,367 36,281,333 36,281,333 36,281,334 36,281,333 36,281,341,341 38,333 38,334 39,2636 34,26,568 44,39,15 386,033 38,334 39,2636 34,26,568 44,39,15 36,033 36,241,477 3		, ,				
Aeronautics, Department of Cash	Federal		, -,	,,	, .	, , , , ,
Aeronautics, Department of Cash	Revolving	30,536,876	31,625,136	35,489,972	34,834,990	35,627,541
Cash 1,549,731 1,608,095 1,838,283 1,675,147 1,630,796 Agriculture, Department of General 4,323,889 4,559,656 4,894,582 4,433,190 4,261,154 Cash 3,003,535 3,103,528 3,308,952 3,287,416 3,578,367 Federal 1,304,900 1,258,663 1,545,812 1,483,328 1,324,177 Revolving 383,342 392,636 426,858 443,915 386,033 Arts Council, Nebraska 30,015,666 9,314,383 10,176,204 9,647,849 9,549,731 Actic Council, Nebraska 423,004 440,133 476,320 430,391 401,319 Federal 423,004 440,133 476,320 430,391 401,319 Federal 4,497,170 4,815,033 4,614,844 4,278,647 4,430,076 Cash 351,669 401,647 608,947 562,908 596,460 General 4,497,170 4,815,033 4,614,844 4,278,647 4,430,076 Cash 351,669		36,281,535	37,623,720	41,223,606	39,970,655	40,488,747
Agriculture, Department of General 4,323,889 4,559,656 4,894,582 4,433,190 4,261,154 Cash 3,003,535 3,103,528 3,308,952 3,287,416 3,578,367 Federal 1,304,900 1,268,653 1,545,812 1,483,328 1,324,177 Revolving 383,342 392,636 426,858 443,915 386,033 9,015,666 9,314,383 10,176,204 9,647,849 9,549,731 Arts Council, Nebraska General 423,004 440,133 476,320 430,391 401,319 Federal 100,928 116,041 130,726 174,281 196,648 523,932 556,174 607,046 604,672 597,967 Attorney General 4,497,170 4,815,033 4,614,844 4,278,647 4,430,076 Cash 351,669 401,647 608,947 562,908 586,460 Federal 683,485 883,105 978,360 1,128,446 1,203,267 Revolving 904,055 971,096 973,596 978,337 1,019,605 Cash 879,213 939,477 984,119 1,036,344 1,202,508 Sarber Examiners, Board of Cash 96,988 113,004 110,440 107,537 106,566 Blind and Visually Impaired, Commission for General 48,419 41,547 27,293 30,275 19,979 Federal 1,883,465 2,229,500 2,389,751 2,158,494 2,061,939 Federal 1,883,465 2,229,500 2,38	Aeronautics, Department of					
Celerial	Cash	1,549,731	1,608,095	1,838,283	1,675,147	1,630,796
Cash Federal 3,003,535 1,304,900 3,103,528 1,258,563 1,548,812 3,287,416 1,483,328 3,578,367 1,244,177 1,324,177 1,324,177 1,386,033 Arts Council, Nebraska 9,015,666 9,314,383 10,176,204 9,647,849 9,549,731 Arts Council, Nebraska 423,004 440,133 100,928 476,320 116,041 430,391 130,726 401,319 174,281 196,648 196,649 Federal 423,004 100,928 440,133 116,041 476,320 130,726 430,391 174,281 401,319 196,648 Attorney General 4,497,170 6,948 4,815,033 4,614,844 4,278,647 4,278,647 4,430,076 4,430,076 6,436,382 General 4,497,170 6,83,485 483,105 883,105 893,105 978,360 978,360 978,337 1,128,446 1,203,267 978,337 1,019,605 1,029,605 1,029,605 1,020,60	• •					
Federal 1,304,900 1,258,563 1,545,812 1,483,328 1,324,177 383,342 392,636 426,858 443,915 386,033 39,015,666 9,314,383 10,176,204 9,647,849 9,549,731 Arts Council, Nebraska General 423,004 440,133 476,320 430,391 401,319 Federal 100,928 116,041 130,726 174,281 196,648 100,928 116,041 130,726 174,281 196,648 100,928 116,041 130,726 174,281 196,648 100,928 116,041 130,726 174,281 196,648 100,928 116,041 130,726 174,281 196,648 100,928 116,041 130,726 174,281 196,648 100,928 116,041 100,928						
Revolving 383,342 392,636 426,858 443,915 386,033 Arts Council, Nebraska 423,004 9,314,383 10,176,204 9,647,849 9,549,731 Arts Council, Nebraska 423,004 440,133 476,320 430,391 401,319 Federal 100,928 116,041 130,726 174,281 196,648 Federal 523,932 556,174 607,046 604,672 597,967 Attorney General 4,497,170 4,815,033 4,614,844 4,278,647 4,430,076 Cash 351,669 401,647 609,947 562,908 596,460 Federal 683,485 831,05 978,360 1,128,446 1,203,267 Revolving 904,058 971,096 973,596 978,337 1,019,605 Revolving 904,058 971,096 973,596 978,337 1,019,605 Cash 879,213 3939,477 984,119 1,036,344 1,202,508 Cash 4,276,805 4,622,330 4,989,480			, ,	, ,		
Arts Council, Nebraska General 423,004 440,133 476,320 430,391 401,319 Federal 100,928 116,041 130,726 174,281 196,648 Ederal 4,497,170 4,815,033 4,614,844 4,278,647 4,430,076 Cash 351,669 401,647 608,947 562,908 596,460 Federal 683,485 883,105 978,360 1,128,446 1,203,267 Revolving 904,058 971,096 973,596 978,337 1,019,605 Additor of Public Accounts General 1,994,342 2,340,676 2,258,417 2,052,222 2,003,025 Cash 879,213 939,477 984,119 1,036,344 1,202,508 Banking and Finance, Department of Cash 96,988 113,004 110,440 107,537 106,566 Blind and Visually Impaired, Commission for General 553,850 419,094 463,977 588,229 601,042 Cash 48,419 41,547 27,293 30,275 19,979 Federal 1,883,465 2,229,500 2,389,751 2,158,494 2,061,936 Trust 10,962 3,417					· · ·	
General Federal 423,004 100,928 440,133 116,041 476,320 130,726 430,391 174,281 401,319 196,648 Attorney General General General 4,497,170 26sh 4,815,033 351,669 4,614,844 4,278,647 4,430,076 4,802,908 596,460 596,460 Federal Revolving 683,485 904,058 883,105 971,096 973,596 978,337 1,128,446 1,203,267 978,337 1,019,605 1,128,446 1,203,267 1,019,605 Auditor of Public Accounts General 1,994,342 2,873,555 2,340,676 399,477 2,258,417 984,119 2,052,222 2,003,025 98,419 2,003,025 2,873,555 Banking and Finance, Department of Cash 4,276,805 4,622,330 4,989,480 4,862,316 4,668,295 Barber Examiners, Board of Cash 96,988 113,004 110,440 107,537 106,566 Blind and Visually Impaired, Commission for General 553,850 96,988 419,094 115,477 463,977 27,293 30,275 598,229 30,275 601,042 2061,936 Cash 48,419 1,883,465 2,229,500 2,389,751 2,158,494 2,158,494 2,061,936 2,158,494 2,061,936 2,158,494	ū					
General Federal 423,004 100,928 440,133 116,041 476,320 130,726 430,391 174,281 401,319 196,648 Attorney General General General 4,497,170 26sh 4,815,033 351,669 4,614,844 4,278,647 4,430,076 4,802,908 596,460 596,460 Federal Revolving 683,485 904,058 883,105 971,096 973,596 978,337 1,128,446 1,203,267 978,337 1,019,605 1,128,446 1,203,267 1,019,605 Auditor of Public Accounts General 1,994,342 2,873,555 2,340,676 399,477 2,258,417 984,119 2,052,222 2,003,025 98,419 2,003,025 2,873,555 Banking and Finance, Department of Cash 4,276,805 4,622,330 4,989,480 4,862,316 4,668,295 Barber Examiners, Board of Cash 96,988 113,004 110,440 107,537 106,566 Blind and Visually Impaired, Commission for General 553,850 96,988 419,094 115,477 463,977 27,293 30,275 598,229 30,275 601,042 2061,936 Cash 48,419 1,883,465 2,229,500 2,389,751 2,158,494 2,158,494 2,061,936 2,158,494 2,061,936 2,158,494	Arts Council Nebraska					
Attorney General General		423,004	440,133	476,320	430,391	401,319
Attorney General General	Federal	100,928	116,041	130,726	174,281	196,648
General Cash 4,497,170 351,669 4,815,033 401,647 4,614,844 608,947 4,278,647 562,908 4,430,076 596,460 Federal Revolving 683,485 904,058 883,105 971,096 973,596 973,596 1,128,446 978,337 1,019,605 1,019,605 Auditor of Public Accounts General 1,994,342 879,213 2,340,676 939,477 2,258,417 984,119 2,052,222 1,003,025 2,873,555 2,203,025 3,280,153 Banking and Finance, Department of Cash 4,276,805 4,622,330 4,989,480 4,989,480 4,862,316 4,668,295 4,668,295 Blind and Visually Impaired, Commission for General 553,850 48,419 48,419 41,547 41,547 41,547 47,293 41,547 47,293 30,275 49,979 598,229 601,042 2,389,751 601,042 2,061,936 2,061,936 2,061,936 2,061,936 Trust 10,962 3,417 3,417 2,158,494 4,278,647 4,278,647 2,061,936 4,089,480		523,932	556,174	607,046	604,672	597,967
Cash 351,669 401,647 608,947 562,908 596,460 Federal 683,485 883,105 978,360 1,128,446 1,203,267 Revolving 904,058 971,096 973,596 978,337 1,019,605 Auditor of Public Accounts 6,436,382 7,070,881 7,175,747 6,948,338 7,249,408 Auditor of Public Accounts General 1,994,342 2,340,676 2,258,417 2,052,222 2,003,025 Cash 879,213 939,477 984,119 1,036,344 1,202,508 Banking and Finance, Department of Cash 4,276,805 4,622,330 4,989,480 4,862,316 4,668,295 Blind and Visually Impaired, Commission for General 553,850 419,094 463,977 598,229 601,042 Cash 48,419 41,547 27,293 30,275 19,979 Federal 1,883,465 2,229,500 2,389,751 2,158,494 2,061,936 Trust 10,962 3,417 2,389,751 2,158,494 2,061,936 <td>Attorney General</td> <td></td> <td></td> <td></td> <td></td> <td></td>	Attorney General					
Federal Revolving 683,485 904,058 971,096 973,596 978,360 1,128,446 1,203,267 904,058 971,096 973,596 978,337 1,019,605 6,436,382 7,070,881 7,175,747 6,948,338 7,249,408 Auditor of Public Accounts General Cash 1,994,342 2,340,676 2,258,417 984,119 1,036,344 1,202,508 2,873,555 3,280,153 3,242,536 3,088,566 3,205,533 Banking and Finance, Department of Cash 4,276,805 4,622,330 4,989,480 4,862,316 4,668,295 Barber Examiners, Board of Cash 96,988 113,004 110,440 107,537 106,566 Blind and Visually Impaired, Commission for General Cash 553,850 419,094 463,977 598,229 601,042 62sh 48,419 41,547 27,293 30,275 19,979 Federal 1,883,465 2,229,500 2,389,751 2,158,494 2,061,936 Trust 41,547 27,293 30,275 19,979 2,158,494 2,061,936 2,229,500 2,389,751 2,158,494 2,061,936 2,229,500 2,389,751 2,158,494 2,061,936 2,2061,936 2						4,430,076
Revolving 904,058 971,096 973,596 978,337 1,019,605 Auditor of Public Accounts 6,436,382 7,070,881 7,175,747 6,948,338 7,249,408 Auditor of Public Accounts 1,994,342 2,340,676 2,258,417 2,052,222 2,003,025 Cash 879,213 939,477 984,119 1,036,344 1,202,508 Banking and Finance, Department of Cash 4,276,805 4,622,330 4,989,480 4,862,316 4,668,295 Barber Examiners, Board of Cash 96,988 113,004 110,440 107,537 106,566 Blind and Visually Impaired, Commission for General Cash 48,419 41,547 27,293 30,275 19,979 Federal 1,883,465 2,229,500 2,389,751 2,158,494 2,061,936 Trust 10,962 3,417 2,389,751 2,158,494 2,061,936		·		·		
Auditor of Public Accounts General 1,994,342 2,340,676 2,258,417 2,052,222 2,003,025 Cash 879,213 939,477 984,119 1,036,344 1,202,508 2,873,555 3,280,153 3,242,536 3,088,566 3,205,533 Banking and Finance, Department of Cash 4,276,805 4,622,330 4,989,480 4,862,316 4,668,295 Barber Examiners, Board of Cash 96,988 113,004 110,440 107,537 106,566 Blind and Visually Impaired, Commission for General 553,850 419,094 463,977 598,229 601,042 Cash 48,419 41,547 27,293 30,275 19,979 Federal 1,883,465 2,229,500 2,389,751 2,158,494 2,061,936 Trust 10,962 3,417						
Auditor of Public Accounts General 1,994,342 2,340,676 2,258,417 2,052,222 2,003,025 Cash 879,213 939,477 984,119 1,036,344 1,202,508 2,873,555 3,280,153 3,242,536 3,088,566 3,205,533 Banking and Finance, Department of Cash 4,276,805 4,622,330 4,989,480 4,862,316 4,668,295 Barber Examiners, Board of Cash 96,988 113,004 110,440 107,537 106,566 Blind and Visually Impaired, Commission for General 553,850 419,094 463,977 598,229 601,042 Cash 48,419 41,547 27,293 30,275 19,979 Federal 1,883,465 2,229,500 2,389,751 2,158,494 2,061,936 Trust 10,962 3,417	Revolving					
General Cash 1,994,342 879,213 2,340,676 939,477 2,258,417 984,119 2,052,222 1,003,025 1,200,3025 1,200,508 Cash 879,213 939,477 984,119 1,036,344 1,202,508 2,873,555 3,280,153 3,242,536 3,088,566 3,205,533 Banking and Finance, Department of Cash 4,276,805 4,622,330 4,989,480 4,862,316 4,668,295 Barber Examiners, Board of Cash 96,988 113,004 110,440 107,537 106,566 Blind and Visually Impaired, Commission for General Cash 553,850 419,094 463,977 598,229 601,042 Cash 48,419 41,547 27,293 30,275 19,979 Federal Trust 1,883,465 2,229,500 2,389,751 2,158,494 2,061,936 Trust 10,962 3,417 2,389,751 2,158,494 2,061,936	Auditor of Dublic Assessed		, , , , , , ,			
Cash 879,213 939,477 984,119 1,036,344 1,202,508 2,873,555 3,280,153 3,242,536 3,088,566 3,205,533 Banking and Finance, Department of Cash 4,276,805 4,622,330 4,989,480 4,862,316 4,668,295 Barber Examiners, Board of Cash 96,988 113,004 110,440 107,537 106,566 Blind and Visually Impaired, Commission for General Cash 553,850 419,094 463,977 598,229 601,042 Cash 48,419 41,547 27,293 30,275 19,979 Federal Trust 1,883,465 2,229,500 2,389,751 2,158,494 2,061,936		1 994 342	2 340 676	2 258 417	2 052 222	2 003 025
Banking and Finance, Department of Cash 4,276,805 4,622,330 4,989,480 4,862,316 4,668,295 Barber Examiners, Board of Cash 96,988 113,004 110,440 107,537 106,566 Blind and Visually Impaired, Commission for General Cash 553,850 419,094 463,977 598,229 601,042 Cash 48,419 41,547 27,293 30,275 19,979 Federal Trust 10,962 3,417 2,389,751 2,158,494 2,061,936				, ,	, ,	
Cash 4,276,805 4,622,330 4,989,480 4,862,316 4,668,295 Barber Examiners, Board of Cash 96,988 113,004 110,440 107,537 106,566 Blind and Visually Impaired, Commission for General 553,850 419,094 463,977 598,229 601,042 Cash 48,419 41,547 27,293 30,275 19,979 Federal 1,883,465 2,229,500 2,389,751 2,158,494 2,061,936 Trust 10,962 3,417 2,389,751 2,158,494 2,061,936			3,280,153	3,242,536	3,088,566	'
Cash 4,276,805 4,622,330 4,989,480 4,862,316 4,668,295 Barber Examiners, Board of Cash 96,988 113,004 110,440 107,537 106,566 Blind and Visually Impaired, Commission for General 553,850 419,094 463,977 598,229 601,042 Cash 48,419 41,547 27,293 30,275 19,979 Federal 1,883,465 2,229,500 2,389,751 2,158,494 2,061,936 Trust 10,962 3,417 2,389,751 2,158,494 2,061,936	Banking and Finance, Department of					
Cash 96,988 113,004 110,440 107,537 106,566 Blind and Visually Impaired, Commission for General 553,850 419,094 463,977 598,229 601,042 Cash 48,419 41,547 27,293 30,275 19,979 Federal 1,883,465 2,229,500 2,389,751 2,158,494 2,061,936 Trust 10,962 3,417 2,389,751 2,158,494 2,061,936		4,276,805	4,622,330	4,989,480	4,862,316	4,668,295
Blind and Visually Impaired, Commission for General 553,850 419,094 463,977 598,229 601,042 Cash 48,419 41,547 27,293 30,275 19,979 Federal 1,883,465 2,229,500 2,389,751 2,158,494 2,061,936 Trust 10,962 3,417	Barber Examiners, Board of					
General 553,850 419,094 463,977 598,229 601,042 Cash 48,419 41,547 27,293 30,275 19,979 Federal 1,883,465 2,229,500 2,389,751 2,158,494 2,061,936 Trust 10,962 3,417 <td>Cash</td> <td>96,988</td> <td>113,004</td> <td>110,440</td> <td>107,537</td> <td>106,566</td>	Cash	96,988	113,004	110,440	107,537	106,566
Cash 48,419 41,547 27,293 30,275 19,979 Federal 1,883,465 2,229,500 2,389,751 2,158,494 2,061,936 Trust 10,962 3,417 3,417 3,417	Blind and Visually Impaired, Commission for					
Federal 1,883,465 2,229,500 2,389,751 2,158,494 2,061,936 Trust 10,962 3,417						
Trust 10,962 3,417					•	
2,496,696 2,693,558 2,881,021 2,786,998 2,682,957				2,369,731	2,100,494	2,001,930
		2,496,696	2,693,558	2,881,021	2,786,998	2,682,957

SCHEDULE OF PERSONAL SERVICE EXPENDITURES BY FUND TYPE - ALL FUNDS (Continued)

AGENCY	2008	2009	2010	2011	2012
Brand Committee, Nebraska					
Cash	3,186,498	3,308,951	3,343,993	3,298,846	3,362,214
Corn Development, Utilization and Marketing Board, Nebraska					
Cash	386,990	425,141	503,101	467,265	492,594
Correctional Services, Department of					
General	105,140,745	110,164,221	84,744,461	97,422,325	115,186,273
Federal	398,251	399,213	33,614,432	19,076,987	702,258
Revolving	4,465,743	4,701,647	4,895,671	4,570,625	4,774,303
Trust	753,801	796,957	800,635	759,219	859,252
	110,758,540	116,062,038	124,055,199	121,829,156	121,522,086
Criminal Justice, Commission on					
Law Enforcement and					
General	1,766,804	1,869,626	1,933,178	1,790,057	1,709,479
Cash	196,846	193,257	397,968	403,670	446,117
Federal	398,205	397,035	478,023	452,865	422,845
	2,361,855	2,459,918	2,809,169	2,646,592	2,578,441
Deaf/Hard of Hearing, Commission for the					
General	634,902	595,834	674,063	553,982	571,379
Cash	20,054	4,395			
	654,956	600,229	674,063	553,982	571,379
Dry Bean Commission					
Cash	34,460	36,449	40,256	40,400	38,871
Economic Development, Department of					
General	2,842,904	2,696,963	2,938,115	2,912,213	2,744,749
Cash	1,163,654	1,180,236	1,308,815	1,076,827	1,042,560
Federal	730,211	709,833	916,520	843,064	911,190
	4,736,769	4,587,032	5,163,450	4,832,104	4,698,499
Education, State Department of		_			_
General	7,780,201	7,609,785	9,499,022	9,999,207	6,532,524
Cash	480,855	526,292	548,792	517,984	1,057,182
Federal	22,411,359	24,045,678	23,751,391	23,108,356	25,401,100
•	30,672,415	32,181,755	33,799,205	33,625,547	32,990,806
Educational Lands and Funds Board of					
Educational Lands and Funds, Board of General	267,248	297,625	300,638	299,019	270,351
Cash	1,732,619	1,837,988	1,828,178	1,864,861	1,914,558
-	1,999,867	2,135,613	2,128,816	2,163,880	2,184,909
	,,	,,-	, -,	,,	, - ,
Educational Telecommunications Commission, Nebraska					
General	3,945,865	4,213,694	4,539,170	3,883,439	3,935,486
Trust	441,073	482,833	441,773	398,282	414,723
•	4,386,938	4,696,527	4,980,943	4,281,721	4,350,209
	4,500,350	4,030,021	4,300,343	4,201,121	4,350,209

SCHEDULE OF PERSONAL SERVICE EXPENDITURES BY FUND TYPE - ALL FUNDS (Continued)

AGENCY	2008	2009	2010	2011	2012
Electrical Board, Nebraska					
Cash	1,092,560	1,159,601	1,184,363	1,159,624	1,148,439
Energy Agency (1)					
Cash		251,896	277,906	192,471	224,798
Federal Trust		689,715	1,133,376	1,456,455	1,417,590
Trust	-	206,328 1,147,939	33,046 1,444,328	2,479 1,651,405	1,642,388
Engineers and Architects, Board of Examiners for Professional					
Cash	341,789	393,932	420,869	357,088	366,216
		000,002			000,2.0
Environmental Quality, Department of					
General Cash	2,802,860 5,564,154	2,608,159 5,390,687	2,806,529 6,285,296	2,209,663 5,853,353	2,343,624 5,941,147
Federal	5,018,093	5,059,349	5,795,562	6,284,374	5,954,195
	13,385,107	13,058,195	14,887,387	14,347,390	14,238,966
Equal Opportunity Commission General	979,371	1,017,985	079 460	020 270	960 412
Federal	607,192	642,869	978,469 689,701	939,379 567,691	860,412 587,512
	1,586,563	1,660,854	1,668,170	1,507,070	1,447,924
F# 18 1N1 1					
Ethanol Board, Nebraska Cash	310,372	320,763	345,990	334,724	335,997
					-
Fire Marshal, State General	2 760 507	2 967 906	2 157 015	2 110 100	2 022 269
Cash	2,760,597 657,210	2,867,896 930,922	3,157,015 880,036	3,119,489 794,475	3,023,368 814,489
Federal	329,177	268,179	389,643	447,070	433,941
	3,746,984	4,066,997	4,426,694	4,361,034	4,271,798
Foster Care Review Board, State					
General State	1,270,663	1,240,653	1,373,217	1,337,161	1,430,932
Federal	80,268	16,017	11,221	11,183	12,693
	1,350,931	1,256,670	1,384,438	1,348,344	1,443,625
Game and Parks Commission					
General	8,905,070	9,382,729	10,921,039	9,958,555	9,631,107
Cash	23,049,685	22,922,963	24,833,155	23,843,625	23,319,195
Federal	1,185,797	1,271,325	1,212,958	1,118,741	1,057,517
	33,140,552	33,577,017	36,967,152	34,920,921	34,007,819
Governor (1)					
General	1,324,408	1,409,897	1,470,743	1,433,400	1,469,601
Cash	308,897				
Federal Trust	792,167 6.046				
iiuəl	6,046 2,431,518	1,409,897	1,470,743	1,433,400	1,469,601
	_, ,	., ,	., 0,0	.,	., .00,001
Grain Sorghum Development,					
Utilization and Marketing Board					

AGENCY	2008	2009	2010	2011	2012
Health and Human Services, Department of					
General	147,663,749	151,680,157	174,346,165	181,601,552	166,222,277
Cash	28,698,240	21,164,644	24,543,458	23,995,883	21,804,624
Federal	110,658,900	118,362,391	114,510,067	94,378,902	106,415,103
Trust	<u>34,333</u> 287,055,222	33,203 291,240,395	26,964 313,426,654	9,393 299,985,730	17,413 294,459,417
	201,033,222	291,240,393	313,420,034	299,903,730	234,439,417
Historical Society, Nebraska State					
General	3,085,393	3,335,785	3,446,916	3,250,851	2,940,783
Cash	361,117	400,398	453,367	489,045	663,378
Federal	516,929	486,648	500,666	485,074	360,036
	3,963,439	4,222,831	4,400,949	4,224,970	3,964,197
Indian Affairs, Commission on					
General Federal	159,460	155,979	180,194	177,325	136,713 4,553
rederal	159,460	155,979	180,194	177,325	141,266
Industrial Relations, Commission of					
General	199,763	252,511	222,172	230,324	237,508
Incurrence Department of		_			
Insurance, Department of Cash	6,331,420	6,875,213	7,583,873	7,229,262	6,804,426
Federal	127,493	125,215	186,055	300,822	388,822
	6,458,913	7,000,428	7,769,928	7,530,084	7,193,248
Investment Council Nebrooks					
Investment Council, Nebraska Cash	588,318	544,640	650,710	822,507	912,225
Labor, Department of General	428,987	513,829	494,959	320,023	308,579
Cash	709,931	1,059,854	1,216,826	1,037,010	884,037
Federal	22,906,354	21,078,111	25,178,064	24,327,006	20,958,234
Trust	112,108	108,485	69,749	75,830	76,078
	24,157,380	22,760,279	26,959,598	25,759,869	22,226,928
Legislative Council					
General	14,215,613	15,034,311	15,919,328	15,225,457	14,852,423
Cash	38,559	25,616	48,009	29,402	45,865
	14,254,172	15,059,927	15,967,337	15,254,859	14,898,288
Library Commission, Nebraska					
General	1,896,653	1,870,070	2,143,798	1,919,242	1,726,207
Cash	89,404	48,702	22,830	54,118	107,756
Federal	350,806	374,869	451,381	659,807	714,088
	2,336,863	2,293,641	2,618,009	2,633,167	2,548,051
Lieutenant Governor					
General	125,306	125,686	120,026	120,628	115,470
Liquor Control Commission, Nebraska					
General General	647,544	674,906	733,767	682,386	689,964
Mariana Amariana Or					
Mexican-Americans, Commission on General	160,046	169,223	122,881	163,881	151,477
	100,040	100,220	122,001	100,001	101,711

AGENCY	2008	2009	2010	2011	2012
Military, Department of					
General	2,018,069	2,153,634	2,464,962	2,391,289	2,934,703
Cash	264,087	267,389	276,755	153,761	212,231
Federal _	5,531,436	5,809,222	6,462,101	6,395,365	6,396,458
-	7,813,592	8,230,245	9,203,818	8,940,415	9,543,392
Motor Vehicle Industry Licensing Board, Nebraska					
Cash _	508,280	498,001	536,758	515,345	570,749
Motor Vehicles, Department of					
Cash	8,667,319	8,657,981	9,986,128	9,827,517	9,557,318
Federal _	339,280	320,953	29,892	(7,018)	117,659
_	9,006,599	8,978,934	10,016,020	9,820,499	9,674,977
Natural Resources, Department of					
General	5,860,221	6,070,812	6,508,116	6,196,288	6,338,314
Cash		52,945	86,554	136,416	139,410
Federal _	251,238	168,032	283,400	576,958	480,814
-	6,111,459	6,291,789	6,878,070	6,909,662	6,958,538
Oil and Gas Conservation Commission,					
Nebraska	200 700	444 570	474.000	400 FC2	400.004
Cash Federal	386,769 88,257	411,578 69,907	471,862 73,964	460,563 68,283	460,924 78,768
	475,026	481,485	545,826	528,846	539,692
-				,-	,
Pardons, Board of General	649,534	684,216	708,674	708,974	724,278
Postsecondary Education,					
Coordinating Commission for					
General	1,012,151	1,073,851	1,075,066	1,027,473	940,588
Cash	2,388				
Federal _	130,412	50,569	22,316	87,795	88,951
-	1,144,951	1,124,420	1,097,382	1,115,268	1,029,539
Power Review Board, Nebraska	000.050	040.000	0.44.000	000 000	050 000
Cash _	202,959	216,606	241,220	238,082	250,389
Public Accountancy, Nebraska State Board of	240.677	220 502	238,321	233,463	233,009
Cash _	219,677	220,593	230,321	233,463	233,009
Public Advocacy, Commission on Cash	813,012	842,072	875,688	875,714	858,359
-	010,012	042,072	070,000	070,714	000,000
Public Service Commission					
General	2,050,843	2,138,025	2,051,720	2,010,037	1,942,178
Cash	1,381,461	1,351,890	1,320,051	1,289,386	1,325,548
Federal _			47,517	65,926	37,892
-	3,432,304	3,489,915	3,419,288	3,365,349	3,305,618
Racing Commission, State					
Cash _	510,018	434,601	511,546	494,199	428,537
Real Estate Appraiser Board					
	124,841	125,911	131,206	131,570	167,735

AGENCY	2008	2009	2010	2011	2012
Real Estate Commission, State					
Cash	607,348	627,370	687,281	683,574	688,734
Retirement Systems, Public Employees' Cash	2,247,616	2,363,443	2,646,130	2,547,342	2,640,741
Revenue, Department of					
General Cash Federal	21,078,769 5,802,783	21,564,531 5,615,897	23,096,379 5,884,073	20,895,069 6,039,212	19,936,840 6,200,826
	26,881,552	27,180,428	28,980,452	26,934,281	26,137,666
Roads, Department of					
General	540			60	
Cash	123,903,331 123,903,871	131,893,978 131,893,978	142,014,723 142,014,723	135,278,864 135,278,924	133,537,599 133,537,599
Secretary of State					
General	573,997	652,779	404,579	403,648	405,900
Cash	1,076,835	1,103,695	1,346,751	1,295,288	1,377,221
Revolving	451,619	435,196	470,632	470,582	432,926
	2,102,451	2,191,670	2,221,962	2,169,518	2,216,047
State Colleges					
General	39,816,280	42,088,909	45,545,879	46,027,209	44,109,243
Cash Federal	8,748,554	8,994,567	6,269,434	8,750,602	8,968,692
Revolving	2,662,444 3,623,087	2,625,005 3,722,226	2,072,371 3,838,404	2,147,049 3,936,408	2,174,463 4,084,933
Trust	17,825	23,208	28,291	25,923	74,032
	54,868,190	57,453,915	57,754,379	60,887,191	59,411,363
State Patrol, Nebraska					
General	39,168,936	40,099,158	41,460,479	42,053,225	42,627,509
Cash	6,490,861	6,577,858	6,625,213	6,913,944	7,163,593
Federal	3,931,833	4,119,755	4,679,572	5,079,004	4,820,257
Revolving	523,817	473,047	597,426	454,865	529,945
	50,115,447	51,269,818	53,362,690	54,501,038	55,141,304
State Treasurer					
General	872,496	879,632	816,892	736,020	704,226
Cash Federal	990,548 1,083,480	1,028,898 1,066,422	1,018,559 994,676	950,083 906,828	972,812 854,087
i ederai	2,946,524	2,974,952	2,830,127	2,592,931	2,531,125
Status of Women, Nebraska Commission on the General		4			, ,
	-	4			
Supreme Court					
General	61,503,305	63,357,634	65,376,537	65,132,295	67,410,310
Cash	3,348,697	3,804,557	3,855,562	3,981,499	1,605,214
Federal	377,474	467,126	483,532	478,839	500,562
	65,229,476	67,629,317	69,715,631	69,592,633	69,516,086

AGENCY	2008	2009	2010	2011	2012
Tax Equalization and Review Commission					
General Cash	659,010	686,381	743,442	745,123	641,536 5,096
	659,010	686,381	743,442	745,123	646,632
University of Nebraska					
General	413,807,877	449,176,760	460,950,753	460,042,422	456,089,773
Cash	135,356,376	130,050,582	122,623,898	137,294,398	166,335,871
Federal	73,685,065	78,978,076	84,192,252	91,936,669	89,229,324
Revolving	156,416,350	163,523,950	180,536,275	186,185,867	188,094,996
Trust	120,731,965	123,421,672	137,469,488	144,323,591	154,152,190
	899,997,633	945,151,040	985,772,666	1,019,782,947	1,053,902,154
Veterans' Affairs, Department of					
General	604,963	693,388	814,854	863,494	962,028
Wheat Development, Utilization, and Marketing Board, Nebraska					
Cash	146,326	125,190	167,529	146,310	141,105
Workers' Compensation Court, Nebraska					
Cash	3,425,368	3,597,223	3,759,446	3,846,333	3,806,172
Federal	33,550	42,142	42,728	41,297	39,723
	3,458,918	3,639,365	3,802,174	3,887,630	3,845,895
STATE TOTALS					
GENERAL	915,297,321	968,306,278	992,519,273	1,005,125,739	999,055,857
CASH	392,206,579	390,625,764	401,755,937	408,677,717	432,102,524
CONSTRUCTION	-	-	-	-	-
FEDERAL	258,629,826	272,130,865	313,248,030	286,239,941	275,346,663
REVOLVING	197,304,892	205,844,934	227,228,834	231,875,589	234,950,282
TRUST	122,108,113	125,076,103	138,869,946	145,594,717	155,593,688
	\$ 1,885,546,731	\$ 1,961,983,944	\$ 2,073,622,020	\$ 2,077,513,703	\$ 2,097,049,014

⁽¹⁾ Energy Agency was separated from the Governor on July 1, 2008.

SCHEDULE OF PERSONAL SERVICE LIMITATION BY PROGRAM

	AGENCY/PROGRAM	L	IMITATION	ACTUAL	CERTIFIED PSL CARRYOVER	UNDER LIMITATION
Abstrac	cters, Board of Examiners					
058	Enf of Stds - Abstracters	\$	24,473	\$ 21,349	761.52	\$ 2,362
Accoun Nebra	ntability & Disclosure Commission, iska					
094	Administration	-	394,520	358,805	14,354.96	21,360
Adminis	strative Services					
049	Departmental Administration		1,568,449	1,229,642	46,909.91	291,897
101	Chief Information Officer		311,383	187,628	7,220.14	116,535
170	Intgovt Data Services		258,463	209,994	8,195.07	40,274
171	Materiel Division		2,780,374	2,301,113	87,453.78	391,807
172	Imservices Division		13,490,023	11,961,498	467,230.17	1,061,295
173	Communications Division		2,343,249	1,851,316	70,751.24	421,182
180	Transportation Services Bureau		468,399	373,470	14,873.77	80,055
245	Public Safety Comm System		309,651	262,932	10,087.01	36,632
509	Budget Division		893,375	704,024	27,094.02	162,257
535	Risk Management Division		175,821	132,319	5,850.42	37,652
560	State Building Division		3,283,700	2,767,957	104,946.87	410,796
567	Accounting Division		1,938,483	1,525,333	56,662.16	356,488
573	Building Renewal - Operations		340,763	284,291	9,203.28	47,269
605	Personnel Division		7,159,598	6,042,116	283,204.34	834,278
606	Benefits Administration		231,117	224,853	6,264.64	(1)
	Employee Relations Division		254,758	237,317	9,487.60	7,953
685	Capitol Commission		1,189,085	1,138,679	43,395.56	7,010
		-	36,996,691	31,434,482	1,258,830	4,303,379
Aerona	utics, Department of					
	Development & Enforcement		1,257,731	1,157,774	41,675.16	58,282
596	State Owned Aircraft		168,604	67,714	1,029.22	99,861
			1,426,335	1,225,488	43,734	157,113
Agricult	ture, Department of					
027	Departmental Administration		1,347,062	1,326,175	49,805.10	(28,918)
056	Weights & Measures		838,233	791,897	27,308.73	19,027
057	Bureau of Dairies and Foods		996,280	952,293	41,573.80	2,413
061	Agricultural Laboratories		1,047,961	978,884	38,185.68	30,891
063	Bureau of Animal Industry		1,609,409	1,511,107	57,793.48	40,509
333	Bureau of Plant Industry		1,504,616	1,387,989	50,530.04	66,097
382	Potato Development		21,587	13,805	20,055.35	(12,273)
387	Poultry Development		49,505	48,079	1,849.75	(424)
564	Agriculture Development		41,607	37,817	1,784.56	2,005
			7,456,260	7,048,046	288,886	119,328
Arts Co	ouncil, Nebraska					
326	Promotion of the Arts		497,028	473,775	18,229.45	5,024

SCHEDULE OF PERSONAL SERVICE LIMITATION BY PROGRAM (Continued)

AGENCY/PROGRAM	LIMITATION	ACTUAL	CERTIFIED PSL CARRYOVER	UNDER LIMITATION
Attorney General				
011 Salary - Attorney General	95,000	95,000		0
270 Administration	273,899	225,263		48,636
271 Civil Bureau	920,000	804,684		115,316
272 Criminal Bureau	2,327,000	2,288,298		38,702
273 Legal Services Bureau	675,000	628,024		46,976
274 Public Protection Bureau	1,500,000	1,383,115		116,885
290 State Settlement Funds	51,830	50,811		1,019
575 Byrne Grants	196,661 6,039,390	163,078 5,638,273	 -	33,583 401,117
	6,039,390	5,030,273		401,117
Auditor of Public Accounts	05.000	05.000		•
010 Salary - State Auditor	85,000	85,000		0
506 State Ag & County Post Audits 525 Cooperative Audits	1,671,990 1,151,363	1,482,863 949,317		189,127 202,046
525 Cooperative Addits	2,908,353	2,517,180		391,173
B 11 15 B 1 1 1	2,300,333	2,017,100		331,173
Banking and Finance, Department of 065 Enf of Stds - Financial Instit	2 257 244	2 701 056	100 272 10	AEC 000
066 Enf of Stds - Securities	3,357,211 915,509	2,791,056 786,506	109,273.19 32,215.01	456,882 96,788
	4,272,720	3,577,562	141,488	553,670
Barber Examiners, Board of				
	04.242	05 045	2 404 00	E 477
080 Enf of Stds - Barbering	94,213	85,245	3,491.00	5,477
Blind and Visually Impaired, Commission for the				
357 Blind and Visually Impaired	2,152,524	1,995,044	74,432.97	83,047
Brand Committee, Nebraska				
075 Nebraska Brand Committee	2,648,456	2,423,112	20,494.80	204,849
Corn Development, Utilization and Marketing Board, Nebraska				
384 Corn Development Board	448,071	375,168	15,415.65	57,487
Correctional Services, Department of				
200 Adult Operations				0
260 Secure Youth Facility	2,943,450	2,795,580	94,720.97	53,149
300 Tecumseh Correctional Center	14,788,937	13,996,831	489,811.34	302,295
368 CCC - Lincoln	1,963,637	1,843,811	63,885.38	55,941
369 CCC - Omaha	1,187,123	1,122,937	41,036.39	23,150
370 Central Office	20,195,334	18,814,286	1,274,752.46	106,296
372 State Penitentiary	17,450,599	16,737,220	593,914.25	119,465
373 Center for Women - York	4,905,723	4,644,675	170,083.78	90,964
375 Diag & Eval Center 376 Lincoln Correctional Center	5,233,335 9,008,313	5,015,248 8,503,684	182,453.43 303,268.95	35,634 201,360
377 Omaha Correctional Center	6,396,028	6,038,861	219,521.90	137,645
386 McCook Work Camp	2,607,174	2,458,327	84,579.78	64,267
389 Adult Parole	2,126,009	2,024,389	83,207.85	18,412
390 Federal Surplus Property	185,950	170,518	5,259.41	10,173
563 Correctional Industries	3,561,492	3,242,431	120,554.79	198,506
	92,553,104	87,408,798	3,727,051	1,417,255

SCHEDULE OF PERSONAL SERVICE LIMITATION BY PROGRAM (Continued)

AGENCY/PROGRAM	LIMITATION	ACTUAL	CERTIFIED PSL CARRYOVER	UNDER LIMITATION
Criminal Justice, Commission on				
Law Enforcement and				
150 Juvenile Services Act	63,357	53,949	1,788.06	7,620
198 Central Administration	625,789	540,407	19,157.88	66,224
199 Law Enforcement Training Center	855,820	797,453	30,795.71	27,571
201 Victim/Witness Assistance	47,875	43,513	1,519.14	2,843
203 Jail Standards Board	179,788	173,219	6,435.56	133
204 Office of Violence Prevention	73,479	63,498	2.075.74	9,981
215 Criminal Justice Info System 220 Comm Corrections Council	98,914 226,146	90,173 176,156	3,875.71 7,186.16	4,865 42,804
220 Comm Corrections Council	2,171,168	1,938,368	70,758	162,042
Deaf/Hard of Hearing, Commission for the	, ,	, ,	· · · · · · · · · · · · · · · · · · ·	,
578 Hearing Impaired	516,067	446,665	13,918.84	55,483
• '				33, .33
Dry Bean Commission 137 Dry Bean Commission	38,741	30,795	1,308.26	6,638
137 Dry Bean Commission	30,741	30,793	1,308.20	0,030
Economic Development, Department of	06.760	90.057		6.705
134 Rural Development Comm 600 Administration	86,762 902,392	80,057 796,879	31,953.03	6,705 73,560
601 Community & Rural Development	1,057,236	790,879 781,012	28,855.36	247,369
603 Industrial Recruitment	1,560,426	1,343,083	75,168.08	142,175
618 Tourism Promotion	742,084	571,919	20,845.02	149,320
	4,348,900	3,572,950	156,821	619,129
Education, State Department of		_		_
025 Commissioner's Office	11,629,337	11,073,547	5,457.73	550,332
161 Education Innovation	454,084	432,352	104.03	21,628
351 Vocational Rehab	10,434,328	9,786,273	159.21	647,896
352 Disability Determinations	3,732,772	3,307,816	15,392.97	409,563
401 School for the Deaf	12,875	7,188	· -	5,687
402 School for the Visually Handicapped	12,875	6,070	-	6,805
440 Human Resources	1,000		-	1,000
441 Curriculum/Instruction/Innovation	10,000		-	10,000
442 Diversity Population: Equity Instruction	40,000	2,621	-	37,379
444 Office of Early Childhood	2,000	712	-	1,288
448 Diversity Population: Special Education	14,500	12,015	-	2,485
449 Federal Programs	100,000	83,684	-	16,316
614 Professional Practices Comm	67,000 26,510,771	67,000 24,779,278		1,710,379
	20,010,771	27,113,210	21,114	1,710,379
Educational Lands and Funds, Board of 529 Land Surveys	206,979	206,979		0
529 Cand Surveys 582 School Land Trust	1,545,000	1,412,583		132,417
	1,751,979	1,619,562		132,417

SCHEDULE OF PERSONAL SERVICE LIMITATION BY PROGRAM (Continued)

AGENCY/PROGRAM	LIMITATION	ACTUAL	CERTIFIED PSL CARRYOVER	UNDER LIMITATION
Educational Telecommunications				
Commission, Nebraska				
533 Network Operations	2,963,389	2,846,086	93,123.55	24,179
566 Public Radio	175,711	169,739	5,971.45	11
	3,139,100	3,015,825	99,095	24,180
Electrical Board, Nebraska				
197 Public Protection	874,296	823,467	45,348.15	5,481
Energy Agency				
106 Energy Office Administration	1,399,362	1,238,188	46,089.82	115,084
107 School Weatherization	1,000,002	1,200,100	10,000.02	0
	1,399,362	1,238,188	46,090	115,084
Engineers and Architects, Board of				
Examiners for Professional				
082 Enf of Stds - Eng & Architects	366,254	283,616	11,316.16	71,322
Environmental Quality, Department of				
513 Administration	1,877,365	1,850,085	81,770.40	(54,490)
586 Water Quality	5,326,421	4,798,284	170,613.85	357,523
587 Waste Management	2,367,050	2,214,894	85,174.70	66,981
588 Air Quality	2,241,174	2,130,488	73,689.22	36,997
	11,812,010	10,993,751	581,862	236,397
Equal Opportunity Commission				
059 Enforcement of Standards	1,122,616	1,039,853	40,366.45	42,397
Ethanol Board, Nebraska				
516 Nebraska Ethanol Board	298,487	259,332	10,252.84	28,902
Fire Marchal State				_
Fire Marshal, State 225 General Operations	2,451,555	2,188,354	92,123.68	171,077
226 Pipeline Safety	183,545	167,434	7,077.06	9,034
227 Underground Storage Tanks	675,712	338,781	11,928.87	325,002
229 Cigarette Ignition Testing	28,934	14,863	1,108.60	12,962
340 Training Division	492,211	470,080	22,130.48	1
	3,831,957	3,179,512	134,369	518,076
Foster Care Review Board, State				
116 Foster Care Review Board	1,080,967	1,080,112	854.81	0
Game and Parke Commission				
Game and Parks Commission 162 Environmental Trust	250,684	225,135	8,794.79	16,754
330 Habitat Development	1,061,850	986,121	41,774.49	33,955
336 Wildlife Conservation	12,845,487	11,033,222	353,896.02	1,458,369
337 Administration	2,724,698	2,282,553	82,371.98	359,773
549 Parks - Admin & Operation	11,350,832	9,473,670	639,246.67	1,237,915
550 Planning & Trails Coordination	161,019	106,269	7,494.83	47,255
617 Engineering & Area Maintenance	1,508,538	1,312,343	50,508.23	145,687
	29,903,108	25,419,313	1,184,087	3,299,708

AGENCY/PROGRAM	LIMITATION	ACTUAL	CERTIFIED PSL CARRYOVER	UNDER LIMITATION
Governor				
002 Salary - Governor	105,000	105,000	-	0
018 Policy Research Office	508,634	430,994	-	77,640
021 Office of the Governor	697,785	586,421	22,320.08	89,044
	1,311,419	1,122,415	22,320	166,684
Grain Sorghum Development, Utilization				
and Marketing Board				
406 Grain Sorghum Development	61,773	50,944	1,964.32	8,865
Health and Human Services, Department of				
032 Medicaid Rx Act Admin	350,903	126,416	3,816.30	220,671
033 Department Central Office	4,218,507	·	-	4,218,507
178 Professional Licensure	2,425,113	2,046,228	76,755.00	302,130
179 Public Health	6,203,915	5,914,077	219,411.00	70,427
250 Juvenile Services	201,938		=	201,938
261 General Operations	22,588,263	21,693,292	821,414.23	73,557
262 Public Health Administration	15,104,083	14,533,227	559,552.00	11,304
263 Medicaid and LTC Admin	6,608,969	6,317,751	252,550.91	38,667
264 Children and Family Svs Adm	377,924	335,696	17,295.79	24,932
265 Protection and Safety	26,391,171	24,950,169	1,046,785.69	394,216
266 Economic and Family Support	34,500,000	33,066,118	1,257,618.94	176,263
267 Dev Disabilities Service Coord	7,679,717	7,189,994	186,424.63	303,298
268 Behavioral Health Admin	1,327,656	1,189,842	51,245.12	86,569
269 Dev Disabilities Admin	1,731,400	1,632,403	5,496.84	93,500
315 Office of Juvenile Services	240,487	231,621	8,865.98	0
361 Hastings Regional Center	4,295,457	4,072,402	138,849.41	84,206
363 Lincoln Regional Center	21,705,205	20,756,940	5,492.00	942,773
364 Juvenile Parole	356,683	194,092	-	162,591
365 Mental Health	118,066	,	-	118,066
371 YRTC - Geneva	4,011,421	3,840,542	144,293.00	26,586
374 YRTC - Kearney	6,298,541	5,843,174	253,376.00	201,991
379 CBRS - Eval and Screening	39,555	24,590	867.4	14,098
421 Beatrice State Develop Center	26,200,819	25,431,625	769,193.34	1
510 Vets Home System Admin	1,365,651	273,290	7,019.00	1,085,342
519 Grand Island Veterans Home	11,753,636	11,222,462	390,782.00	140,392
520 Norfolk Veterans Home	7,086,735	6,752,199	245,897.00	88,639
521 Scottsbluff Veterans Home	3,677,871	3,306,361	114,715.00	256,795
522 Eastern NE Veterans Home	5,468,708	5,217,000	182,637.00	69,071
621 Stem Cell Research	15,000	4,000	-	11,000
622 Cancer Research	88,454	57,435	2,040.00	28,979
870 Norfolk Sex Offender Treatment	9,020,970	8,252,649	296,887.90	471,433
	231,452,818	214,475,595	7,780,150	9,197,073

AGENCY/PROGRAM	LIMITATION	ACTUAL	CERTIFIED PSL CARRYOVER	UNDER LIMITATION
Historical Society, Nebraska State				
043 Departmental Administration	1,127,535	1,014,794	38,702.83	74,038
258 Library/Archives Division	594,506	568,814	19,252.28	6,440
541 Museum Operation	228,582	149,389	5,988.53	73,204
542 Branch Museums	337,144	287,222	12,682.17	37,240
543 Archeology Division	395,658	270,660	11,552.91	113,445
552 Historical Preservation	539,383	472,459	17,271.64	49,652
647 Skeletal Remains Protection	14,416	1,583	0.00	12,833
653 Ford Conservation Center	256,126	204,430	9,360.33	42,336
	3,493,350	2,969,351	114,811	409,188
Indian Affairs, Commission of				
584 Indian Affairs	165,174	107,882	4,016.66	53,275
Industrial Relations, Commission of				
490 Commissioner Expenses	69,919	67,573	2,345.00	1
531 Administration	132,809	122,370	4,920.00	5,519
	202,728	189,943	7,265	5,520
Insurance, Department of				
068 Medical Professional Liability	50,944	17,798	651.41	32,495
069 Enf of Stds - Insurance	7,104,599	5,464,239	209,825.66	1,430,534
	7,155,543	5,482,037	210,477	1,463,029
Investment Council, Nebraska				
610 Investments Administration	891,079	730,185	31,409.99	129,484
Labor, Department of				
031 Division of Employment	17,172,626	13,058,924	551,241.92	3,562,460
194 Public Protection	1,767,353	1,197,304	38,377.94	531,671
	18,939,979	14,256,228	627,998	4,055,753
Legislative Council				
001 Salaries - Legislature	588,000	587,440	_	560
122 Legislative Services	6,397,368	5,561,722	175,951	659,695
123 Clerk of Legislature	2,680,038	2,060,407	51,298	568,333
126 Legislative Research	562,819	348,389	9,971	204,459
127 Revisor of Statutes	1,012,866	877,178	13,391	122,297
129 Legislative Audit	323,967	235,893	7,045	81,029
504 Office of Public Counsel	834,646	709,818	25,610	99,218
638 Fiscal and Program	1,221,192	1,138,880	21,109	61,203
	13,620,896	11,519,727	304,375	1,796,794
Library Commission, Nebraska				
252 Library Operations	2,065,808	1,911,361	69,713.47	84,734
302 Library Development	53,642	16,202	418.74	37,021
	2,119,450	1,927,563	70,132	121,755
Lieutenant Governor				
008 Salary - Lieutenant Governor	75,000	75,000	-	0
124 Office - Lieutenant Governor	23,745	7,876	312.32	15,557
	98,745	82,876	312	15,557
				,

AGENCY/PROGRAM	LIMITATION	ACTUAL	CERTIFIED PSL CARRYOVER	UNDER LIMITATION
Liquor Control Commission, Nebraska				
073 Licensing & Regulation	612,866	520,273	20,227.31	72,366
Mexican-Americans Commission on				
537 Mexican-American Commission	130,114	112,496	4,531.78	13,086
Military, Department of 192 Governor's Emergency Program 544 National & State Guard	1,257,330 5,311,556	856,211 5,111,473	15,542.29 180,909.06	385,577 19,174
545 Emergency Management	1,726,155	1,426,926	55,797.10	243,432
	8,295,041	7,394,610	252,248	648,183
Motor Vehicle Industry Licensing Board, Nebraska				
076 Enf of Stds - Auto Industry	465,545	423,545	16,015.60	25,984
Motor Vehicles, Department of 070 Enf of Stds - Motor Vehicles 644 Highway Safety	7,582,308	7,098,377	269,969.39	213,962 0
	7,582,308	7,098,377	269,969	213,962
Natural Resources, Department of 334 Soil and Water Conservation	5,978,809	5,231,785	200,506.85	546,517
Oil and Gas Conservation Commission, Nebraska				
335 Oil and Gas Conservation	534,546	420,689	16,501.88	97,355
Pardons, Board of				
320 Parole Board Salaries 358 Board of Parole	374,803 216,214	373,142 194,625	- 7,665.98	1,661 13,923
	591,017	567,767	7,666	15,584
Postsecondary Education, Coordinating Commission for				
 297 Math/Science Grant Program 640 Postsecondary Education 650 College Access Challenge Grant 691 Access College Early SCH PRG 	16,761 811,420 66,207	9,872 735,649 55,584		6,889 75,771 10,623 0
- '	894,388	801,105		93,283
Power Review Board, Nebraska				
072 Enforcement of Standards	195,917	183,427	6,003.75	6,486
	100,017	100,721	0,000.70	0,400
Public Accountancy, Nebraska State Board of				
084 Enforcement of Standards	176,828	166,752	6,001.05	4,075
Public Advocacy, Commission on 425 Operations	674,058	664,540		9,518

AGENCY/PROGRAM	LIMITATION	ACTUAL	CERTIFIED PSL CARRYOVER	UNDER LIMITATION
Public Service Commission				
014 Salaries - Public Serv Comm	375,000	375,000		0
019 Modular Housing Units	407,689	203,178		204,511
054 Enf of Stds - Common Carriers	1,154,587	1,095,957		58,630
060 Grain Warehouse Survey	6,860			6,860
064 Telephone Relay System	61,385	58,478		2,907
071 NE Internet Enhmt Fund 583 Enhanced Wireless 911 Fund	7,892 255,685	7,648 199,641		244 56,044
686 Universal Service Fund	309,837	302,350		7,487
790 Natural Gas Regulation	385,702	221,197		164,505
792 Major Oil Pipline Siting	34,338	10,225		24,113
, ,	2,998,975	2,473,674	-	525,301
Racing Commission, State				
074 Enf of Stds - Horseracing	543,217	348,533	14,551.53	180,132
Real Estate Appraiser Board				
079 Appraiser Licensing	142,105	127,921	3,971.28	10,213
Real Estate Commission, State				
077 Enf of Stds - Real Estate	536,314	508,517	19,942.63	7,854
Retirement Systems, Public Employees	0.407.404	4 000 400	74.007.00	440.004
041 Retirement/Deferred Comp Adm	2,107,404	1,922,192	74,927.82	110,284
042 Board Member Expenses	7,250 2,114,654	4,950 1,927,142	450 75,378	1,850 112,134
		· · · · · · · · · · · · · · · · · · ·		,
Revenue, Department of				
013 Salary - State Tax Commissioner	149,155	141,429	5,442.32	2,284
102 Revenue Administration 111 Motor Fuel Tax	15,543,072 1,457,213	13,900,512 1,007,986	529,808.86 38,480.64	1,112,751 410,746
112 Property Tax Assessment	3,367,997	2,389,194	165,991.13	812,812
160 Lottery Administration	1,287,465	1,015,632	36,792.08	235,041
165 Charitable Gaming	1,375,564	1,064,991	34,687.11	275,886
	23,180,466	19,519,744	811,202	2,849,520
Roads, Department of				
113 Branch Rail Revitalization			-	0
568 Highway Administration	9,726,059	9,009,489	306,187.89	410,382
569 Construction	46,689,721	43,072,721	1,743,943.08	1,873,057
572 Service and Support	6,806,647	6,315,679	242,483.00	248,485
574 Highway Maintenance	43,502,722 106,725,149	37,627,994 96,025,883	1,489,181.20 3,781,795	4,385,547 6,917,471
	100,723,143	90,023,003	3,701,793	0,917,471
Secretary of State				
009 Salary - Secretary of State	85,000	85,000		0
022 Departmental Administration	206,850	161,163		45,687
045 Election Administration	341,450	271,470		69,980
051 Enf of Stds - Corporations	333,871	282,924		50,947
053 Enf of Stds - Collection Agencies	47,109	43,147		3,962
086 Enf of Stds - Records Mgmt 089 Comm Code Central Filing	559,999 430,269	460,390 341,716		99,609 88,553
-	2,004,548	1,645,810		358,738

AGENCY/PROGRAM	LIMITATION	ACTUAL	CERTIFIED PSL CARRYOVER	UNDER LIMITATION
State Patrol, Nebraska				
189 Command & Support	7,297,590	7,025,414	240,390.78	31,785
190 Criminal Investigations	11,705,220	9,847,475	146,677.12	1,711,068
195 Road Operations	17,137,030	17,016,563	93,356.07	27,111
205 Carrier Enforcement	6,409,073	5,748,016	86,206.90	574,850
575 Byrne Grants	1,028,972	683,830	11,324.52	333,817
630 State Capitol Security	699,556	583,877	20,421.35	95,258
850 Public Safety Comm System	125,800	82,564	2,814.28	40,422
	44,403,241	40,987,739	601,191	2,814,311
State Treasurer				
012 Salary - State Treasurer	85,000	85,000		0
024 State Disbursement Unit	1,285,935	1,067,567		218,368
503 Treasury Management	395,000	376,163		18,837
505 Educational Savings Plan	83,000	75,119		7,881
512 Unclaimed Property	329,758	279,593		50,165
659 Long-Term Care Savings Plan	22,937	12,983		9,954
	2,201,630	1,896,425	- -	305,205
Supreme Court				
003 Salaries - Supreme Court Judges	999,317	962,441	-	36,876
004 Salaries - Appellate Court Judges	813,730	792,370	-	21,360
005 Salaries - Retired Judges	55,832	55,372	460.09	(0)
006 Salaries - Dist & Juv Judges	8,847,524	8,611,918	=	235,606
007 Salaries - County Judges	7,441,049	7,085,438	-	355,611
034 Court Administrator	3,377,180	3,107,944	-	269,236
040 State Law Library	73,000	72,127	=	873
235 Prob Contractual Serv	566,295	293,662	-	272,633
396 County Court System	11,533,166	10,886,640	16,486.00	630,040
397 Statewide Probation	12,630,087	12,136,841	15,094.21	478,152
398 Intensive Probation	2,080,412	2,036,898	3,079.66	40,434
399 District Court Reporters405 Court Of Appeals	3,400,000 800,000	3,359,019 778,625	=	40,981
420 Specialized Court Operations	1,027,472	959,811	-	21,375 67,661
435 Community Corrections	1,716,092	1,615,107	2,675.51	98,309
570 Computer Automation	522,333	498,736	2,070.01	23,597
	55,883,489	53,252,949	37,795	2,592,745
Toy Favelination and Raylow Commission				
Tax Equalization and Review Commission 115 Operations	576,083	485,929	17,792.90	72,361
113 Operations	370,003	403,929	17,792.90	72,301
Veterans' Affairs, Department of				
036 Department Administration	610,661	577,258	19,415.36	13,988
037 Veteran Cemetery System	138,540	130,570	5,065.53	2,904
	749,201	707,828	24,481	16,892
Wheat Development, Utilization, and Marketing Board, Nebraska				
381 Nebraska Wheat Board	132,977	106,310	4,114.73	22,552

AGENCY/PROGRAM		LIMITATION	ACTUAL	 ERTIFIED PSL CARRYOVER	UNDER LIMITATION
Workers' Compensation Court, Nebraska					
526 WC Judges' Salaries		924,375	922,844		1,531
530 WC Court Administration		2,103,421	2,006,884		96,537
635 Acting Judges' Salaries		51,339			 51,339
		3,079,135	2,929,728	-	149,407
TOTAL STATE	\$	797,993,496	\$ 723,747,158	\$ 23,391,850	\$ 50,854,488
NEBRASKA STATE COLLEGES *	•		46,214,280		
UNIVERSITY OF NEBRASKA *			725,169,669		
TRUST FUNDS			125,281,678		
TOTAL GROSS PAY TO EMPLOYEES			\$ 1,620,412,785		

^{*} Nebraska State Colleges and University of Nebraska are not subject to personal service limitations

ANALYSIS OF PERSONAL SERVICES

For the years ended June 30, 2008 through June 30, 2012

	2008	2009	2010	2011	2012
TOTAL GROSS PAY TO EMPLOYEES	\$ 1,468,748,319	\$ 1,524,515,817	\$ 1,609,256,976	\$ 1,600,108,330	\$ 1,620,412,785
STATE CONTRIBUTIONS:					
Health Insurance	204,430,775	218,976,237	236,702,905	243,431,968	243,771,915
Social Security and Medicare	93,815,126	94,284,719	98,018,046	98,001,401	97,957,208
Retirement	98,300,810	102,163,721	110,257,009	111,457,117	110,294,041
Workers' Compensation Wage Loss	14,089,659	14,985,517	10,810,754	14,755,972	14,185,624
Life Insurance	707,102	695,342	1,196,300	1,579,367	1,577,783
Unemployment Insurance	1,527,971	2,059,237	2,699,634	3,207,114	3,232,956
Tuition Assistance	3,617,308	4,004,231	4,384,585	4,672,772	5,307,696
Other State Contributions	309,661	299,123	295,811	299,662	309,006
TOTAL STATE CONTRIBUTIONS	416,798,412	437,468,127	464,365,044	477,405,373	476,636,229
TOTAL PERSONAL SERVICES	\$ 1,885,546,731	\$ 1,961,983,944	\$ 2,073,622,020	\$ 2,077,513,703	\$ 2,097,049,014

AGENCY	2008	2009	2010	2011	2012
Abstracters, Board of Examiners Cash	\$ 99,557	\$ 72,328	\$ 116,515	\$ 76,988	\$ 114,742
Cuon	Ψ 55,561	Ψ 12,020	Ψ 110,010	Ψ 70,000	Ψ 114,742
Accountability and Disclosure					
Commission, Nebraska Cash	928,263	977,808	966,529	993,076	1,023,671
Casii	320,203	377,000	300,323	333,070	1,023,071
Administrative Services					
Cash	65,669,455	68,892,808	56,356,030	51,149,124	44,533,536
Federal	(16,851,889)	(16,746,917)	(835,838)	(23,596,825)	(9,394,956)
Revolving	56,076,748	71,288,385	70,125,959	73,370,001	84,017,376
Trust	17,125,693	25,618,981	50,128,806	70,397,197	68,565,500
	122,020,007	149,053,257	175,774,957	171,319,497	187,721,456
Aeronautics, Department of					
Cash	5,353,896	6,073,120	6,106,281	6,369,369	6,991,218
Trust	6,544,546	6,591,059	6,606,533	6,625,566	7,006,523
	11,898,442	12,664,179	12,712,814	12,994,935	13,997,741
	,,	, , , , , , , , , , , , , , , , , , , ,	, ,-	, , , , , , , , , , , , , , , , , , , ,	-,,
Agriculture, Department of					
Cash	3,010,735	3,813,016	2,737,157	3,154,510	3,271,168
Federal	3,240,672	3,354,884	3,231,317	3,111,617	3,527,863
Revolving	13,748	22,884	4,698	13,574	33,820
	6,265,155	7,190,784	5,973,172	6,279,701	6,832,851
Agriculture, State Board of					
Cash	849,703	6,016,267	972,492	895,000	1,008,670
Trust	•	, ,	7,995,979	,	
	849,703	6,016,267	8,968,471	895,000	1,008,670
Arts Council, Nebraska					
Cash	6,732	11,294	10,144	(1,075,141)	16,804
Federal	75,935	71,349	34,883	116,770	85,443
	82,667	82,643	45,027	(958,371)	102,247
Attorney General					
Cash	2,730,599	4,359,828	5,563,932	4,892,060	6,011,928
Federal	145,042	67,859	224,970	197,640	65,967
Revolving	69,074	79,171	99,090	49,460	53,443
Trust	237,136	418,092	518,489	224,795	153,570
	3,181,851	4,924,950	6,406,481	5,363,955	6,284,908
	0,101,001	4,024,000	0,400,401	0,000,000	0,204,000
Auditor of Public Accounts					
Cash	154,586	45,843	196,374	373,396	485,402
Banking and Finance, Department of					
Cash	22,251,643	26,487,606	26,031,013	12,718,258	16,587,231
				,,	. 3,55.,201
Barber Examiners, Board of					
Cash	188,050	180,025	204,183	176,407	192,980

AGENCY	2008	2009	2010	2011	2012
Blind and Visually Impaired, Commission for					
Cash	82,774	73,788	53,427	32,906	149,933
Federal	253,848	449,169	258,532	335,655	34,712
Trust	228,257	203,443	197,580	173,958	60,626
_	564,879	726,400	509,539	542,519	245,271
Brand Committee, Nebraska					
Cash	715,819	641,575	710,877	704,991	808,907
Corn Development, Utilization and Marketing Board, Nebraska					
Cash	1,444,940	765,088	934,574	1,324,770	1,188,922
Federal	43,606	2,463	28,494		
_	1,488,546	767,551	963,068	1,324,770	1,188,922
Correctional Services, Department of					
Cash	1,228,812	1,268,537	1,072,314	1,223,891	1,474,537
Federal	778,132	1,222,497	1,301,175	1,117,530	1,210,807
Revolving	9,286,838	9,384,649	10,399,049	13,714,955	14,174,617
Trust	4,912,853	5,191,635	5,179,638	5,885,002	6,093,758
<u>-</u>	16,206,635	17,067,318	17,952,176	21,941,378	22,953,719
Criminal Justice, Commission on Law Enforcement and					
Cash	1,979,341	2,313,917	1,994,667	2,575,227	2,692,433
Federal	903,395	911,499	826,338	878,374	623,566
_	2,882,736	3,225,416	2,821,005	3,453,601	3,315,999
Dairy Industry Development Board, Nebraska					
Cash	80,027	92,205	89,216	176,020	87,234
Deaf/Hard of Hearing, Commission for the					
Cash	29,266	41,204	33,510	29,372	18,456
Dry Bean Commission Cash	260,445	259,472	264,383	195,120	138,081
_	200,443	239,472	204,363	193,120	130,001
Economic Development, Department of					
Cash	40,508,471	39,546,236	32,709,431	26,922,905	28,320,983
Federal	4,395,459	4,598,600	6,010,547	5,338,893	10,443,506
-	44,903,930	44,144,836	38,719,978	32,261,798	38,764,489
Education, State Department of	40.057.400	40.004.000	44.005.004	44.740.040	44 000 000
Cash	16,357,162	18,001,888	11,995,884	14,718,942	14,926,382
Federal	7,836,102	9,373,037	10,507,537	11,454,303	11,430,052
Revolving	292,665	279,884	253,922	238,825	255,284
Trust	63,018,962 87,504,891	58,974,597 86,629,406	64,185,579 86,942,922	63,110,939 89,523,009	62,534,513 89,146,231
_	01,004,001	00,023,400	00,042,822	00,020,000	00,140,201
Educational Lands and Funds, Board of	4.00 / 000	0.010.000	4.0=4.000	0 =	0.000.00
Cash Trust	4,034,600 452,609,600	3,949,670 391,022,028	4,251,236 447,512,408	3,547,732 529,703,095	3,683,364 533,039,989
- Tuot					

AGENCY	2008	2009	2010	2011	2012
Educational Telecommunications					
Commission, Nebraska					
Cash	1,950,626	626,445	504,190	947,173	557,475
Federal	4,392	4,392	4,392	4,392	4,392
Trust	42,147	25,287	25,458	38,330	22,000
	1,997,165	656,124	534,040	989,895	583,867
Electrical Board, Nebraska					
Cash	1,307,453	1,385,398	802,672	716,254	447,580
Energy Agency (1)					
Cash		788,708	500,553	430,849	491,769
Federal		874,673	1,405,951	12,081,460	12,808,017
Trust		32,473,092	33,042,241	33,677,327	34,211,201
		34,136,473	34,948,745	46,189,636	47,510,987
Engineers and Architects, Board of Examiners for Professional					
Cash	875,257	890,075	739,761	770,136	895,175
Environmental Quality, Department of					
Cash	24,384,517	25,361,972	18,519,587	18,152,737	15,721,326
Federal	1,311,049	1,661,307	1,018,030	2,247,235	2,080,281
Trust	270,810,743	286,726,253	321,554,588	344,035,388	356,418,245
	296,506,309	313,749,532	341,092,205	364,435,360	374,219,852
Equal Opportunity Commission					
Federal	679,065	661,888	762,212	900,320	958,147
Ethanol Board, Nebraska					
Cash	24,457,743	10,436,936	9,376,086	3,147,534	1,506,106
Federal	2,368	2,479	2,561	2,649	2,719
	24,460,111	10,439,415	9,378,647	3,150,183	1,508,825
Fire Marshal, State					
Cash	2,306,264	2,173,855	2,052,423	2,218,034	2,360,654
Federal	80,765	121,796	66,032	80,028	32,132
	2,387,029	2,295,651	2,118,455	2,298,062	2,392,786
Foster Care Review Board, State					
Cash	13,249	14,034	14,646	16,927	16,265
Trust	17,654	17,983	17,888	18,102	18,029
	30,903	32,017	32,534	35,029	34,294
Game and Parks Commission					
Cash	66,615,658	73,889,485	77,988,312	82,868,606	92,963,606
Federal	814,668	908,494	582,832	1,493,399	959,816
	67,430,326	74,797,979	78,571,144	84,362,005	93,923,422
Geologists, Board of	40.000	10.5=5		50	## 1C-
Cash	48,338	48,956	57,456	56,520	58,463
Governor (1)					
Cash	1,134,445				
Federal	1,224,438				
Trust	32,189,206 34,548,089				
	3/1 5/1X HXU				

AGENCY	2008	2009	2010	2011	2012
Grain Sorghum Development, Utilization and Marketing Board					
Cash	141,435	105,982	144,996	101,466	120,157
	141,400	100,302	144,550	101,400	120,107
Health and Human Services, Department of(2)				
Cash	64,430,259	66,985,367	55,486,545	59,344,503	60,478,025
Federal	35,148,274	58,886,407	57,329,782	58,460,451	46,115,316
Trust Distributive	419,816,621	338,554,481	365,669,663	412,951,150	373,203,754 77,305
	519,395,154	464,426,255	478,485,990	530,756,104	479,874,400
– Historical Society, Nebraska State	, , , ,		, , , , , , , , , , , , , , , , , , , ,		
Cash	284,396	401,730	344,851	232,469	237,986
Federal	397,967	350,418	288,053	253,056	320,448
Trust	103,157	201,272	205,405	212,723	218,547
<u>-</u>	785,520	953,420	838,309	698,248	776,981
Indian Affairs, Commission on					
Cash	568	1,564	1,616	17,464	18,433
Federal _					24,100
-					42,533
Insurance, Department of					
Cash	17,891,727	21,351,874	17,675,452	12,519,470	13,324,757
Trust	8,160,032	8,270,508	7,872,868	8,000,485	8,772,333
_	26,051,759	29,622,382	25,548,320	20,519,955	22,097,090
Investment Council, Nebraska					
Cash	313,552	780,971	1,039,060	670,813	785,484
-					
Labor, Department of					
Cash	4,013,459	4,822,090	969,751	913,284	1,804,339
Federal Trust	1,270,090 34,615,215	2,072,424 40,492,734	1,763,440 47,428,681	2,755,639 53,286,031	2,997,514 53,472,222
Distributive	04,010,210	40,402,704	47,420,001	00,200,001	3,771
_	39,898,764	47,387,248	50,161,872	56,954,954	58,277,846
Land Commissions Chata Daniel of Franciscous for					
Land Surveyors, State Board of Examiners for Cash	36,933	50,895	37,451	53,757	40,636
	30,933	30,093	37,431	33,737	40,030
Landscape Architects, Board of					
Cash	19,396	21,074	22,909	22,266	25,087
Legislative Council					
Cash	363,513	382,726	411,920	231,084	233,714
Library Commission, Nebraska					
Cash	226,241	73,674	53,053	390,162	380,989
Federal	233,590	283,424	157,807	117,687	272,867
Trust	73,292	73,913	78,391	84,826	76,465
_	533,123	431,011	289,251	592,675	730,321
Liquor Control Commission, Nebraska					

AGENCY	2008	2009	2010	2011	2012
Mexican-Americans, Commission on					
Cash	3,883	4,065	100	100	100
Military, Department of					
Cash Construction	1,054,859 269	6,022,371 1	4,563,639 18	3,942,170	3,646,655
Federal	1,438,353	1,250,006	2,206,357	1,261,013	1,495,789
	2,493,481	7,272,378	6,770,014	5,203,183	5,142,444
Motor Vehicle Industry Licensing					
Board, Nebraska Cash	217,358	261,194	323,283	389,480	449,234
					-, -
Motor Vehicles, Department of Cash	14,680,479	16,099,863	17,797,554	18,144,956	17,778,112
Federal	(173,371)	(449,305)	(140,449)	23,484	(10,715)
Trust	46,612	46,612	46,612	46,612	46,612
	14,553,720	15,697,170	17,703,717	18,215,052	17,814,009
Natural Resources, Department of					
Cash	10,548,898	11,742,718	14,068,491	15,935,578	18,666,148
Federal	133,545	131,487	113,144	173,065	115,699
	10,682,443	11,874,205	14,181,635	16,108,643	18,781,847
Oil and Gas Conservation Commission, Net					
Cash Federal	792,255 362	566,850 (7,101)	862,717 (10,156)	717,972 (10,327)	660,182 (6,821)
Trust	28,228	29,553	30,531	36,615	37,590
	820,845	589,302	883,092	744,260	690,951
Postsecondary Education,					
Coordinating Commission for					
Cash	6,292,427	8,553,274	9,688,097	9,822,560	10,603,500
Federal Trust	21,097 14,861	11,070 15,613	11,622 15,967	12,019 11,117	12,339 11,413
Hust	6,328,385	8,579,957	9,715,686	9,845,696	10,627,252
	0,320,303	0,575,557	3,7 13,000	3,043,030	10,027,232
Power Review Board, Nebraska Cash	200,514	214,147	200,160	421,551	278,619
Odsii	200,514	214,141	200,100	421,001	270,013
Public Accountancy, Nebraska State Board Cash	of 618,321	600,721	435,761	437,124	497,036
	0.0,02.				.0.,000
Public Advocacy, Commission on					
Cash	1,657,193	1,918,461	1,742,938	1,609,255	1,542,289
Public Service Commission					
Cash Trust	22,385,691 1,911,125	31,019,756 2,273,857	35,773,164	38,567,737	47,037,976
11450	24,296,816	33,293,613	35,773,164	38,567,737	47,037,976
	_ :,200,0:0		,,		,30.,0.0
Racing Commission, State Cash	268,076	280,785	211,011	146,227	119,227
	200,010	200,100	211,011	110,221	, , , , , , ,
Real Estate Appraiser Board	262 005	222 106	204 440	224 520	464.060
Cash	362,805	322,186	201,410	324,538	464,069

AGENCY	2008	2009	2010	2011	2012
Real Estate Commission, State					
Cash	545,120	572,777	553,489	399,689	877,415
Retirement Systems, Public Employees'					
Cash Trust	621,729	2,215,739	2,866,148	1,814,782	1,371,548
Trust	8,758,526,695 8,759,148,424	6,896,743,493 6,898,959,232	8,075,121,944 8,077,988,092	9,747,508,646 9,749,323,428	9,400,557,538 9,401,929,086
	0,733,140,424	0,090,939,232	0,077,900,092	9,749,323,420	9,401,929,000
Revenue, Department of (3) Cash	21,294,447	22,974,755	21,174,029	18,298,927	17,432,859
Federal	21,294,447	22,914,133	21,174,029	10,290,921	17,432,039
Revolving	22,658	30,165	5,000,045	4.470.040	4 440 070
Trust Distributive	6,173,105	4,695,197	5,838,345	4,473,642	4,446,979 20,989,664
	27,511,314	27,700,117	27,012,374	22,772,569	42,869,502
Roads Department of					
Roads, Department of Cash	127,110,728	74,734,635	96,691,494	158,953,305	185,670,424
Federal			407,489	405,624	
Revolving	2,850,806 129,961,534	1,686,012 76,420,647	1,056,135 98,155,118	159,358,929	185,670,424
	120,001,001	70,120,011	00,100,110	100,000,020	100,010,121
Secretary of State Cash	9,198,718	7,877,436	6,168,097	5,720,710	4,934,235
Revolving	528,494	423,862	316,784	222,654	146,300
-	9,727,212	8,301,298	6,484,881	5,943,364	5,080,535
State Colleges					
Cash	18,622,029	20,610,718	26,980,748	31,126,678	31,033,192
Federal	780,265	776,810	507,699	718,268	626,109
Revolving Trust	3,477,153 (4,298,712)	3,880,730 (4,658,774)	7,510,067 (4,763,098)	9,703,756 (4,702,898)	10,453,341 (4,163,846)
Hust	18,580,735	20,609,484	30,235,416	36,845,804	37,948,796
	,			20,0 .0,00 .	0.,0.0,.00
State Patrol, Nebraska Cash	9,734,029	13,192,187	13,807,692	13,239,364	9,493,651
Federal	(278,654)	(321,221)	(470,490)	(389,827)	(366,445)
Revolving	72,150	262,815	433,213	729,678	837,453
	9,527,525	13,133,781	13,770,415	13,579,215	9,964,659
State Treasurer					
General	580,036,325	421,408,859	295,132,241	500,285,289	495,562,229
Cash Reserve	545,545,798	575,691,864	467,201,627	313,201,677	428,878,372
Cash	1,639,618	2,100,222	776,889	(453,457)	940,529
Construction Trust	65,961,087 90,737,258	55,737,532 88,834,840	28,648,435 102,781,377	20,930,344 117,528,396	32,700,428 112,195,238
Distributive			102,701,077	117,020,000	(19,869)
	1,283,920,086	1,143,773,317	894,540,569	951,492,249	1,070,256,927
Status of Women, Nebraska Commission of Cash	n the 2,315	918			
Supreme Court					
Cash	13,154,528	15,252,958	14,977,896	14,285,558	15,419,018
Federal	198,505	218,097	351,774	368,695	402,334

SCHEDULE OF FUND EQUITY BY FUND TYPE (Continued)

As of June 30, 2008 through June 30, 2012

AGENCY	2008	2009	2010	2011	2012
Tax Equalization and Review Commission Cash	157,716	197,156	137,227	182,108	145,193
Technical Community Colleges, Nebraska Coordinating Commission for Cash	4,620	4,836	4,996	5,167	5,305
University of Nebraska Cash Construction Federal Revolving Trust	132,761,975	141,351,302	208,846,976	243,116,140	270,699,143
	331,284	217,053	224,240	231,906	238,081
	8,159,972	10,362,303	6,125,791	9,604,011	4,705,754
	134,735,056	165,149,124	156,157,161	196,575,013	222,976,689
	348,841,044	326,902,204	322,028,499	349,526,909	355,730,414
	624,829,331	643,981,986	693,382,667	799,053,979	854,350,081
Veterans' Affairs, Department of	846	1,138	5,250	29,939	52,307
Cash	12,470	80,609	83,273	86,119	88,412
Construction	2,236,281	3,147,527	3,584,883	3,607,617	4,196,467
Trust	2,249,597	3,229,274	3,673,406	3,723,675	4,337,186
Wheat Development, Utilization and Marketing Board, Nebraska Cash	996,400	756,378	588,896	522,045	339,971
Workers' Compensation Court, Nebraska	13,369,105	9,471,010	8,765,913	6,761,707	5,964,293
Cash	95	95	95	95	95
Federal	6,915,342	5,989,965	4,976,748	4,057,836	3,050,957
Trust	20,284,542	15,461,070	13,742,756	10,819,638	9,015,345
STATE TOTALS GENERAL CASH RESERVE CASH CONSTRUCTION FEDERAL REVOLVING TRUST	580,036,325	421,408,859	295,132,241	500,285,289	495,562,229
	545,545,798	575,691,864	467,201,627	313,201,677	428,878,372
	787,163,275	783,458,928	828,390,335	899,523,895	972,421,040
	66,305,110	56,035,195	28,955,966	21,248,369	33,026,921
	52,288,241	81,104,383	94,071,923	89,516,393	91,576,847
	207,425,390	252,487,681	246,356,078	294,617,916	332,948,323
	10,521,636,953	8,518,875,445	9,867,882,003	11,750,519,406	11,379,976,637
	\$12,760,401,092	\$ 10,689,062,355	\$11,827,990,173	\$13,868,912,945	\$ 13,734,390,369

⁽¹⁾ Energy Agency was separated from the Governor on July 1, 2008.

⁽²⁾ Health and Human Service Agencies of Finance and Support, Health and Human Services, and Regulation and Licensure were combined to form the Department of Health and Human Services on July 1, 2007.

⁽³⁾ Includes the Department of Property Tax Assessment which was combined with the Department of Revenue on July 1, 2007.

SCHEDULE OF MAJOR AID PAYMENTS

For the years ended June 30, 2008 through June 30, 2012

PROGRAM	2008	2009	2010	2011		2012
Medicaid	\$ 1,453,517,107	\$ 1,522,502,139	1,546,563,829	1,539,046,677		1,534,554,729
Education Aid (1)	1,205,909,054	1,284,936,330	1,394,538,389	1,483,228,678		1,384,041,759
Higher Education Aid Payments and Scholarships	281,880,547	310,411,325	364,190,952	436,597,104		447,718,951
Welfare Client Eligibility & Service Vendor Payments		351,494,655	403,732,631	392,698,235		411,686,244
Property Tax Credit	104,393,442	113,383,081	114,346,175	113,689,195		113,843,519
Community Mental Retardation Programs	72,918,405	77,897,612	83,033,177	92,575,100		101,576,760
Behavioral Health Aid	101,283,360	87,272,822	94,973,458	96,789,960		94,970,043
Public Transportation Systems	54,478,820	56,554,293	48,577,217	87,435,317		86,833,421
Aid to Community Colleges	84,066,476	87,266,476	86,966,256	86,758,025		86,758,025
Community Health Programs	52,735,361	54,413,843	58,364,231	61,210,818		71,015,771
Aid to Local Government for Homestead Exemption	62,355,697	60,633,379	65,569,800	68,607,607		67,574,378
•						
Children's Health Insurance	44,991,405	48,394,034	46,052,152	50,838,132		53,939,052
Universal Service Fund	56,640,902	49,104,469	49,377,036	53,641,715		46,141,326
Energy Grants	8,532,835	9,892,236	19,929,285	40,972,320		42,804,565
Wastewater Treatment and Related Construction	32,466,981	33,689,160	47,072,557	52,448,302		42,314,123
Aid to Local Entities from Temporary School Fund	32,007,363	39,101,182	36,275,244	42,363,327		39,114,897
Economic Development	25,010,176	28,493,777	29,850,671	46,126,173		34,164,144
Governor's Emergency Program	70,741,340	41,681,641	14,365,460	26,047,637		32,774,792
Public Employee Retirement-def. benefit plans	19,134,688	19,468,215	25,589,490	27,420,010		28,344,698
Airport Construction and Development	16,653,130	12,613,270	19,638,792	23,219,873		22,533,741
Municipal Equalization	16,365,375	17,103,655	16,547,038	18,394,596		17,140,273
Programs for the Aged	15,529,378	16,222,439	17,298,040	16,873,962		17,052,900
Environmental Trust Act	7,351,014	13,876,977	11,541,663	13,575,597		15,714,901
Biomedical Research	14,000,000	14,000,000	14,000,000	14,000,000		14,000,000
Civil Defense	8,712,286	9,970,904	17,158,949	11,751,463		12,288,976
Public Health Aid	12,303,663	11,984,457	12,289,394	12,401,339		11,295,563
Drinking Water Loan Program	5,495,843	3,810,667	30,601,867	15,848,361		10,760,586
Division of Employment	6,444,661	6,045,639	9,649,364	7,937,712		10,229,391
Aid to Local Taxing Entities from Highway Tax Fund	8,933,755	8,485,949	10,481,933	8,330,121		8,854,941
Water Conservation and Resource Development	10,434,541	13,077,063	10,873,127	9,557,680		8,372,500
Vocational Rehabilitation	6,453,215	7,873,649	9,075,044	7,446,654		7,465,116
Enhanced Wireless 911 Fund	8,774,103	6,043,914	5,403,255	6,804,614		6,900,348
Law Enforcement & Criminal Justice	4,067,789	3,804,493	4,415,445	5,904,535		6,759,149
School Assistance and Support Aid	788,268	3,543,553	3,335,004	3,047,593		5,898,004
Beal Slough Flood Project	. 00,200	0,0 10,000	0,000,00	334,521		4,097,112
Industry Recruitment	3,414,897	3,752,842	2,720,960	3,088,005		4,053,122
State Fair Support	2,884,067	3,017,235	22,823,737	11,314,556		3,450,499
OASDI Disability Determination	2,754,385	2,872,144	3,185,575	3,339,719		3,268,808
Protection and Safety	162,009.00	176,393.00	102,062.00	1,206,121		2,730,257
•	12,756.46	229,881.96	232,582.00	3,147,747		, ,
Chief Information Officer						2,497,527
Witness Protection Program	2,269,334.00	2,070,982.82	2,344,526.00	2,651,137		2,335,689
Cancer Research Aid	5,282,902	3,845,273	3,323,614	3,038,041		2,270,224
All Other	61,099,041	67,722,120	64,828,974	61,994,552		37,045,453
TOTAL AID PAYMENTS	4,314,492,703	4,508,734,169	4,821,238,955	5,063,702,831	_	4,957,186,277
FUND TYPE CLASSIFICATION:						
GENERAL	\$ 2,097,113,820	\$ 2,124,153,829	\$ 2,111,170,948	\$ 2,096,144,328	\$	2,229,405,890
CASH		422,624,942	429,172,294	466,831,001	Φ	469,016,313
	408,245,000	422,024,942	429,112,294			
CONSTRUCTION	1 500 005 400	4 705 005 004	2 020 405 440	35,293		429,803
FEDERAL	1,588,625,462	1,735,605,321	2,030,485,440	2,317,315,330		2,079,648,206
REVOLVING	11,145,439	11,947,630	13,976,753	14,858,430		20,035,340
TRUST	209,362,982	214,402,447	236,433,520	168,518,449		158,650,725
TOTAL	\$ 4,314,492,703	\$ 4,508,734,169	\$ 4,821,238,955	\$ 5,063,702,831	\$	4,957,186,277

Note (1) Special Education and State Aid to Schools have been consolidated into Education Aid

SCHEDULE OF TOTAL EXPENDITURES BY AGENCY - ALL FUNDS

For the years ended June 30, 2003 through June 30, 2012

2012 Rank AGENCY		2003	2004	2005	2006	2007	2008	2009	2010	2011	2012
Health and Human Services System (1)	\$	2,193,258,737 \$	2,278,499,519 \$	2,402,250,515 \$	2,464,527,781 \$	2,547,412,964 \$	2,619,232,450 \$	2,702,428,939 \$	2,832,664,454 \$	2,805,759,315 \$	2,818,798,433
2 Education, State Department of	•	1,077,680,487	1,082,380,368	1,104,174,152	1,180,702,260	1,241,407,752	1,301,795,403	1,394,723,647	1,505,180,415	1,598,371,654	1,498,404,091
3 Roads, Department of		557,983,005	595,602,829	617,528,066	643,812,397	558,418,758	633,520,869	708,961,210	665,066,124	603,597,635	689,559,380
4 Retirement Systems, Public Employees'		200,148,989	220,880,952	257,161,585	313,584,651	392,798,634	436,957,347	451,618,210	479,011,583	540,259,107	585,219,284
5 Administrative Services, Department of		284,171,890	297,162,339	324,969,160	326,614,897	353,883,150	362,259,362	368,479,236	383,461,063	393,670,282	414,631,273
6 Revenue, Department of (2)		113,773,576	119,614,378	123,029,879	131,347,012	136,546,141	256,283,498	263,724,469	271,785,231	275,832,474	276,008,895
7 Correctional Services, Department of		148,585,150	154,263,965	160,212,736	165,451,485	175,799,139	179,063,647	184,615,768	192,226,950	194,226,367	194,992,452
8 Military, Department of		21,941,724	40,230,433	54,897,200	48,094,446	104,622,175	119,056,326	90,646,422	74,314,357	91,177,144	92,669,348
9 Supreme Court		59,303,379	59,924,057	60,712,640	64,136,615	71,173,748	78,267,334	82,610,215	85,955,051	87,931,360	88,791,145
10 Technical Community Colleges, Nebraska Coordinating Con	nmissior	65,843,721	62,376,556	62,887,646	65,312,215	68,566,476	84,066,476	87,266,476	86,966,256	86,758,025	86,758,025
11 Environmental Quality, Department of	1111133101	76,475,387	68,577,044	78,503,840	93,028,158	85,764,748	67,737,925	67,042,574	113,128,453	103,721,498	84,865,134
12 Game and Parks Commission		67,251,975	61,528,592	63,394,255	67,559,034	69,792,490	70,839,882	77,229,236	81,792,944	83,891,987	83,907,426
13 State Patrol, Nebraska		52,486,238	54,136,885	58,315,022	62,268,393	65,427,883	68,115,347	68,642,507	74,496,414	79,476,364	79,261,112
14 Public Service Commission		62,701,031	73,073,147	77,505,524	89,512,801	89,561,095	71,627,802	61,137,898	64,243,417	66,491,979	59,378,137
15 Economic Development, Department of		39,174,059	37,148,133	34,046,394	36,273,579	35,489,962	38,877,654	44,539,873	44,728,796	61,000,687	48,954,461
16 Labor, Department of		40.690.236	54,128,069	43,459,566	44,170,734	45.004.025	42.527.620	35.808.748	47,423,389	47.212.894	48,286,243
		40,690,236	54,126,069	43,459,566	44,170,734	45,004,025	42,527,620	11,318,443	21,864,556	43,831,477	46,266,243
17 Energy Agency (3)		47.024.520		40.070.000	404 402 802	46.052.202					
18 State Treasurer 19 Aeronautics, Department of		47,031,530	40,107,416	42,376,393 19,006,855	191,403,892	46,853,202	53,234,993 19,587,312	51,873,862 15,513,207	50,308,260	45,021,758	25,084,065 25,030,977
· · ·		20,491,065	18,307,045		20,660,254	21,976,695			22,738,447	26,201,907	
20 Motor Vehicles, Department of		16,780,446	21,094,590	25,452,819	22,167,960	21,236,038	22,485,487	23,361,370	20,398,510	26,185,014	22,011,208
21 Insurance, Department of		14,890,825	20,224,666	22,664,139	20,563,855	22,665,775	16,518,037	23,924,243	19,025,354	15,505,046	20,684,058
22 Criminal Justice, Commission on Law Enforcement and		16,605,435	14,672,454	14,888,477	15,289,469	15,523,436	16,989,075	20,534,053	19,822,413	22,490,290	18,551,507
23 Postsecondary Education, Coordinating Commission for		7,867,633	10,189,971	10,007,949	11,746,953	12,329,787	14,445,597	14,460,809	16,354,359	17,603,609	18,059,163
24 Natural Resources, Department of		20,325,179	15,158,967	19,290,548	17,801,168	26,837,194	18,960,818	24,300,146	20,983,929	19,133,340	17,975,622
25 Legislative Council		15,043,098	13,811,078	14,467,428	15,158,180	16,668,318	16,604,769	18,246,128	18,146,496	17,527,638	17,174,617
26 Agriculture, Department of		14,401,642	13,386,372	13,953,346	14,346,118	19,256,395	17,077,584	17,549,393	16,740,149	15,674,306	16,426,548
27 Educational Lands and Funds, Board of		7,912,758	8,824,314	9,016,776	9,091,136	9,543,040	9,871,497	10,841,941	11,184,066	11,882,080	12,375,801
28 Educational Telecommunications Commission, Nebraska		31,994,914	27,239,875	22,857,610	20,264,021	18,858,858	18,502,006	20,889,618	16,905,315	10,524,888	11,369,292
29 Attorney General		5,278,815	6,251,687	8,547,937	9,472,381	11,315,008	11,378,987	9,673,611	9,595,872	9,591,984	9,881,249
30 Workers' Compensation Court, Nebraska		5,083,718	5,267,573	5,252,457	5,255,101	5,348,830	5,546,378	5,855,376	5,947,545	6,937,391	6,731,375
31 Secretary of State		4,598,500	4,772,933	6,223,387	10,501,728	5,957,988	6,850,050	7,571,337	6,570,663	6,436,570	6,720,826
32 Library Commission, Nebraska		4,705,067	4,329,644	4,791,191	5,052,723	5,287,354	5,722,469	5,496,848	5,373,471	5,793,461	6,510,043
33 Banking and Finance, Department of		4,133,460	4,271,124	4,680,244	4,841,624	5,279,549	5,907,665	5,904,119	6,023,326	6,053,429	6,008,983
34 Historical Society, Nebraska State		5,703,401	5,108,073	5,378,068	5,587,785	5,932,677	6,188,885	7,149,812	9,797,192	7,465,828	5,830,116
35 Fire Marshal, State		3,861,451	4,232,827	4,838,965	4,582,624	4,812,229	4,875,273	5,481,126	5,697,983	5,762,201	5,522,025
36 Blind and Visually Impaired, Commission for		3,809,587	3,830,156	4,119,261	3,687,998	3,954,513	4,310,348	4,745,132	4,778,073	4,827,513	4,549,427
37 Brand Committee, Nebraska		3,533,610	3,423,748	3,392,893	3,551,943	3,889,856	3,851,158	4,066,287	3,987,303	4,032,677	4,020,691
38 Corn Development, Utilization and Marketing Board, Nebras	ka	2,718,077	2,574,534	2,795,857	2,937,145	2,861,551	3,046,495	3,829,642	3,568,650	3,674,857	3,736,332
39 Public Advocacy, Commission on		2,270,356	2,647,107	2,565,565	2,788,795	3,067,688	3,337,213	3,473,096	3,735,769	3,608,044	3,535,313
40 Agriculture, State Board of		457,384	-	155,601	2,012,201	2,886,515	2,884,067	3,017,235	22,823,737	11,314,556	3,450,499
41 Auditor of Public Accounts		2,660,579	2,435,226	2,577,307	2,980,051	3,190,731	3,324,398	3,577,223	3,438,717	3,312,498	3,436,868
42 Arts Council, Nebraska		1,846,160	2,682,999	2,114,395	2,488,409	2,774,525	2,423,827	2,270,992	2,754,577	3,584,462	2,491,456
43 Investment Council, Nebraska		886,436	1,098,441	1,092,696	1,133,700	1,187,080	1,586,084	1,796,674	2,035,526	2,267,618	2,348,663
44 Veterans' Affairs, Department of		1,799,595	1,619,707	1,539,575	1,602,853	1,675,704	1,534,671	2,407,382	4,605,131	3,123,441	2,205,037
45 Foster Care Review Board, State		1,799,790	1,775,300	1,483,992	1,565,619	1,648,527	1,651,871	1,536,301	1,687,785	1,606,282	1,734,515
46 Equal Opportunity Commission		1,984,429	2,139,800	1,953,423	1,972,369	2,082,046	1,956,359	2,026,528	1,928,886	1,785,709	1,713,924
47 Governor (3)		12,156,678	10,364,960	10,597,801	11,507,763	13,174,579	11,542,844	1,649,102	1,746,798	1,640,936	1,684,164
48 Electrical Board, Nebraska		1,218,256	1,200,024	1,229,525	1,213,637	1,290,672	1,426,368	1,450,503	1,496,681	1,489,115	1,434,732
49 Dairy Industry Development Board		1,154,076	1,075,540	1,040,061	1,076,039	1,105,600	1,036,396	1,147,833	1,180,184	1,163,030	1,258,571
50 Real Estate Commission, State		861,085	864,361	909,755	930,654	999,385	993,217	1,015,123	1,073,676	1,146,613	1,056,789
51 Wheat Development, Utilization and Marketing Board, Nebra	aska	670,714	748,428	859,120	963,715	995,615	953,089	1,121,631	1,170,965	1,143,454	1,007,505
52 Liquor Control Commission, Nebraska		769,215	776,772	873,675	804,249	944,332	863,593	934,277	969,042	916,944	907,294
53 Deaf/Hard of Hearing, Commission for the		691,328	616,314	698,989	754,087	785,782	901,147	801,724	827,475	786,479	836,461

SCHEDULE OF TOTAL EXPENDITURES BY AGENCY - ALL FUNDS

For the years ended June 30, 2003 through June 30, 2012

2012 Rank											
	AGENCY	2003	2004	2005	2006	2007	2008	2009	2010	2011	2012
54 Pardons, B		625,344		619,860	677,840	690,852	695,453	725,379	756,922	766,326	773,716
	zation and Review Commission	756,635		686,096	694,953	784,046	757,530	806,772	886,662	854,519	767,685
56 Racing Cor	mmission, State	793,266	814,012	806,521	801,336	842,536	906,223	821,668	843,861	825,024	726,831
57 Motor Vehic	icle Industry Licensing Board, Nebraska	501,258	548,633	570,474	590,521	608,561	621,698	618,841	649,983	637,692	689,311
58 Oil and Gas	s Conservation Commission, Nebraska	551,654	510,022	562,202	596,450	602,826	602,494	647,320	665,224	630,452	675,384
59 Engineers	and Architects, Board of Examiners for Professional	457,216	454,866	566,092	653,637	608,407	680,985	639,326	645,911	585,617	578,488
60 Accountabi	ility and Disclosure Commission, Nebraska	406,888	3 480,181	443,211	564,987	614,773	513,400	591,811	535,907	533,161	529,556
61 Power Rev	riew Board, Nebraska	243,753	3 234,158	251,892	233,499	264,796	291,002	285,074	305,901	346,938	466,264
62 Ethanol Bo	pard, Nebraska	464,490	571,567	576,959	465,050	580,818	482,860	435,835	537,344	547,142	465,213
63 Public Acco	ountancy, Nebraska State Board of	399,149	332,925	319,695	346,830	390,671	380,849	404,309	439,245	381,320	366,664
64 Dry Bean C	Commission	318,21	1 280,456	265,529	256,976	233,193	300,786	275,913	283,794	346,848	309,427
65 Industrial R	Relations, Commission of	208,068	3 209,941	212,363	238,759	242,901	241,511	314,358	265,865	276,478	287,662
66 Real Estate	e Appraiser Board	153,332	2 166,249	198,480	212,327	249,452	294,521	261,052	283,872	180,567	281,476
67 Indian Affai	irs, Commission on	181,177	7 163,716	175,494	183,467	191,420	190,304	189,018	200,274	211,014	201,525
68 Mexican-Ar	mericans, Commission on	143,836	191,698	204,476	173,017	190,535	212,991	202,506	171,237	198,121	192,100
69 Grain Sorgl	hum Development, Utilization and Marketing Board	212,81	1 182,737	149,102	133,764	137,043	128,215	140,540	126,096	134,083	144,883
70 Lieutenant	Governor	99,109	105,725	113,252	120,141	134,629	145,154	145,191	135,499	138,581	130,421
71 Barber Exa	aminers, Board of	102,526	106,027	108,738	112,187	114,816	113,547	130,534	125,870	129,562	123,911
72 Abstracters	s, Board of Examiners	27,245	32,077	33,786	31,544	40,165	39,001	40,495	41,538	46,991	46,288
73 Geologists,	, Board of	17,854	15,786	17,005	22,763	28,148	32,045	29,063	24,801	29,684	31,119
74 Landscape	Architects, State Board of	8,37	1 8,152	8,933	10,482	12,435	18,555	17,379	18,625	19,825	21,359
75 Land Surve	eyors, State Board of Examiners for	22,684	4 21,019	24,758	20,598	24,417	23,037	19,175	18,557	17,202	17,369
- Status of W	Vomen, Nebraska Commission on the	184,10	92,313	72,808	120,677	147,799	12,476	1,593	-	-	-
- Rural Deve	elopment Commission	242,112	2 17,148	48,625	19,926	7,360	-	-	-	-	-
- Railway Co	ouncil, Nebraska	1,843	3 2,145	410	-	-	-	-	-	-	-
Sub-Total:		\$ 5,356,588,809	9 \$ 5,543,523,098 \$	5,823,779,021 \$	6,251,436,388 \$	6,373,608,813 \$	6,756,283,606 \$	7,038,030,707 \$	7,377,694,766 \$	7,498,262,364 \$	7,498,906,587
State Colle	eges	89,439,574	4 85,543,353	93,797,330	94,004,868	102,779,150	121,260,614	117,515,060	133,870,449	135,302,483	138,563,858
University of	of Nebraska	1,361,346,088	1,475,095,033	1,578,137,761	1,630,084,994	1,687,628,266	1,834,450,448	1,981,371,909	2,078,742,458	2,168,454,330	2,239,698,619
Total:		\$ 6,807,374,47	1 \$ 7,104,161,484 \$	7,495,714,112 \$	7,975,526,250 \$	8,164,016,229 \$	8,711,994,668 \$	9,136,917,676 \$	9,590,307,673 \$	9,802,019,177 \$	9,877,169,064
% Change	from Previous Year	3%	4%	6%	6%	2%	7%	5%	5%	2%	1%

⁽¹⁾ Includes the activity of Health and Human Service Agencies of Finance and Support, Health and Human Services, and Regulation and Licensure were combined to form the Department of Health and Human Services on July 1, 2007.

⁽²⁾ Includes the Department of Property Tax Assessment which was combined with the Department of Revenue on July 1, 2007.

⁽³⁾ Energy Agency was separated from the Governor on July 1, 2008.

SCHEDULE OF TOTAL PERSONAL SERVICE EXPENDITURES BY AGENCY - ALL FUNDS

For the years ended June 30, 2003 through June 30, 2012

2012 Rank	AGENCY	2003	2004	2005	2006	2007	2008	2009	2010	2011	2012
1	Health and Human Services System - Health and Human Services (1)	\$ 240,489,006 \$	257,079,193 \$	265,069,784 \$	276,529,878 \$	288,285,882 \$	287,055,222 \$	291,240,395 \$	313,426,654 \$	299,985,730 \$	294,459,417
2	Roads, Department of	107,598,677	109,825,437	111,070,305	114,931,629	119,519,208	123,903,871	131,893,978	142,014,723	135,278,924	133,537,599
3	Correctional Services, Department of	88,148,142	92,905,026	96,144,514	99,606,423	105,518,713	110,758,540	116,062,038	124,055,199	121,829,156	121,522,086
4	Supreme Court	52,846,066	53,491,236	54,441,653	57,220,589	61,061,996	65,229,476	67,629,317	69,715,631	69,592,633	69,516,086
5	State Patrol, Nebraska	38,069,716	40,005,708	41,695,346	44,384,438	47,615,543	50,115,447	51,269,818	53,362,690	54,501,038	55,141,304
6	Administrative Services, Department of	40,473,526	34,526,904	35,071,921	36,753,396	38,434,983	36,281,535	37,623,720	41,223,606	39,970,655	40,488,747
7	Game and Parks Commission	28,548,757	29,122,941	29,770,219	30,536,703	31,848,626	33,140,552	33,577,017	36,967,152	34,920,921	34,007,819
8	Education, State Department of	25,111,618	25,637,249	26,701,466	28,344,826	29,695,708	30,672,415	32,181,755	33,799,205	33,625,547	32,990,806
9	Revenue, Department of (2)	22,580,328	22,976,712	23,389,195	24,717,961	26,332,038	26,881,552	27,180,428	28,980,452	26,934,281	26,137,666
10	Labor, Department of	20,778,155	20,932,367	21,374,499	21,727,052	23,424,747	24,157,380	22,760,279	26,959,598	25,759,869	22,226,928
11	Legislative Council	12,373,870	11,811,843	12,109,698	12,793,216	13,674,375	14,254,172	15,059,927	15,967,337	15,254,859	14,898,288
12	Environmental Quality, Department of	11,023,572	11,532,887	11,899,632	12,660,719	12,936,385	13,385,107	13,058,195	14,887,387	14,347,390	14,238,966
13	Motor Vehicles, Department of	7,606,783	7,771,221	7,939,316	8,385,427	8,705,754	9,006,599	8,978,934	10,016,020	9,820,499	9,674,977
14	Agriculture, Department of	7,885,074	7,873,450	8,036,467	8,445,935	8,826,866	9,015,666	9,314,383	10,176,204	9,647,849	9,549,731
15	Military, Department of	5,905,513	6,737,798	6,840,626	7,299,002	7,932,393	7,813,592	8,230,245	9,203,818	8,940,415	9,543,392
16	Attorney General	4,029,048	4,579,828	5,628,129	5,835,160	6,260,070	6,436,382	7,070,881	7,175,747	6,948,338	7,249,408
17	Insurance, Department of	4,687,536	5,020,846	5,393,024	5,925,327	6,158,324	6,458,913	7,000,428	7,769,928	7,530,084	7,193,248
18	Natural Resources, Department of	4,715,894	5,022,615	5,430,824	5,641,863	5,816,586	6,111,459	6,291,789	6,878,070	6,909,662	6,958,538
19	Economic Development, Department of	3,864,866	4,042,623	4,243,889	4,377,210	4,591,007	4,736,769	4,587,032	5,163,450	4,832,104	4,698,499
20	Banking and Finance, Department of	3,372,401	3,505,629	3,695,062	3,906,530	4,095,616	4,276,805	4,622,330	4,989,480	4,862,316	4,668,295
21	Educational Telecommunications Commission, Nebraska	4,199,559	4,070,741	4,048,438	4,124,785	4,290,474	4,386,938	4,696,527	4,980,943	4,281,721	4,350,209
22	Fire Marshal, State	3,009,728	3,080,358	3,401,866	3,391,547	3,610,523	3,746,984	4,066,997	4,426,694	4,361,034	4,271,798
23	Historical Society, Nebraska State	3,880,802	3,715,404	3,726,895	3,920,622	4,079,892	3,963,439	4,222,831	4,400,949	4,224,970	3,964,197
24	Workers' Compensation Court, Nebraska	2,835,819	2,833,540	2,912,180	3,084,730	3,236,421	3,458,918	3,639,365	3,802,174	3,887,630	3,845,895
25	Brand Committee, Nebraska	2,936,027	2,893,667	2,838,050	2,974,805	3,219,751	3,186,498	3,308,951	3,343,993	3,298,846	3,362,214
26	Public Service Commission	2,553,062	2,644,643	2,807,835	3,130,333	3,246,893	3,432,304	3,489,915	3,419,288	3,365,349	3,305,618
27	Auditor of Public Accounts	1,667,014	1,617,794	1,778,337	2,450,428	2,487,054	2,873,555	3,280,153	3,242,536	3,088,566	3,205,533
28	Blind and Visually Impaired, Commission for	2,198,664	2,345,956	2,450,292	2,345,830	2,440,511	2,496,696	2,693,558	2,881,021	2,786,998	2,682,957
29	Retirement Systems, Public Employees'	1,971,326	1,987,165	2,059,194	2,124,050	2,199,041	2,247,616	2,363,443	2,646,130	2,547,342	2,640,741
30	Criminal Justice, Commission on Law Enforcement and	1,806,769	1,976,361	2,052,531	2,186,566	2,346,635	2,361,855	2,459,918	2,809,169	2,646,592	2,578,441
31	Library Commission, Nebraska	1,932,046	1,903,125	1,962,567	2,140,215	2,223,920	2,336,863	2,293,641	2,618,009	2,633,167	2,548,051
32	State Treasurer	1,776,640	1,787,777	2,301,566	2,622,065	2,879,735	2,946,524	2,974,952	2,830,127	2,592,931	2,531,125
33	Secretary of State	1,767,640	1,936,936	1,918,331	1,939,904	2,073,733	2,102,451	2,191,670	2,221,962	2,169,518	2,216,047
34	Educational Lands and Funds, Board of	1,788,357	1,804,750	1,841,677	1,781,610	1,891,989	1,999,867	2,135,613	2,128,816	2,163,880	2,184,909
35	Energy Agency (3)	1,760,337	1,004,730	1,041,077	1,761,010	1,091,909	1,999,007	1,147,939	1,444,328	1,651,405	1,642,388
36	Aeronautics, Department of	1,352,899	1,287,348	1,362,646	1,453,508	1,501,004	1,549,731	1,608,095	1,838,283	1,675,147	1,630,796
37	Governor (3)	2,259,158	2,212,793	2,234,448	2,340,165	2,435,707	2,431,518	1,409,897	1,470,743	1,433,400	1,469,601
38	Equal Opportunity Commission	1,540,540	1,540,503	1,566,479	1,588,616	1,708,816	1,586,563	1,660,854	1,668,170	1,507,070	1,447,924
39	Foster Care Review Board, State	1,409,292	1,408,256	1,213,463	1,252,276	1,357,776	1,350,931	1,256,670		1,348,344	1,443,625
40	Electrical Board, Nebraska	920,349	946,331	963,010	929,082	989,221	1,092,560	1,256,670	1,384,438	1,346,344	
41	Postsecondary Education, Coordinating Commission for	920,349 845,640	946,331	947,922	929,082	1,130,675	1,144,951	1,124,420	1,184,363 1,097,382	1,115,268	1,148,439 1,029,539
	· · · · · · · · · · · · · · · · · · ·										
42	Veterans' Affairs, Department of	499,470	553,992	595,142	611,009	624,806	604,963	693,388	814,854	863,494	962,028
43	Investment Council, Nebraska	431,741	482,817	493,728	530,804	577,020	588,318	544,640	650,710	822,507	912,225
44	Public Advocacy, Commission on	664,085	688,192	698,656	742,098	774,469	813,012	842,072	875,688	875,714	858,359
45	Pardons, Board of	587,808	599,292	582,220	626,290	640,098	649,534	684,216	708,674	708,974	724,278
46	Liquor Control Commission, Nebraska	572,388	591,730	570,446	604,092	652,315	647,544	674,906	733,767	682,386	689,964
47	Real Estate Commission, State	512,799	529,042	542,362	558,584	580,610	607,348	627,370	687,281	683,574	688,734
48	Tax Equalization and Review Commission	542,768	575,788	599,641	613,401	668,327	659,010	686,381	743,442	745,123	646,632
49	Arts Council, Nebraska	419,367	451,681	432,144	492,417	526,342	523,932	556,174	607,046	604,672	597,967
50	Deaf/Hard of Hearing, Commission for the	512,299	482,080	506,483	539,841	594,241	654,956	600,229	674,063	553,982	571,379

SCHEDULE OF TOTAL PERSONAL SERVICE EXPENDITURES BY AGENCY - ALL FUNDS

For the years ended June 30, 2003 through June 30, 2012

2012 Rank	AGENOV	2002	2024	2005	2005	0007	2000	2000	2042	2044	2040
Rank		2003	2004	2005	2006	2007	2008	2009	2010	2011	2012
51	Motor Vehicle Industry Licensing Board, Nebraska	397,392	419,148	449,252	472,916	492,073	508,280	498,001	536,758	515,345	570,749
52	Oil and Gas Conservation Commission, Nebraska	400,063	411,417	415,491	434,957	454,964	475,026	481,485	545,826	528,846	539,692
53	Corn Development, Utilization and Marketing Board, Nebraska	276,832	310,349	339,597	363,467	375,083	386,990	425,141	503,101	467,265	492,594
54	Accountability and Disclosure Commission, Nebraska	345,785	353,840	379,273	392,231	413,084	460,977	472,852	500,406	497,579	478,411
55	Racing Commission, State	446,779	442,944	490,553	453,318	459,819	510,018	434,601	511,546	494,199	428,537
56	Engineers and Architects, Board of Examiners for Professional	217,712	226,240	259,892	376,602	333,371	341,789	393,932	420,869	357,088	366,216
57	Ethanol Board, Nebraska	270,027	270,695	272,728	286,133	301,759	310,372	320,763	345,990	334,724	335,997
58	Power Review Board, Nebraska	167,523	172,149	178,209	173,767	194,366	202,959	216,606	241,220	238,082	250,389
59	Industrial Relations, Commission of	166,647	171,579	176,456	187,819	195,439	199,763	252,511	222,172	230,324	237,508
60	Public Accountancy, Nebraska State Board of	165,662	185,688	190,794	204,584	212,715	219,677	220,593	238,321	233,463	233,009
61	Real Estate Appraiser Board	99,545	103,340	117,710	100,237	119,571	124,841	125,911	131,206	131,570	167,735
62	Mexican-Americans, Commission on	104,018	116,551	124,049	116,622	126,778	160,046	169,223	122,881	163,881	151,477
63	Indian Affairs, Commission on	143,268	127,572	128,513	154,345	141,454	159,460	155,979	180,194	177,325	141,266
64	Wheat Development, Utilization and Marketing Board, Nebraska	167,489	170,760	114,716	119,252	130,617	146,326	125,190	167,529	146,310	141,105
65	Lieutenant Governor	86,730	96,450	98,446	99,370	110,841	125,306	125,686	120,026	120,628	115,470
66	Barber Examiners, Board of	88,621	89,236	93,792	98,370	96,831	96,988	113,004	110,440	107,537	106,566
67	Grain Sorghum Development, Utilization and Marketing Board	86,104	83,867	54,035	56,278	58,711	60,212	62,807	64,823	62,884	61,855
68	Dry Bean Commission	-	-	28,499	31,552	33,027	34,460	36,449	40,256	40,400	38,871
69	Abstracters, Board of Examiners	17,285	17,664	17,921	19,406	19,687	20,585	20,976	24,017	24,617	24,637
-	Status of Women, Nebraska Commission on the	125,398	70,170	53,508	65,313	50,263	-	4	-	-	-
-	Rural Development Commission	173,155	22	3,810	590	-	-	-	-	-	-
-	Railway Council, Nebraska		129				-	-		-	
-	Agriculture, State Board of	-	-				-	-		-	
-	Geologists, Board of	-	-				-	-		-	
-	Dairy Industry Development Board	-	-	_	_	-	_	_	-	_	-
-	Land Surveyors, State Board of Examiners for	-	-	_	_	-	_	_	-	_	-
-	Landscape Architects, State Board of	-	-	_	_	-	_	_	-	_	-
-	Technical Community Colleges, Nebraska Coordinating Commission for	-	-	-	-	-	-	-	-	-	-
	Sub-Total:	\$ 781,448,639 \$	806,098,082 \$	829,341,362 \$	866,319,049 \$	910,040,735 \$	930,680,908 \$	959,378,989 \$	1,030,094,975 \$	996,843,565 \$	983,735,497
	State Colleges	44,248,576	43,397,836	45,080,031	48,446,188	51,789,369	54,868,190	57,453,915	57,754,379	60,887,191	59,411,363
	University of Nebraska	723,177,202	726,861,174	761,620,624	808,969,538	847,588,333	899,997,633	945,151,040	985,772,666	1,019,782,947	1,053,902,154
	Total:	\$ 1,548,874,417 \$	1,576,357,092 \$	1,636,042,017 \$	1,723,734,775 \$	1,809,418,437 \$	1,885,546,731 \$	1,961,983,944 \$	2,073,622,020 \$	2,077,513,703 \$	2,097,049,014
	% Change from Previous Year	6%	2%	4%	5%	5%	4%	4%	6%	0%	1%

SCHEDULE OF TOTAL OPERATING EXPENDITURES BY AGENCY - ALL FUNDS

For the years ended June 30, 2003 through June 30, 2012

2012 Rank		2003	2004	2005	2006	2007	2008	2009	2010	2011	2012
1	Retirement Systems, Public Employees'	\$ 181,183,902 \$	200,662,762 \$	235,365,304 \$	291,094,337 \$	355,763,802 \$	410,975,985 \$	423,927,272 \$	448,685,760 \$	508,983,554 \$	554,208,75
2	Administrative Services, Department of	229,388,262	248,911,568	273,556,749	273,956,774	300,803,412	306,292,032	309,560,739	312,923,969	326,096,646	343,805,726
3	Health and Human Services System - Health and Human Services (1)	173,006,586	185,528,452	228,426,510	221,732,853	213,918,458	218,470,224	215,825,420	231,386,420	214,001,587	197,077,71
4	Roads, Department of	84,674,787	89,788,455	87,705,995	89,952,877	90,846,383	108,472,451	124,018,919	109,119,614	98,062,499	114,585,20
5	Correctional Services, Department of	49,131,978	50,335,730	54,559,930	58,456,207	60,964,377	61,808,114	62,554,366	61,797,905	66,034,380	70,659,58
6	Revenue, Department of (2)	31,400,700	36,591,449	33,916,366	37,246,460	37,446,686	44,083,081	43,252,324	44,098,133	45,028,431	49,893,67
7	Military, Department of	5,091,643	5,814,518	10,466,253	13,712,848	9,589,117	13,686,948	13,369,640	27,982,041	28,782,119	32,094,95
8	Game and Parks Commission	14,313,496	15,511,791	17,324,313	19,058,671	21,939,776	23,752,791	21,363,487	22,996,225	26,067,178	24,393,66
9	Education, State Department of	14,411,590	15,689,854	18,707,520	16,986,260	18,311,808	20,945,634	21,526,624	22,773,302	23,322,886	23,602,96
10	Supreme Court	5,046,649	5,149,194	5,003,914	5,297,639	7,979,513	10,584,343	12,679,775	14,155,107	16,542,212	17,094,46
11	Environmental Quality, Department of	22,622,980	16,372,075	17,405,246	16,946,059	17,530,467	15,850,713	15,902,838	20,003,650	18,298,319	16,628,78
12	State Patrol, Nebraska	8,873,419	8,745,621	11,205,622	10,447,103	11,367,765	12,288,602	11,710,098	14,139,805	17,163,403	15,280,73
13	Labor, Department of	8,303,081	22,431,056	10,148,412	13,003,136	12,655,339	10,190,502	6,322,610	8,714,782	12,527,652	15,029,30
14	Insurance, Department of	9,890,094	14,861,393	16,920,106	14,316,057	16,162,304	9,772,819	16,551,614	10,983,586	7,667,790	13,158,36
15	Motor Vehicles, Department of	6,351,215	10,069,935	13,783,810	10,232,428	8,113,492	8,867,300	8,804,378	9,695,240	15,503,370	11,947,69
16	Educational Lands and Funds, Board of	5,757,880	6,423,408	6,792,103	7,222,069	7,612,752	7,738,834	8,533,827	8,955,212	9,624,527	10,128,77
17	State Treasurer	9,150,692	8,200,147	9,243,024	158,715,824	11,773,861	16,307,452	13,682,897	10,767,022	10,842,713	9,247,67
18	Agriculture, Department of	4,899,591	4,159,299	4,335,108	4,437,395	5,499,518	4,678,219	4,484,373	4,340,660	4,739,300	5,418,096
19	Educational Telecommunications Commission, Nebraska	20,825,380	20,511,977	17,288,963	14,863,951	13,405,378	12,766,073	12,889,959	9,711,767	4,999,734	5,148,89
20	Economic Development, Department of	4,336,523	3,601,081	3,389,938	4,078,253	3,799,767	4,526,690	5,103,232	5,315,314	4,970,143	4,836,01
21	Criminal Justice, Commission on Law Enforcement and	2,413,314	2,006,167	1,982,751	3,524,004	4,063,398	6,058,264	9,833,636	7,755,381	8,813,822	4,399,66
22	Secretary of State	2,736,414	2,626,920	3,770,963	4,512,168	3,803,667	4,549,582	5,285,802	4,269,862	4,191,479	4,352,78
23	Corn Development, Utilization and Marketing Board, Nebraska	2,730,414	2,026,920		2,346,664		2,468,696			3,054,329	3,060,16
		2,211,191	2,112,102	2,298,734	2,340,004	2,295,886	2,400,090	3,204,398	2,938,178		
24 25	Energy Agency (3)	4 400 440	- 4 740 474	- 0.040.000	- 0.000.047	4 740 700	- 0.444.500	236,096	433,349	1,085,521	2,737,47
	Public Service Commission	1,499,449	1,740,471	2,616,389	3,289,317	1,716,782	2,114,500	2,038,305	5,475,656	2,265,505	2,603,68
26	Natural Resources, Department of	7,006,281	2,164,757	2,517,100	3,499,723	2,633,859	1,940,537	4,457,255	2,841,978	2,308,723	2,234,55
27	Attorney General	1,118,977	1,458,429	2,638,405	3,349,382	4,723,295	4,613,793	2,256,769	2,105,240	2,246,452	2,225,97
28	Workers' Compensation Court, Nebraska	730,266	692,934	818,253	707,905	643,511	717,685	926,870	908,308	1,896,883	1,636,50
29	Historical Society, Nebraska State	1,593,074	1,215,594	1,421,541	1,493,649	1,520,676	1,750,478	1,819,191	1,897,121	2,206,356	1,629,29
30	Investment Council, Nebraska	420,904	597,363	581,303	592,421	587,161	967,295	1,227,338	1,372,087	1,408,075	1,414,49
31	Legislative Council	1,690,129	1,462,301	1,526,127	1,455,989	1,990,966	1,560,434	2,048,880	1,459,328	1,512,218	1,282,59
32	Dairy Industry Development Board	1,153,255	1,072,728	1,037,606	1,073,582	1,102,926	1,034,901	1,146,917	1,178,658	1,161,236	1,258,17
33	Banking and Finance, Department of	538,560	573,231	754,660	653,019	881,532	1,324,546	900,024	802,978	947,795	943,20
34	Library Commission, Nebraska	658,552	639,237	690,225	653,467	713,009	709,782	676,349	672,462	666,037	900,94
35	Blind and Visually Impaired, Commission for	567,423	593,666	545,559	543,886	630,100	814,445	839,990	741,984	841,172	842,64
36	Wheat Development, Utilization and Marketing Board, Nebraska	462,558	533,115	699,836	771,925	796,877	753,030	933,143	940,573	927,079	792,86
37	Aeronautics, Department of	857,295	905,483	904,259	946,635	2,185,537	1,189,573	1,136,323	1,115,466	1,198,272	757,55
38	Fire Marshal, State	388,018	476,057	492,282	530,738	541,546	462,974	583,842	560,825	576,377	532,16
39	Real Estate Commission, State	302,660	286,420	310,089	320,110	359,514	316,917	313,240	325,375	406,370	313,68
40	Dry Bean Commission	296,758	262,001	223,315	208,555	186,768	246,315	224,389	222,745	275,675	248,78
41	Equal Opportunity Commission	379,173	519,538	327,437	338,101	313,936	310,652	302,760	238,034	233,070	239,05
42	Foster Care Review Board, State	339,165	294,684	224,094	261,317	213,166	246,556	228,651	208,545	215,578	231,49
43	Deaf/Hard of Hearing, Commission for the	140,076	113,318	167,255	187,413	161,306	210,067	181,744	137,011	209,467	229,42
44	Postsecondary Education, Coordinating Commission for	121,577	190,615	244,909	257,269	312,073	355,511	284,055	203,825	220,843	228,83
45	Power Review Board, Nebraska	61,552	53,928	60,964	51,477	58,117	75,445	56,788	49,829	95,875	206,39
46	Liquor Control Commission, Nebraska	177,084	170,667	234,426	177,418	246,878	199,985	234,909	218,244	221,731	194,88
47	Engineers and Architects, Board of Examiners for Professional	203,401	200,561	277,215	242,581	235,888	307,983	215,908	202,396	199,514	186,80
48	Public Advocacy, Commission on	157,054	150,000	127,711	155,943	122,769	99,689	147,410	155,033	149,464	167,87
49	Auditor of Public Accounts	946,129	752,626	728,208	457,809	631,682	384,881	212,800	154,534	171,114	160,74
50	Governor (3)	340,290	357,468	413,242	395,346	393,272	442,475	207,357	206,924	152,010	159,28
51	Veterans' Affairs, Department of	67,891	88,681	87,147	86,637	189,527	144,098	241,736	292,656	283,967	154,00

SCHEDULE OF TOTAL OPERATING EXPENDITURES BY AGENCY - ALL FUNDS

For the years ended June 30, 2003 through June 30, 2012

2012											
Rank	AGENCY	2003	2004	2005	2006	2007	2008	2009	2010	2011	2012
52	Electrical Board, Nebraska	156,390	146,941	139,529	130,144	153,395	142,532	135,183	144,358	171,875	143,806
53	Brand Committee, Nebraska	171,778	147,099	149,891	156,019	208,419	164,688	173,085	126,561	197,517	138,044
54	Arts Council, Nebraska	246,680	193,574	150,890	186,011	159,599	150,295	166,357	154,444	174,001	126,487
55	Public Accountancy, Nebraska State Board of	211,111	131,770	109,145	107,133	160,015	133,164	153,690	184,788	127,585	116,690
56	Racing Commission, State	93,738	113,847	79,449	134,156	149,579	173,746	177,368	131,528	143,765	107,747
57	Tax Equalization and Review Commission	150,037	93,248	67,181	65,941	91,565	84,401	101,439	123,490	98,275	106,198
58	Ethanol Board, Nebraska	159,225	268,034	276,732	148,960	246,636	142,291	84,379	165,184	193,657	101,494
59	Real Estate Appraiser Board	38,879	45,698	59,648	95,238	115,293	153,557	125,576	137,328	38,116	99,620
60	Oil and Gas Conservation Commission, Nebraska	105,329	82,551	97,054	121,458	135,312	106,532	102,304	90,998	83,799	94,117
61	Motor Vehicle Industry Licensing Board, Nebraska	57,621	80,834	61,372	62,753	69,555	67,098	69,255	73,865	75,718	71,978
62	Grain Sorghum Development, Utilization and Marketing Board	108,730	85,114	79,064	65,592	65,709	54,534	59,972	44,547	57,849	64,719
63	Indian Affairs, Commission on	16,807	16,287	33,159	17,708	27,868	19,493	21,631	14,301	18,089	53,021
64	Industrial Relations, Commission of	30,024	32,360	28,995	36,214	39,597	32,558	49,780	35,016	40,942	46,249
65	Pardons, Board of	27,515	35,628	31,116	39,690	40,018	36,327	31,255	42,585	53,415	43,898
66	Accountability and Disclosure Commission, Nebraska	49,670	74,456	55,901	44,724	39,839	44,402	43,270	31,315	31,051	43,598
67	Geologists, Board of	16,987	12,988	15,803	20,167	26,086	29,612	26,154	23,089	28,188	27,484
68	Mexican-Americans, Commission on	26,499	55,279	43,738	38,567	47,192	38,076	21,865	34,323	25,813	27,275
69	Landscape Architects, State Board of	8,371	8,152	8,356	10,023	12,423	17,298	16,355	17,377	19,811	21,359
70	Land Surveyors, State Board of Examiners for	16,748	16,452	19,412	17,133	17,291	19,192	16,030	15,138	15,033	14,376
71	Abstracters, Board of Examiners	6,479	8,795	12,045	9,144	12,959	11,371	14,832	10,144	13,889	14,123
72	Barber Examiners, Board of	9,259	13,032	10,671	7,036	13,639	11,821	13,202	11,558	16,151	12,163
73	Lieutenant Governor	7,457	6,358	6,000	4,961	7,543	5,808	6,475	5,548	6,332	5,136
	Status of Women, Nebraska Commission on the	52,469	21,777	19,075	45,510	89,815	3,822	1,413	-	-	-
	Rural Development Commission	60,146	7,950	25,738	11,496	7,360	-	-	-	-	-
	Railway Council, Nebraska	216	414	410	-	-	-	-	-	-	-
	Technical Community Colleges, Nebraska Coordinating Commission for	1,440,231	-	-	-	-	-	-	-	-	-
	Agriculture, State Board of	13,224	-	-	-	-	-	-	-	-	-
	Sub-Total:	\$ 921,587,138	\$ 995,369,545	\$ 1,105,847,565	\$ 1,316,417,429	\$ 1,261,676,306	\$ 1,360,072,514	\$ 1,396,078,137	\$ 1,440,247,584	\$ 1,501,031,323	\$ 1,572,046,631
	State Colleges	20,859,599	18,032,012	19,697,207	20,077,795	24,009,466	37,253,351	25,229,424	19,203,194	21,555,131	24,608,477
	University of Nebraska	360,091,143	387,332,329	437,609,942	448,741,344	475,296,521	497,640,380	528,830,969	532,047,165	585,735,522	604,266,602
	Total:	\$ 1,302,537,880	\$ 1,400,733,886	\$ 1,563,154,714	\$ 1,785,236,568	\$ 1,760,982,293	\$ 1,894,966,245	\$ 1,950,138,530	\$ 1,991,497,943	\$ 2,108,321,976	\$ 2,200,921,710
	% Change from Previous Year	7%	8%	12%	14%	-1%	8%	3%	2%	6%	4%

⁽¹⁾ Includes the activity of Health and Human Service Agencies of Finance and Support, Health and Human Services, and Regulation and Licensure were combined to form the Department of Health and Human Services on July 1, 2007.

⁽²⁾ Includes the Department of Property Tax Assessment which was combined with the Department of Revenue on July 1, 2007.

⁽³⁾ Energy Agency was separated from the Governor on July 1, 2008.

SCHEDULE OF TOTAL TRAVEL EXPENDITURES BY AGENCY - ALL FUNDS

For the years ended June 30, 2003 through June 30, 2012

2012 Rank	AGENCY	2003	2004	2005	2006	2007	2008	2009	2010	2011	2012
1	Health and Human Services System - Health and Human Services (1)	\$ 3,436,748 \$	3,869,154 \$	4,398,611 \$	4,888,858 \$	4,352,784 \$	3,822,991 \$	4,235,232 \$	3,999,977 \$	3,475,154 \$	4,971,37
2	Education, State Department of	1,140,176	1,137,404	1,322,267	1,420,014	1,401,038	1,920,350	2,206,015	1,941,981	1,675,014	1,750,23
3	Supreme Court	843,707	902,085	932,629	1,190,337	1,497,465	1,632,526	1,387,941	1,016,558	947,572	1,184,50
4	Roads, Department of	928,760	905,347	981,265	972,496	989,961	1,090,600	925,130	813,794	783,279	868,21
5	Agriculture, Department of	822,203	758,013	949,677	919,725	850,073	946,533	819,452	836,395	649,846	719,99
6	Correctional Services, Department of	679,933	678,655	738,103	804,557	798,152	1,009,782	917,640	814,934	728,593	696,30
7	Legislative Council	617,736	403,265	580,520	569,611	691,338	629,933	761,444	611,580	636,757	643,70
8	Military, Department of	252,501	448,528	391,089	344,886	387,904	401,929	408,245	362,876	311,743	531,26
9	Brand Committee, Nebraska	385,646	344,427	362,777	413,311	440,379	477,675	561,374	516,749	493,277	520,43
10	Labor, Department of	535,062	486,973	526,770	641,362	621,713	538,978	451,232	453,170	414,652	481,99
11	Economic Development, Department of	434,881	428,248	414,502	487,559	564,552	558,322	565,557	454,313	383,422	448,57
12	Fire Marshal, State	400,417	349,847	414,626	510,946	509,266	587,917	588,818	579,818	489,721	422,39
13	Game and Parks Commission	369,564	444,541	470,164	515,807	482,372	453,369	456,776	405,345	360,708	421,98
14	Environmental Quality, Department of	497,601	397,399	447,146	465,149	484,255	509,313	514,472	417,783	404,924	404,85
15	State Patrol, Nebraska	292,487	318,871	366,102	269,114	327,779	311,642	290,910	339,359	289,358	362,11
16	Revenue, Department of(2)	467,605	448,541	472,573	526,578	475,700	567,644	502,155	413,976	369,075	353,28
17	Insurance, Department of	275,842	302,473	325,906	320,677	300,455	269,457	370,230	271,840	307,172	332,44
18	Natural Resources, Department of	323,843	331,840	366,693	354,286	333,309	376,935	358,470	273,996	264,975	330,82
19	Administrative Services, Department of	198,622	201,854	176,733	245,888	268,006	187,033	270,901	155,781	199,133	270,09
20	Attorney General	95,166	143,669	165,307	223,351	276,345	267,659	301,090	290,692	302,157	254,77
21	Banking and Finance, Department of	154,936	170,373	185,685	223,272	232,011	272,280	291,263	229,193	241,318	247,5
22	Motor Vehicles, Department of	276,960	237,029	252,406	288,446	313,492	354,620	314,346	311,630	255,475	245,04
23	Blind and Visually Impaired, Commission for	176,739	162,707	217,479	132,821	171,584	233,430	248,664	172,158	201,624	205,89
24	Corn Development, Utilization and Marketing Board, Nebraska	163,454	147,979	155,399	225,173	190,582	190,809	193,438	125,273	153,263	176,76
25	Educational Telecommunications Commission, Nebraska	165,404	168,924	154,636	155,157	141,987	187,686	180,161	155,675	174,295	167,87
26	Electrical Board, Nebraska	96,175	106,559	128,238	129,456	124,631	174,053	153,568	164,378	152,327	141,9
27	Public Service Commission	112,800	118,969	115,965	143,466	137,543	120,508	115,128	119,616	125,729	113,10
28	Library Commission, Nebraska	58,021	60,347	88,510	85,811	71,075	132,426	69,521	42,628	44,313	89,66
29	Aeronautics, Department of	95,524	90,374	89,991	82,414	98,487	102,467	105,527	97,712	83,609	85,50
30	Criminal Justice, Commission on Law Enforcement and	88,108	102,861	109,619	121,756	120,549	115,328	90,729	110,584	90,118	83,33
31	Wheat Development, Utilization and Marketing Board, Nebraska	40,667	43,660	41,154	72,538	59,298	53,733	63,298	62,863	70,065	73,54
32	Historical Society, Nebraska State	72,855	63,771	74,724	70,004	83,057	88,039	87,566	80,673	72,868	71,67
33	Racing Commission, State	80,548	87,654	77,876	56,725	70,564	69,871	64,522	65,931	58,048	65,34
34	Auditor of Public Accounts	35,746	25,261	36,353	49,821	51,321	61,917	60,470	41,647	41,814	56,65
35	Governor (3)	29,170	33,347	38,149	98,654	75,985	82,869	28,913	69,131	55,526	54,38
36	Public Advocacy, Commission on	19,100	27,452	26,607	33,871	23,479	25,721	31,775	35,736	35,366	53,41
37	Real Estate Commission, State	42,034	42,486	50,233	51,960	54,410	63,237	62,142	56,313	53,288	50,06
38	Motor Vehicle Industry Licensing Board, Nebraska	41,220	46,017	58,398	54,852	46,933	46,320	49,589	39,360	46,629	46,58
39	Workers' Compensation Court, Nebraska	57,776	64,826	69,736	58,524	44,041	60,233	50,909	40,700	33,557	45,63
40	Energy Agency (3)	-	-	-	-	-	-	28,836	33,170	38,164	41,77
41	Foster Care Review Board, State	48,328	68,438	38,066	44,797	62,361	54,384	50,037	53,240	40,652	41,3
42	Deaf/Hard of Hearing, Commission for the	14,880	16,119	21,984	20,064	26,469	34,173	19,751	16,401	21,489	35,66
43	Veterans' Affairs, Department of	12,137	18,156	17,933	23,449	27,631	21,450	35,598	21,612	15,009	30,38
44	Educational Lands and Funds, Board of	33,637	38,304	33,794	37,593	36,667	31,470	36,749	34,281	30,575	28,1
45	Ethanol Board, Nebraska	34,129	31,926	27,499	29,957	32,423	30,197	30,693	24,596	18,761	27,7
46	Retirement Systems, Public Employees'	30,873	32,189	35,268	33,062	27,534	33,466	28,674	20,478	16,346	25,2
47	Equal Opportunity Commission	50,296	79,359	38,301	41,804	48,560	50,124	34,716	22,682	19,246	24,6
48	Engineers and Architects, Board of Examiners for Professional	24,286	18,621	23,490	24,251	33,279	26,672	21,839	20,805	21,377	23,8
49	Investment Council, Nebraska	11,009	12,908	17,665	9,527	20,336	30,471	24,696	12,729	18,853	21,9
50	Dry Bean Commission	21,453	16,998	13,715	16,869	13,398	20,011	15,075	20,793	30,773	21,76
51	Postsecondary Education, Coordinating Commission for	11,209	8,590	25,380	28,397	41,243	36,515	32,441	15,890	15,969	21,4

SCHEDULE OF TOTAL TRAVEL EXPENDITURES BY AGENCY - ALL FUNDS

For the years ended June 30, 2003 through June 30, 2012

2012 Rank		0000	2024		~F	2000	2007	2000	2000	2042	0044	0040
		2003	2004	20		2006	2007	2008	2009	2010	2011	2012
52	Secretary of State	37,418	63,690		46,745	46,809	41,489	39,392	30,573	34,975	18,055	19,033
53	Grain Sorghum Development, Utilization and Marketing Board	17,977	13,756		16,003	11,894	12,623	11,081	17,761	16,726	13,350	18,309
54	Liquor Control Commission, Nebraska	15,693	11,282		13,990	15,900	18,743	14,505	24,462	17,031	12,827	18,104
55	State Treasurer	14,847	15,426		43,649	53,534	53,766	69,477	79,089	37,794	20,407	17,249
56	Public Accountancy, Nebraska State Board of	21,380	14,871		17,945	35,113	16,530	22,575	27,352	16,066	20,043	15,810
57	Tax Equalization and Review Commission	42,816	7,067		16,940	15,072	20,323	12,123	11,270	14,491	11,121	14,855
58	Mexican-Americans, Commission on	11,571	18,968		21,773	14,923	16,565	14,869	11,418	12,582	8,427	13,348
59	Arts Council, Nebraska	25,260	16,399		23,263	19,362	32,720	21,751	31,440	14,977	15,722	13,269
60	Oil and Gas Conservation Commission, Nebraska	7,064	6,895		12,449	12,337	10,421	14,116	15,440	10,400	17,807	12,887
61	Real Estate Appraiser Board	13,004	17,156		19,349	16,852	14,568	16,123	9,565	15,338	10,881	12,791
62	Lieutenant Governor	4,922	2,867		8,806	15,810	16,245	14,040	13,030	9,925	11,621	9,815
63	Power Review Board, Nebraska	14,167	8,081		12,719	8,255	12,313	12,598	11,680	12,943	12,981	9,479
64	Accountability and Disclosure Commission, Nebraska	11,433	10,080		8,037	6,968	8,828	8,021	7,759	4,186	4,531	7,547
65	Abstracters, Board of Examiners	3,023	4,067		1,912	2,994	7,519	7,045	4,687	7,347	8,261	7,100
66	Pardons, Board of	10,021	6,611		6,524	7,898	5,920	9,592	9,908	5,663	3,937	5,540
67	Barber Examiners, Board of	4,246	3,759		4,275	4,682	4,346	4,738	4,328	3,872	5,874	5,182
68	Indian Affairs, Commission on	19,284	13,258		13,790	8,690	18,932	11,351	8,813	5,779	1,011	4,351
69	Industrial Relations, Commission of	8,549	6,002		6,912	11,081	7,865	7,366	10,576	6,053	5,212	3,905
70	Geologists, Board of	867	2,798		1,202	2,596	2,062	2,433	2,909	1,712	1,496	3,635
71	Land Surveyors, State Board of Examiners for	5,936	4,567		5,346	3,465	7,126	3,845	3,145	3,419	2,169	2,993
72	Dairy Industry Development Board	821	2,812		2,455	2,457	2,674	1,495	916	1,526	1,794	400
	Landscape Architects, State Board of	-	-		577	459	12	1,257	1,024	1,248	14	-
	Status of Women, Nebraska Commission on the	6,234	366		225	9,054	7,721	3,396	176	-	-	-
	Rural Development Commission	8,811	9,176		16,690	7,840	-	-	-	-	-	-
	Railway Council, Nebraska	1,627	1,602		-		-		-	-	-	-
	Agriculture, State Board of	-			-	-		-	-			-
	Technical Community Colleges, Nebraska Coordinating Commission for	-	-		-	-	-	-	-	-	-	-
	Sub-Total:	\$ 15,404,945 \$	15,704,894	\$ 17	389,289 \$	18,863,048 \$	18,873,087 \$	19,688,257 \$	19,851,039 \$	17,542,848 \$	15,970,519 \$	18,602,900
	State Colleges	675,597	635,384		912,441	981,297	948,467	1,102,450	1,146,497	1,711,207	1,710,298	1,751,243
	University of Nebraska	18,953,199	21,770,789	24	133,013	26,805,552	27,557,054	28,948,485	29,730,957	28,951,388	30,958,632	33,840,971
	Total:	\$ 35,033,741 \$	38,111,067	\$ 42	434,743 \$	46,649,897 \$	47,378,608 \$	49,739,192 \$	50,728,493 \$	48,205,443 \$	48,639,449 \$	54,195,114
	% Change from Previous Year	13%	9%	11	%	10%	2%	5%	2%	-5%	1%	11%

⁽¹⁾ Includes the activity of Health and Human Service Agencies of Finance and Support, Health and Human Services, and Regulation and Licensure were combined to form the Department of Health and Human Services on July 1, 2007.

⁽²⁾ Includes the Department of Property Tax Assessment which was combined with the Department of Revenue on July 1, 2007.

⁽³⁾ Energy Agency was separated from the Governor on July 1, 2008.

SCHEDULE OF TOTAL CAPITAL EXPENDITURES BY AGENCY - ALL FUNDS

For the years ended June 30, 2003 through June 30, 2012

2012 Rank	AGENCY	2003	2004	2005	2006	2007	2008	2009	2010	2011	2012
1	Roads, Department of	\$ 5,750,388 \$	9,460,955 \$	6,666,893 \$	10,927,191 \$	11,913,336 \$	4,524,425 \$	1,444,471 \$	1,775,085 \$	3,080,670 \$	353,734,93
2	Administrative Services, Department of	11,475,329	11,015,436	13,648,306	13,150,460	11,838,500	16,986,006	18,293,994	26,425,125	21,756,101	25,069,18
3	State Patrol, Nebraska	5,033,953	4,483,139	3,737,545	6,146,455	5,216,061	4,513,656	4,409,811	5,799,206	6,698,463	7,781,62
4	Correctional Services, Department of	5,523,887	6,824,967	5,268,784	3,082,893	4,607,897	1,577,211	1,171,724	1,746,662	1,994,028	2,114,47
5	Game and Parks Commission	11,107,744	5,107,380	4,261,595	3,157,497	2,521,989	1,548,551	1,950,879	3,168,186	1,712,229	1,808,02
6	Educational Telecommunications Commission, Nebraska	6,431,734	2,268,125	1,134,994	902,256	803,252	950,637	2,912,299	1,846,258	858,466	1,491,65
7	Health and Human Services System - Health and Human Services(1)	5,750,388	9,460,955	6,666,893	10,927,191	11,913,336	4,524,425	1,444,471	1,775,085	3,080,670	1,330,40
8	Revenue, Department of (2)	351,851	181,269	313,068	374,181	236,145	136,707	169,448	169,782	1,291,667	968,79
9	Military, Department of	2,627,000	8,071,887	8,008,449	(377,365)	1,948,290	17,258,616	16,442,259	4,769,414	14,515,465	867,78
10	Environmental Quality, Department of	75,608	117,631	215,884	275,360	72,607	29,943	67,242	145,209	2,374,202	517,81
11	Legislative Council	361,363	133,669	251,083	339,364	311,639	160,230	375,877	108,251	123,804	350,03
12	Labor, Department of	364,020	522,820	2,212,218	853,681	523,731	1,196,099	228,988	1,646,475	573,009	318,61
13	Agriculture, Department of	345,752	407,919	335,094	340,174	244,340	337,343	289,025	417,817	251,308	313,72
14	Veterans' Affairs, Department of	5,716	2,122	3,549	040,174	244,040	-	616,275	2,754,807	1,122,641	308,11
15	Education, State Department of	579,243	246,457	387,390	276,108	328,774	166,531	154,206	160,685	150,970	181,69
16	Banking and Finance, Department of	67,563	21,891	44,837	58,803	70,390	34,034	71,608	1,675	2,000	149,93
17	Fire Marshal, State	33,303	296,400	499,111	119,378	122,484	49,528	213,479	103,061	209,656	144,59
18	Workers' Compensation Court, Nebraska	45,041	54,229	19,987	119,376	67,800	38,786	11,253	103,001	45,506	100,65
19	Secretary of State				2 020 662	24,682		42,714	9,165	45,500	86,29
20	Natural Resources, Department of	57,028 119,576	145,387 99,440	480,987 256,579	3,920,662 119,174	232,681	23,036 97,346	115,569	116,758	92,300	79,20
	•										
21	Public Service Commission	47,214	98,809	47,984	31,916	64,013	62,585	62,768	90,352	53,227	77,44
22	Historical Society, Nebraska State	67,475	43,597	75,248	40,519	113,447	87,806	943,955	3,412,380	894,012	67,82
23	Criminal Justice, Commission on Law Enforcement and	997,975	111,656	150,141	125,087	103,887	49,480	104,391	72,534	46,177	61,18
24	Attorney General	35,624	69,761	116,096	64,488	55,298	61,153	44,871	24,193	48,037	51,09
25	Library Commission, Nebraska	100,914	78,971	134,188	130,996	111,896	100,123	107,823	73,178	59,878	49,02
26	State Treasurer	523,365	82,716	83,522	182,803	243,645	52,892	163,511	185,460	26,019	39,96
27	Motor Vehicles, Department of	64,379	21,897	240,240	164,126	181,230	48,959	190,499	115,741	387,015	36,79
28	Educational Lands and Funds, Board of	332,884	541,934	283,741	49,864	1,632	101,326	135,752	65,757	63,098	33,93
29	Blind and Visually Impaired, Commission for	69,475	7,830	49,146	67,657	52,189	62,610	51,696	43,750	101,662	29,27
30	Oil and Gas Conservation Commission, Nebraska	39,198	9,159	37,208	27,698	2,129	6,820	48,091	18,000	-	28,68
31	Foster Care Review Board, State	3,005	3,922	8,369	7,229	15,224	-	943	41,562	1,708	18,02
32	Auditor of Public Accounts	11,690	39,545	34,409	21,993	20,674	4,045	23,800	-	11,004	13,93
33	Energy Agency (3)	-	-	-	-	-	-	13,336	24,424	84,067	13,18
34	Postsecondary Education, Coordinating Commission for	21,415	1,805	8,765	1,164	21,166	7,204	7,075	1,096	-	9,88
35	Supreme Court	313,426	126,801	63,977	158,050	289,774	288,489	233,182	234,505	54,946	6,83
36	Corn Development, Utilization and Marketing Board, Nebraska		4,024	2,553	1,841	-	-	6,665	2,098	-	6,80
37	Aeronautics, Department of	-	624,179	29,451	179,850	123,054	62,339	19,234	15,311	-	4,50
38	Liquor Control Commission, Nebraska	4,050	3,093	54,813	6,839	26,396	1,559	-	-	-	4,33
39	Real Estate Commission, State	3,592	6,413	7,071	-	4,851	5,715	12,371	4,707	3,381	4,30
40	Equal Opportunity Commission	14,420	400	21,206	3,848	10,734	9,020	28,198		26,323	2,28
41	Public Advocacy, Commission on	12,715	8,875	2,689	4,966	1,707	3,619	6,888	6,275	3,934	1,75
42	Engineers and Architects, Board of Examiners for Professional	11,817	9,444	5,495	10,203	5,869	4,541	7,647	1,841	7,638	1,60
43	Real Estate Appraiser Board	1,904	55	1,773	-	20	-	-	-	-	1,33
44	Public Accountancy, Nebraska State Board of	996	596	1,811		1,411	5,433	2,674	70	229	1,15
45	Governor (3)	23,148	38,345	6,672	4,252	6,882	53,148	2,935	-	-	89
46	Electrical Board, Nebraska	45,342	193	(1,252)	24,955	23,425	17,223	2,151	3,582	5,289	57
47	Abstracters, Board of Examiners	458	1,551	1,908	-	-	-	-	30	224	4:
48	Arts Council, Nebraska	18,111	658	54,424	8,964	10,094	-	5,650	1,459	6,932	27
49	Retirement Systems, Public Employees'	1,574,374	2,272,062	2,603,700	2,536,737	2,605,384	4,565,592	5,830,606	2,069,725	1,291,855	(1:
	Brand Committee, Nebraska	40,159	38,555	42,175	7,808	21,307	22,297	22,877	-	43,037	
	Investment Council, Nebraska	22,782	5,353	•	948	2,563		-		18,183	

SCHEDULE OF TOTAL CAPITAL EXPENDITURES BY AGENCY - ALL FUNDS

For the years ended June 30, 2003 through June 30, 2012

012 ank	AGENCY	2003	2004	2005	2006	2007	2008	2009	2010	2011	2012
Deaf/Hard of	Hearing, Commission for the	24,073	4,797	3,267	6,769	3,766	1,951	-	-	1,541	
	tion and Review Commission	21,014	3,025	2,334	539	3,831	1,996	7,682	5,239	-	
	ations, Commission of	2,848	-		3,645	-	1,824	1,491	2,624	_	
Racing Comm		4,695	1,866	2,549	-	_	2,879	2,300	2,086	_	
-	w Board, Nebraska	511			-				1,909		
Ethanol Board	d, Nebraska	1,109	912		-				1,574		
Mexican-Ame	ericans, Commission on	1,748	900	14,916	2,905	-	-	-	1,451	-	
Economic De	evelopment, Department of	17,988	335	85,641	21,888	88,871	3,004	26,523	-	-	
Indian Affairs	, Commission on	1,818	6,599	32	2,724	3,166	-	2,595	-	-	
Motor Vehicle	e Industry Licensing Board, Nebraska	5,025	2,634	1,452	-	-	-	1,996	-	-	
Insurance, De	epartment of	37,353	39,954	25,103	1,794	44,692	16,848	1,971	-	-	
Status of Wor	men, Nebraska Commission on the	-	-	-	-	-	5,258	-	-	-	
Grain Sorghu	ım Development, Utilization and Marketing Board	-	-	-	-	-	2,388	-	-	-	
Wheat Develo	opment, Utilization and Marketing Board, Nebraska	-	893	3,414		8,823	-	-	-	-	
Accountability	y and Disclosure Commission, Nebraska	-	2,289	-	587	8,069	-	-	-	-	
Pardons, Boa	ard of	-	9,594	-	3,962	4,816	-	-	-	-	
Barber Exam	iners, Board of	400	-	-	2,099	-	-	-	-	-	
Rural Develop	pment Commission	-	-	2,387	-	-	-	-	-	-	
Dry Bean Cor	mmission	-	1,457	-	-	-	-	-	-	-	
Lieutenant Go	overnor	-	50	-	-	-	-	-	-	-	
Agriculture, S	State Board of	444,160	-	-	-	-	-	-	-	-	
Geologists, B	Soard of	-	-	-	-	-	-	-	-	-	
Dairy Industry	y Development Board	-	-	-	-	-	-	-	-	-	
Land Surveyo	ors, State Board of Examiners for	-	-	-	-	-	-	-	-	-	
Landscape A	rchitects, State Board of	-	-	-	-	-	-	-	-	-	
Technical Co	mmunity Colleges, Nebraska Coordinating Commission for	-	-	-	-	-	-	-	-	-	
Railway Cour	ncil, Nebraska	-	-	-	-	•	-	-	-	-	
Sub-Total:		\$ 416,066,637	\$ 443,629,927	\$ 464,622,154 \$	458,945,192 \$	343,558,548 \$	400,328,356 \$	451,386,880 \$	417,725,190 \$	341,059,701 \$	398,284,77
State College	es	2,952,898	2,715,051	2,434,480	2,611,074	3,005,990	2,833,843	4,517,925	11,687,515	3,929,454	5,112,37
University of I	Nebraska	84,590,142	144,483,993	149,190,485	128,331,183	107,856,768	164,087,598	209,427,735	226,330,607	158,852,063	164,419,80
Total:		\$ 503,609,677	\$ 590,828,971	\$ 616,247,119 \$	589,887,449 \$	454,421,306 \$	5 567,249,797 \$	665,332,540 \$	655,743,312 \$	503,841,218 \$	567,816,94
% Change fro	om Previous Year	-7%	17%	4%	-4%	-23%	25%	17%	-1%	-23%	13%

⁽¹⁾ Includes the activity of Health and Human Service Agencies of Finance and Support, Health and Human Services, and Regulation and Licensure were combined to form the Department of Health and Human Services on July 1, 2

⁽²⁾ Includes the Department of Property Tax Assessment which was combined with the Department of Revenue on July 1, 2007.

⁽³⁾ Energy Agency was separated from the Governor on July 1, 2008.

SCHEDULE OF TOTAL GOVERNMENT AID EXPENDITURES BY AGENCY - ALL FUNDS

For the years ended June 30, 2003 through June 30, 2012

2012											
Rank	AGENCY	2003	2004	2005	2006	2007	2008	2009	2010	2011	2012
1	Health and Human Services System (2)	\$ 1,770,576,009	\$ 1,822,561,765	\$ 1,897,688,717	\$ 1,950,449,001	\$ 2,028,942,504	\$ 2,105,359,588	\$ 2,189,683,421	\$ 2,282,076,318	\$ 2,285,216,174	\$ 2,320,959,519
2	Education, State Department of	1,036,437,860	1,039,669,404	1,057,055,509	1,133,675,052	1,191,670,424	1,248,090,473	1,338,655,047	1,446,505,242	1,539,597,237	1,439,878,391
3	Revenue, Department of (2)	58,973,092	59,416,407	64,938,677	68,481,832	72,055,572	184,614,514	192,620,114	198,122,888	202,209,020	198,655,473
4	Roads, Department of	4,837,192	5,242,290	5,203,318	26,588,188	48,875,191	55,074,402	57,841,571	53,079,337	88,505,133	86,833,421
5	Technical Community Colleges, Nebraska Coordinating Commission	64,403,490	62,376,556	62,887,646	65,312,215	68,566,476	84,066,476	87,266,476	86,966,256	86,758,025	86,758,025
6	Public Service Commission	58,488,506	68,470,255	71,917,351	82,917,769	84,395,864	65,897,905	55,431,782	55,138,505	60,682,169	53,278,284
7	Environmental Quality, Department of	42,255,626	40,157,052	48,535,932	62,680,871	54,741,034	37,962,849	37,499,827	77,674,424	68,296,663	53,074,709
8	Military, Department of	8,065,067	19,157,702	29,190,783	27,115,075	84,764,471	79,895,241	52,196,033	31,996,208	38,627,402	49,631,951
9	Energy Agency (3)	-	-	-	-	-	-	9,892,236	19,929,285	40,972,320	42,804,564
10	Economic Development, Department of	30,519,801	29,075,846	25,912,424	27,308,669	26,445,765	29,052,869	34,257,529	33,795,719	50,815,018	38,971,371
11	Retirement Systems, Public Employees'	15,388,514	15,926,774	17,098,119	17,796,465	32,202,873	19,134,688	19,468,215	25,589,490	27,420,010	28,344,698
12	Game and Parks Commission	12,912,414	11,341,939	11,567,964	14,290,356	12,999,727	11,944,619	19,881,077	18,256,036	20,830,951	23,275,924
13	Aeronautics, Department of	17,383,047	15,399,661	16,620,508	17,997,847	18,068,613	16,683,202	12,644,028	19,671,675	23,244,879	22,552,620
14	Postsecondary Education, Coordinating Commission for	6,867,792	9,080,264	8,780,973	10,471,160	10,824,630	12,901,416	13,012,818	15,036,166	16,251,529	16,769,462
15	State Treasurer	35,565,986	30,021,350	30,704,632	29,829,666	31,902,195	33,858,648	34,973,413	36,487,857	31,539,688	13,248,053
16	Criminal Justice, Commission on Law Enforcement and	11,299,269	10,475,409	10,593,435	9,332,056	8,888,967	8,404,148	8,045,379	9,074,745	10,893,581	11,428,891
17	Labor, Department of	10,709,918	9,754,853	9,197,667	7,945,503	7,778,495	6,444,661	6,045,639	9,649,364	7,937,712	10,229,392
18	Natural Resources, Department of	8,159,585	7,540,315	10,719,352	8,186,122	17,820,759	10,434,541	13,077,063	10,873,127	9,557,680	8,372,500
19	Administrative Services, Department of	2,636,151	2,506,577	2,515,451	2,508,379	2,538,249	2,512,756	2,729,882	2,732,582	5,647,747	4,997,528
20	Agriculture, State Board of	_,,,,,,,,,,,,,,,,,,,,,,,,,,,,,,,,,,,,,,	_,	155,601	2,012,201	2,886,515	2,884,067	3,017,235	22,823,737	11,314,556	3,450,499
21	Library Commission, Nebraska	1,955,534	1,647,964	1,915,701	2,042,234	2,167,454	2,443,275	2,349,514	1,967,194	2,390,066	2,922,364
22	Public Advocacy, Commission on	1,417,402	1,772,588	1,709,902	1,851,917	2,145,264	2,395,172	2,444,951	2,663,037	2,543,566	2,453,919
23	Arts Council, Nebraska	1,136,742	2,020,687	1,453,674	1,781,655	2,045,770	1,727,849	1,511,371	1,976,651	2,783,135	1,753,455
24	Workers' Compensation Court, Nebraska	1,414,816	1,622,044	1,432,301	1,403,942	1,357,057	1,270,756	1,226,979	1,196,363	1,073,815	1,102,681
25	Supreme Court	253,531	254,741	270,467	270,000	345,000	532,500	680,000	833,250	793,997	989,253
26	Blind and Visually Impaired, Commission for	797,286	719,997	856,785	597,804	660,129	703,167	911,224	939,160	896,057	788,663
27	Veterans' Affairs, Department of	1,214,381	956,756	835,804	881,758	833,740	764,160	820,385	721,202	838,330	750,508
28	State Patrol, Nebraska	216,663	583,546		1,021,283	900,735	886,000	961,870	855,354	824,102	695,332
20 29				1,310,407							
30	Agriculture, Department of	449,022	187,691	297,000	202,889	3,835,598	2,099,823	2,642,160	969,073	386,003	425,004
	Educational Telecommunications Commission, Nebraska	372,837	220,108	230,579	217,872	217,767	210,672	210,672	210,672	210,672	210,672
31	Fire Marshal, State	29,985	30,165	31,080	30,015	28,410	27,870	27,990	27,585	125,413	151,076
32	Racing Commission, State	167,506	167,701	156,094	157,137	162,574	149,709	142,877	132,770	129,012	125,206
33	Motor Vehicles, Department of	2,481,109	2,994,508	3,237,047	3,097,533	3,922,070	4,208,009	5,073,213	259,879	218,655	106,697
34	Attorney General				-					47,000	100,000
35	Historical Society, Nebraska State	89,195	69,707	79,660	62,991	135,605	299,123	76,269	6,069	67,622	97,130
36	Secretary of State	-	-	6,361	82,185	16,954	135,589	20,578	34,699	57,518	46,663
37	Indian Affairs, Commission on	-	-	-	-	-	-	-	-	14,589	2,887
38	Correctional Services, Department of	5,101,210	3,519,587	3,501,405	3,501,405	3,910,000	3,910,000	3,910,000	3,812,250	3,640,210	-
-	Accountability and Disclosure Commission, Nebraska	-	39,516	-	120,477	144,953	-	67,930	-	-	-
-	Banking and Finance, Department of	-	-	-	-	-	-	18,894	-	-	-
-	Governor (3)	9,504,912	7,723,007	7,905,290	8,669,346	10,262,733	8,532,834	-	-	-	-
-	Status of Women, Nebraska Commission on the	-	-	-	800	-	-	-	-	-	-
-	Educational Lands and Funds, Board of		15,918	65,461						-	
-	Legislative Council									-	
	Lieutenant Governor	-	_	-	_	-	-	-	_	-	-
_	Auditor of Public Accounts	_	_	-	_	_	-	-	_	-	-
_	Pardons, Board of	_	_	-	_	_	-	-	_	-	-
_	Insurance, Department of	_	_	-	_	_	-	_	_	-	-
_	Electrical Board, Nebraska	_	_	-	_	_	-	_	_	-	-
	Liquor Control Commission, Nebraska	_		_			_			_	_
-	Brand Committee, Nebraska	•	-	-	•	-	-	-	-		-
-	Diana Committee, Nebraska	•	-	-	•	•	-	•	-		-

SCHEDULE OF TOTAL GOVERNMENT AID EXPENDITURES BY AGENCY - ALL FUNDS

For the years ended June 30, 2003 through June 30, 2012

2012											
Rank		2003	2004	2005	2006	2007	2008	2009	2010	2011	2012
-	Motor Vehicle Industry Licensing Board, Nebraska	2003	2004	2003	2000	2001	2000	2003	2010	2011	2012
-	Real Estate Commission, State		-	•	-	-	-	-	-	-	-
-	Barber Examiners, Board of		-	•	-	-	-	-	-	-	-
-	Real Estate Appraiser Board	-	-	-	-	-	-	-	-	-	•
	Wheat Development, Utilization and Marketing Board, Nebraska		-	•	-	-	-	-	-	-	-
	Oil and Gas Conservation Commission, Nebraska		-	•	-	-	-	-	-	-	-
-	Engineers and Architects, Board of Examiners for Professional	-	-	-	-	-	-	-	-	-	•
-	Geologists, Board of	-	-	-	-	-	-	-	-	-	-
-	Ethanol Board, Nebraska	-	-	-	-	-	-	-	-	-	•
-	Dairy Industry Development Board	-	-	-	-	-	-	-	-	-	•
-		-	-	-	-	-	-	-	-	-	•
-	Land Surveyors, State Board of Examiners for Public Accountancy, Nebraska State Board of	-	-	-	-	-	-	-	-	-	•
-	•	-	-	-	-	-	-	-	-	-	•
-	Abstracters, Board of Examiners Equal Opportunity Commission	-	-	-	-	-	-	-	-	-	-
-	Mexican-Americans, Commission on	-	-	-	-	-	-	-	-	-	•
-	Foster Care Review Board, State	-	-	-	-	-	-	-	-	-	•
-	Landscape Architects, State Board of	-	-	-	-	-	-	-	-	-	-
-	Power Review Board, Nebraska	-	-	-	-	-	-	-	-	-	•
-	Investment Council, Nebraska	-	-	-	-	-	-	-	-	-	-
-	Industrial Relations, Commission of	-	-	-	-	-	-	-	-	-	•
-	Deaf/Hard of Hearing, Commission for the	-	-	-	-	-	-	-	-	-	-
-	Dry Bean Commission Dry Bean Commission	-	-	-	-	-	-	-	-	-	-
-	Railway Council, Nebraska	-	-	-	-	-	-	-	-	-	•
-		-	-	-	-	-	-	-	-	-	-
-	Grain Sorghum Development, Utilization and Marketing Board	-	-	-	-	-	-	-	-	-	-
-	Tax Equalization and Review Commission	-	-	-	-	-	-	-	-	-	-
-	Rural Development Commission	-	-	(400)	-	-	-	-	-	-	-
-	Corn Development, Utilization and Marketing Board, Nebraska	-	-	(426)	-	-	-	-	-	-	-
	Sub-Total:	\$ 3,222,081,450	\$ 3,282,720,650	\$ 3,406,578,651	\$ 3,590,891,670	\$ 3,839,460,137	\$ 4,045,513,571	\$ 4,211,335,662	\$ 4,472,084,169	\$ 4,643,357,256	\$ 4,526,236,785
	State Colleges	20,702,904	20,763,070	25,673,171	21,888,514	23,025,858	25,202,780	29,167,299	43,514,154	47,220,409	47,680,400
	University of Nebraska	174,534,402	194,646,748	205,583,697	217,237,377	229,329,590	243,776,352	268,231,208	305,640,632	373,125,166	383,269,092
	Total:	\$ 3,417,318,756	\$ 3,498,130,468	\$ 3,637,835,519	\$ 3,830,017,561	\$ 4,091,815,585	\$ 4,314,492,703	\$ 4,508,734,169	\$ 4,821,238,955	\$ 5,063,702,831	\$ 4,957,186,277
	% Change from Previous Year	3%	2%	4%	5%	7%	5%	5%	7%	5%	-2%

⁽¹⁾ Includes the activity of Health and Human Service Agencies of Finance and Support, Health and Human Services, and Regulation and Licensure were combined to form the Department of Health and Human Services on July 1, 2007.

⁽²⁾ Includes the Department of Property Tax Assessment which was combined with the Department of Revenue on July 1, 2007.

⁽³⁾ Energy Agency was separated from the Governor on July 1, 2008.

SCHEDULE OF TAXES RECEIVED BY REVENUE SOURCE (NET OF REFUNDS)

For the years ended June 30, 2008 through June 30, 2012

SOURCE/FUND TYPE	2008	2009	2010	2011	2012
INCOME					
General Fund					
Individual	\$ 1,704,463,106	\$ 1,590,115,808	\$ 1,504,598,895	\$ 1,721,603,044	\$ 1,808,244,570
Corporate	232,851,654	198,483,786	154,332,137	154,944,966	234,266,238
Other	21,682,298 1,958,997,058	10,302,428 1,798,902,022	10,231,219 1,669,162,251	13,605,557 1,890,153,567	14,639,683 2,057,150,491
Cash Funds - Corporate	3,601,652	3,580,539	1,009,102,251	6,977,637	1,197,351
Cao and Co.polate	1,962,598,710	1,802,482,561	1,670,217,206	1,897,131,204	2,058,347,842
SALES AND USE					
General Fund	1,321,867,139	1,326,161,018	1,289,796,876	1,372,784,033	1,436,909,372
Cash Funds	3,636,668	3,662,458	3,601,835	3,866,995	4,051,029
Trust Funds	156,380,592	152,140,865	150,855,779	167,387,422	179,980,201
	1,481,884,399	1,481,964,341	1,444,254,490	1,544,038,450	1,620,940,602
PETROLEUM					
Cash Funds	14,063,608	13,536,244	13,229,252	13,291,785	13,069,034
Trust Funds	288,376,269	289,830,354	294,317,303	313,461,384	
	302,439,877	303,366,598	307,546,555	326,753,169	13,069,034
EXCISE					
General Fund	80,208,609	77,424,634	73,091,665	72,864,676	73,477,570
Cash Funds	71,933,478	67,946,644	70,768,344	73,185,430	73,481,269
Trust Funds					309,373,754
	152,142,087	145,371,278	143,860,009	146,050,106	456,332,593
BUSINESS AND FRANCHISE					
General Fund	37,487,788	28,389,141	37,720,630	30,834,236	37,692,811
Cash Funds	5,962,719	6,014,857	6,655,257	6,471,502	6,871,738
Trust Funds	12,373,644	12,644,049	11,974,680	11,991,165	12,892,722
	55,824,151	47,048,047	56,350,567	49,296,903	57,457,271
ESTATE					
General Fund	6,843,817	493,320	(17,814)	1,677,662	1,017,871
DDODEDTY (4)					
PROPERTY (1) General Fund	137,189	124,520	116,853	119,311	80.699
Cash Funds	10,962,141	10,501,095	11,702,327	9,036,031	8,670,743
Oddiri dilas	11,099,330	10,625,615	11,819,180	9,155,342	8,751,442
TOTAL TAXES	11,000,000	10,020,010	11,010,100	0,100,042	5,101,442
GENERAL FUND	3,405,541,600	3,231,494,655	3,069,870,461	3,368,433,485	3,606,328,814
CASH FUNDS	110,160,266	105,241,837	107,011,970	112,829,380	107,341,164
TRUST FUNDS	457,130,505	454,615,268	457,147,762	492,839,971	502,246,677
-	\$ 3,972,832,371	\$ 3,791,351,760	\$ 3,634,030,193	\$ 3,974,102,836	\$ 4,215,916,655
	, -,,,,,	+ -,,00 .,. 00	+ -,,000,.00	+ -,,,	+ 1,= 13,010,000

⁽¹⁾ Property tax represents airline and railcar line tax collected by the state for distribution to the counties.